Es sylman

ADMIRE LED Mirror

Data Sheet



General Description: The ADMIRE LED Mirror from Stylmark combines budget-friendly design with flattering soft white LED lighting to a full-length mirror perfect for fitting rooms. Available with or without wings, the simple styling will fit almost any decor. With the compact depth of the ADMIRE LED Mirror, fitting into your smaller rooms won't be a concern. Complement the fitting room experience and ease the buying decision with Stylmark's ADMIRE LED Mirror.

Applications: Clothing and attire retail fitting or dressing rooms

Standard Model	Description	Overall Dimensions
620105-01-	Admire LED Mirror – White	
OBWHT40111	(Hardwired)	
620105-02-	Admire LED Mirror – White	
OBWHT40111	(Hardwired, On/Off Switch)	
620105-03-	Admire LED Mirror – White	
OBWHT40111	(Plug-in Cord)	
620105-04-	Admire LED Mirror – White	28.38" x 60.75" x 2.00"
OBWHT40111	(Plug-in Cord, On/Off Switch)	(28" x 60" glass size)
620105-05-	Admire LED Mirror – White	
OBWHT40111	(Low Light, Hardwired, On/Off	
	Switch)	
620105-06-	Admire LED Mirror – White	
OBWHT40111	(Low Light, Plug-in Cord,	
	On/Off Switch)	
Accessory Items	Description	Overall Dimensions
620106-	Admire Wing - White	14.38" x 60.75" x .500"
OBWHT40111		(14" x 60" glass size)
520078-	Admire 45° Wing Bracket	11.50" x 9.00" x 3.00"
OBWHT40111		
520079-	Admire 60° Wing Bracket	13.87" x 6.50" x .3.00"
OBWHT40111		
520075	Cleat Mounting Accessory Kit	N/A

Customizable size, paint color, CCT, illumination & power connection options available. Contact your Stylmark representative for additional options.



ETL Listed

Tested to UL Standard 962

and CSA C22.2 No. 250.0-08

Standard Model Specifications: Frame:

Steel, powder-coated Finish: White (standard)

Mirror: 1/4 in. clear mirror with pencil ground edges

21/4 in. wide etched sidelights Category 1 safety backing

Mounting: Direct wall mount (fasteners rated to 75 lbs -obtain

locally)

Cleat mounting accessory kit (part #520075) is also

available

Lighting Specifications:

Source:

LED Average Rated Life: 50,000 hours (L70) Color Temperature: 3000K (soft white)

Color Rendering Index:

Illuminance1: Standard brightness models: 50 f.c. (typical) Low light brightness models: 20 f.c. (typical)

Power Requirements: Input Voltage: 100~240VAC, 50~60Hz **AC Current:**

1.2A@115VAC (typ.) Nominal Wattage (LED): 33W @ 12Vdc

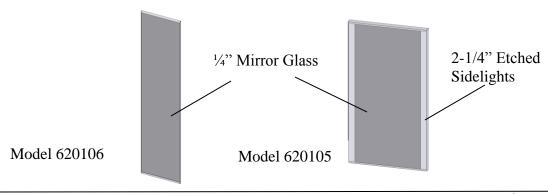
Connection: Hardwire to internal power supply (standard)

Options: cord/plug, power switch

Sheet# 971827 Revision G (3/18)

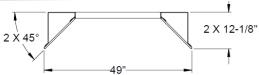
In order to continually improve our products, Stylmark reserves the right to make changes to specifications or materials without prior notice.

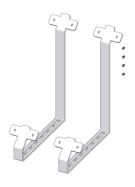
¹ Measurements taken at a distance of 18" from the midpoint of the mirror.



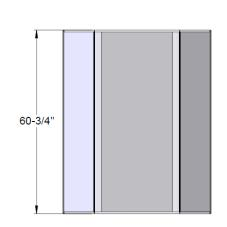
Admire LED Mirror with 45° Wings

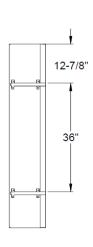
(620105 & 620106 Models Shown)





Part # 520078-OBWHT40111 - 45° Wing Bracket



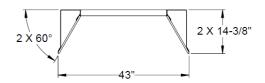


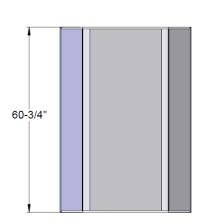
Admire LED Mirror with 60° Wings

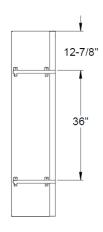
(620105 & 620106 Models Shown)



Part # 520079- OBWHT40111 - 60° Wing Bracket







Sheet# 971827 Revision G (3/18)