

# 2021 Net Price List

Prices effective November 1, 2021

To learn more about the products in this price book, you can view the entire Stylmark product catalog on our website - stylmark.com.

Stylmark, Inc. 6536 Main Street NE, PO Box 32008 Minneapolis, MN 55432

Phone: 800-328-2495 763-574-7474 Fax: 763-574-1415 stylmark.com info@stylmark.com

Contents	Page
Terms & Conditions	· · · <u>3</u>
Stylmark Warranty Statement	<u>9</u>
Price List Column Descriptions	<u>10</u>
Extrusions, Hardware and Accessories (listed numerically by part number	) . <u>11</u>
Rolling Doors	<u>70</u>
Admire LED Mirror	<u>71</u>
Free-Standing Barriers	<u>73</u>
Cafe Barrier System	<u>75</u>

Phone: 800-328-2495 763-574-7474 Fax: 763-574-1415 stylmark.com info@stylmark.com

To place an ORDER or obtain a QUOTE, please call 800-328-2495 or 763-574-7474
Fax 763-574-1415 • info@stylmark.com

### Placing an Order

You may place an order via the Stylmark eCommerce site (<a href="shop.stylmark.com">shop.stylmark.com</a>), email, or phone. When placing an order, please specify the part number along with the finish number. Refer to our catalog to verify the stock lengths and the buffed/brushed finished surfaces. All buffed or brushed finishes may be purchased as non-buffed or non-brushed as well. Order acknowledgements will be sent for review.

\*All order change requests are subject to additional charges.

#### Minimum Order Amount

Product	Amount
Stocked Finished Goods (inc. hardware, wheels, screws, etc.)	\$ 100.00
Stocked (Finished) Extrusions	\$ 100.00
Non-Stocked Extrusions (Std Colors, per color) <sup>1</sup>	\$ 500.00
Non-Stocked Extrusions (Special Colors, per color) <sup>2</sup>	\$ 500.00
Non-Stocked Extrusions (Custom Colors, per color) <sup>3</sup> (See page 6 for additional Custom Color Information)	\$1,000.00
Fabricated Items (from Finished Goods Stock)	\$ 500.00
Fabricated Items / Curving (Orders will be evaluated)	Must be Quoted

<sup>\*</sup> minimum item quantities may apply to all orders

Due to recent issues with material and labor shortages, factory capacity on specific colors, Lead Times on all new orders will be reviewed and quoted based on current conditions.

We apologize in advance for any inconvenience

<sup>&</sup>lt;sup>1</sup> Standard colors include: Natural, Black, Brown, Brass and Stainless Steel.

<sup>&</sup>lt;sup>2</sup> Special colors include: Bronze, White Gold, Pewter and Copper.

<sup>&</sup>lt;sup>3</sup> Custom colors include anything not listed above or special color matches.

To place an ORDER or obtain a QUOTE, please call 800-328-2495 or 763-574-7474

Fax 763-574-1415 • info@stylmark.com

**Prices** 

Prices are subject to change without notice. Orders are shipped at prevailing prices at the time of the order. Quotes are valid for 30 days from the date of quote, unless otherwise specified. Prices

do not include applicable sales taxes and delivery charges, which will be added to your order.

**Taxes** 

Taxes are based on delivery address. If the company or job is tax exempt, please include a copy of the Tax Exemption Certificate with the order.

Methods of Payment

With approved credit, we will ship your order on an open 30-day account. To open an account, simply request a credit application. The credit approval process may take 1-2 weeks. To expedite your first order, we recommend paying with cash-in-advance. Open accounts are subject to 1%-15 days/net 30 terms.

We accept Visa, Mastercard, Discover and American Express. Prepayment by check is also an acceptable method. Credit card or prepayment by check are not eligible for the prompt payment discount. Call our Customer Service Department for details.

Delivery

All orders are shipped F.O.B. Stylmark. Larger orders and 12' lengths are shipped freight via truck lines selected by Stylmark, unless otherwise specified by the customer.

Smaller orders and extrusions cut to 8' or less are shipped best way parcel, prepaid & add unless otherwise specified. Shipping and handling charges for parcel shipments are added to your invoice. Expedited shipping available upon request.

All freight and processing fees will be charged to the customer if collect freight terms are no longer active or in good standing with the client's chosen freight company.

Special delivery requirements?

Please let us know and we will do everything we can to meet your needs.

To place an ORDER or obtain a QUOTE, please call 800-328-2495 or 763-574-7474
Fax 763-574-1415 • info@stylmark.com

### International Shipping

Preferred payment options for international customers would be a wire transfer. A wire transfer fee will be charged.

Stylmark currently does not arrange international transportation. Customers are responsible to coordinate transportation internationally to their locations. (Exception for parcel shipments to Canada).

### Prepay and Add Freight

Eliminate the hassles associated with collect freight deliveries and let us find the most economical rate to meet your requested delivery. We will share the benefits of our established relationships with multiple carriers and pass those savings on to you. To take advantage of this new option, simply talk to your customer service representative when you are ready to place your order. Once your order is completed and in shipping, our staff will compare rates and service levels and select the one that best fits your needs. This option is available to customers with established terms or those that remit via credit card.

NOTE: A second debit for shipping charges will be charged against the credit card when the order ships.

NOTE: Additional freight and accessorial charges prepaid by Stylmark will be invoiced separately.

### **Customer Pick-Up Policy**

Once complete and packaged for shipment, customer pickup orders will be transacted and you will be invoiced accordingly. As always, our shipping team will notify you that your order is ready and provide you with the weights & dimensions of your order.

\* All orders are to be picked up as soon as possible (within 3 days) after you have been notified. If orders are not picked up within this timeframe, Stylmark reserves the right to apply additional holding charges, including shipping the order via best method at your expense.

### **Limited Warranty**

Stylmark products are warranted to be free from defects in workmanship and materials under normal use and service when properly installed. This warranty is limited to actual invoiced charges; we are not liable for any other damages or charges. Refer to Stylmark's complete warranty statement on page 9 for further details.

To place an ORDER or obtain a QUOTE, please call 800-328-2495 or 763-574-7474
Fax 763-574-1415 • info@stylmark.com

### **Anodizing Range Samples**

Stylmark strives to provide consistent and uniform anodized finishes; however, variation in gloss, light & dark, and tristimulus system values (RGB) should be expected. Additionally, because anodized coatings are translucent, appearance will vary with viewing angle and base level finish of material. Therefore, for critical installations, minimum/maximum samples which represent the acceptable range of variation in the finish should be requested & approved prior to processing any orders. Without approved range samples, Stylmark will produce orders using standard range tolerances around the target anodized finish.

#### Anodized Aluminum Racking Marks

All anodized aluminum extrusion and parts must have electrical contact to the part to be anodized. Various contact types are used depending upon the size and geometry of the part being anodized. The electrical contact will leave racking marks on the finished parts. Racking marks include bolt marks, clip marks or thread marks. Most extrusions will include bolt marks, and for this reason, Stylmark's typical extrusion length is 2" over its nominal length, e.g., a 12 ft extrusion measures to 146". This way the user of the finished extrusion can trim the extrusion to size and have 12 ft of useable, finished material. Other anodized aluminum parts, such as anodized sheet aluminum may also have bolt or clip marks. Please verify allowable locations or contact Stylmark for options. Cut to length extrusions and machined parts may be racked using clips. Although clips leave smaller rack marks, they are generally placed in the least conspicuous locations possible as to minimize the appearance of the mark. It is important to communicate the critical surfaces & finish expectation to Stylmark so we can work with you to identify acceptable rack mark locations. Heavier materials, such as machined items or parts made from aluminum plate may require the electrical contact to be made in a tapped hole in the part. In this case, the rack mark will be in and around the threads of the tapped hole, where the bolt threads engage the part. If racking marks are a concern for the anodized materials on your project, you are encouraged to contact Stylmark, prior to placing your order, to discuss racking options.

### **Custom Color Charges**

Stylmark has an extensive library of colors. Custom colors will be subject to an additional charge. If you have a color to match or would like a custom color, please call for details.

\* Minimum order quantities and longer lead times will apply.

To place an ORDER or obtain a QUOTE, please call 800-328-2495 or 763-574-7474
Fax 763-574-1415 • info@stylmark.com

### **Order Quantity Tolerances**

Orders for non-stocked, made-to-order items are subject to a quantity range tolerance of +/10% and these items may also be subject to a minimum quantity per item. This includes all FTOE's (Finish-to-Order Extrusions) and all other products not held in Finished Goods inventory by Stylmark.

For example, for an order of 40 pieces of a made-to-order item, we may deliver 36-44 pieces, bill the actual quantity shipped at the quoted unit price and close the order.

### **Special Order Extrusion Quantity Tolerances**

All special-order extrusions are subject to quantity range tolerances as described below.

Extrusions Push	Piece Part Yield
300-400 pounds	+/- 35%
400-700 pounds	+/- 30%
700-1,000 pounds	+/- 25%
1,000-2,000 pounds	+/- 15%
2,000-5,000 pounds	+/- 10%
5,000-10,000 pounds	+/- 7%
10,000-30,000 pounds	+/- 5%

For example, an order for 200 pieces of a special-order extrusion may require a 300 lb extrusion push based upon profile weight. This push may yield 200 pieces +/- 35% of the extrusion. Stylmark will ship the entire yield (for this example 140-270 pieces) of the push and you will be invoiced for the quantity shipped at the quoted unit price.

### **Extrusion Dies and Tooling**

Unless otherwise designated in writing, all extrusion dies and tooling remains the property of Stylmark. We hold tooling for a minimum of two years. If no order is received in any two-year period, we reserve the right to dispose of the tooling.

<sup>\*</sup> Exact quantity orders will be subject to additional charges.

To place an ORDER or obtain a QUOTE, please call 800-328-2495 or 763-574-7474
Fax 763-574-1415 • info@stylmark.com

### **Design/Engineering Charges**

For customer requesting design or engineering work, a charge of \$150 per hour will apply.

#### **Patents**

On orders for customer-specified products, the customer agrees to protect and indemnify Stylmark against any infringement claims.

### Shortages and Damaged Shipments

Claims for shortages and damages must be submitted in writing within 5 days of order shipment. Receiver must note damage on BOL at time of delivery. Provide signed BOL, photos of damaged material and packaging to process a claim for replacement. Stylmark will file a freight claim for damage and shortages on prepaid shipments if notified within 5 days of receipt. Keep damaged goods and packaging for inspection until advised by the carrier to dispose of them.

### **Return Policy**

Stylmark's goal is 100% customer satisfaction. Returned materials should be wrapped for protection and tightly bundled to prevent movement in shipping. We cannot accept returns of materials that have been damaged during return shipment due to improper packaging. All returns are subject to Stylmark approval and require a RMA.

- \* Contact your Stylmark account representative and request a Return Material Authorization (RMA) number. Please do not return materials to us without first obtaining an RMA number. Provide an order or invoice number and reason for return request.
- \* Return the materials to us (shipped pre-paid) within 21 days of authorization, clearly marking each package with the RMA number. Include the RMA number on the packing slip. Returns shipped freight collect will be back charged for freight.
- \* Under normal conditions, returns are only allowed on standard stock items in standard finishes and will be subject to a restocking charge (typically 25% or \$50, whichever is greater).
- \* All material returned will be credited using quantity discount price unless referenced on invoice.
- \* Upon inspection and approval, a credit will be issued to your account.

# Stylmark Warranty Statement

Stylmark, Inc. warrants this product to be free from defects due to workmanship or materials, under normal use and service, for the following warranty period from date of shipment.

#### **Lighting Products:**

- Showcase & Flexis Shelf Lights with 24V LED: twenty-four (24) months
- LED Mirror Products: twenty-four (24) months
- Optima LED Light Boxes: twenty-four (24) months

All other products: thirty (30) days

Any product that is proven to be defective in workmanship or material is returned to Stylmark, Inc. within the applicable warranty period, in accordance with the procedure described below, Stylmark, Inc. will, at its option, either repair, replace or credit the customer for the purchase price of the product, in accordance with the procedure described below. This warranty extends only to persons or organizations that originally purchase the product from Stylmark, Inc.

The expressed warranty above constitutes the entire warranty of Stylmark, Inc. with respect to the products in this catalog and is in lieu of all other warranties, express or implied, including any warranty of merchantability or warranty of fitness for a particular purpose. In no event shall Stylmark, Inc. be responsible for any other costs or damages, including, but not limited to, lost revenue or profits, incidental, special or consequential damages of any nature whatsoever. Stylmark, Inc. products are designed to operate as a system. The use of other manufacturers' equipment in conjunction with Stylmark, Inc. products may be hazardous and therefore automatically voids all warranties. This warranty shall not apply to products that have been altered, improperly used or installed, subject to abnormal use or stress, or repaired by anyone other than Stylmark, Inc. authorized representative. Stylmark, Inc. will not pay labor charges or assume any responsibility for labor expended or material used to replace or repair any equipment without prior written authorization.

The following will apply to the return of any product to Stylmark, Inc. under this warranty:

- i. identified with Stylmark, Inc. Return Material Authorization Number;
- ii. listed individually with Sales Order Number or copy of invoice;
- iii. packed separately from other returns and protected from shipping damage;
- iv. returned to Stylmark, Inc. within the applicable warranty period;
- v. are received, transportation pre-paid (returns shipped collect will be back-charged for freight), within 21 days of authorization at (see address below):
- vi. and are found by Stylmark, Inc. inspection to be defective in workmanship or materials under normal use and service; will be handled in accordance with one of the two following procedures, as determined by Stylmark, Inc.:

Credit Procedure. Stylmark, Inc. will issue credit at the actual invoice amount if a copy of that invoice is attached to the packing list. Without an invoice, Stylmark, Inc. will credit using discount pricing.

Repair or Replacement Procedure. Stylmark, Inc. will, at its option, either repair or replace the product free of charge and return it or its replacement lowest cost transportation pre-paid. The replacement will be a functionally equivalent new product. Premium transportation will be used at customer's request and expense.

The warranty will not be honored if:

- i. product is damaged or missing parts or accessory items.
- ii. product exhibits evidence of field misapplications

Final disposition of any warranty claim will be determined solely by Stylmark, Inc. If inspection by Stylmark, Inc. does not disclose any defect covered by the warranty, the product will be returned or scrapped as instructed by the customer and Stylmark, Inc.'s regular service charges will apply. Products returned to the customer may be sent shipping charges collect.

If you have any questions relative to product returns to Stylmark, Inc., contact your Customer Service Representative: Stylmark, Inc.

Customer Care Department 6536 Main Street NE, PO Box 32008 Minneapolis, MN 55432 (800) 328-2495

## **Price List Column Descriptions**

		Cat.				Discount	: Quantity	y Pricing	7
Part Number	Description	Page Ref.	View	Finish	1-5	6-10	11-24	25-99	100+
				5 Non-Buffed Non-Brushed					
(1)	(2)	(3)	(4)	Buffed or 6 Brushed					

- 1 Part Number = Stylmark's part number for the item.
- 2 Description = Brief description of the item.

122 Buffed Satin Bronze

- 3 Catalog Page Reference = This is where you will find the item in the Stylmark Catalog. The following abbreviations are used to indicate a section of the catalog: SP=Shelving Products, S=Showcases, FP=Framing and Partition Systems, AT=Architectural Trim and Moldings, BD=Backlit Displays and Transparency Frames, FR=Fitting Rooms, HA=Hardware and Accessories
- View = Side profile of the extrusion's shape. Check-marks indicate mechanically finished surfaces for buffed/brushed finishes. Views are representative only they are not to scale or in proportion to each other.
- 5 Non-Buffed, Non-Brushed Finish = This includes Stylmark's Satin Natural Finish, number 020, and other non-buffed, non-brushed colored finishes. Minor material blemishes may appear in this finish, as it is not buffed or brushed.
- 6 Buffed or Brushed Finish = This includes the following Stylmark finishes (\* see table below).
- 7) **Discount Quantity Pricing Price** = This is the price of the item when ordered in quantities. All extrusions are priced per 12 foot stock length, unless indicated otherwise.

* Ref	item 6				
110	Buffed Brite Natural	123	Buffed Satin Black	216	Brushed Brite Brown
111	Buffed Brite Brass	124	Buffed Satin White Gold	217	Brushed Brite Pewter
112	Buffed Brite Bronze	126	Buffed Satin Brown	218	Brushed Brite Stainless Steel
113	Buffed Brite Black	127	Buffed Satin Pewter	220	Brushed Satin Natural
114	Buffed Brite White Gold	128	Buffed Satin Stainless Steel	228	Brushed Satin Stainless Steel
116	Buffed Brite Brown	210	Brushed Brite Natural	11BR	S80010 Buffed Brite
117	Buffed Brite Pewter	211	Brushed Brite Brass		Medium Light Brass
118	Buffed Brite Stainless Steel	212	Brushed Brite Bronze	11PW	VT80024 Buffed Brite
120	Buffed Satin Natural	213	Brushed Brite Black		Medium Light Pewter
121	Buffed Satin Brass	214	Brushed Brite White Gold		

Many of the above listed finishes are sampled on our color/finish card; other sample color chips are available upon request.

Finishes other than those listed here are available. For painted, powder coated, or other custom colors and finishes, please call our Customer Service Department.

		Cat.				Discount	Quantity	/ Pricing	
Part Number	Description	Page Ref.	View	Finish	1-5	6-10	11-24	25-99	100+
440007	Davida Channal 0/4/" 42 ft	DD42	7	Non-Buffed Non-Brushed	17.39	16.69	16.35	16.00	15.30
110007	Double Channel 9/16", 12 ft. RD13	KD13		Buffed or Brushed	21.92	21.04	20.60	20.17	19.29
110008	Double Channel 13/16", 12 ft.	RD13	>	Non-Buffed Non-Brushed	22.57	21.67	21.22	20.76	19.86
110008	boubte Chamlet 13710 , 121t.	KDTS		Buffed or Brushed	28.37	27.24	26.67	26.10	24.97
110009	Drop-In Track, 12 ft.	RD13		Non-Buffed Non-Brushed	10.81	10.38	10.16	9.95	9.51
110012		RD13	7	Non-Buffed Non-Brushed	16.72	16.05	15.72	15.38	14.71
110012	310e, 12 ft.	SC9		Buffed or Brushed	23.66	22.71	22.24	21.77	20.82
110014	Glide Shoe, 12 ft.	RD13	7	Non-Buffed Non-Brushed	13.97	13.41	13.13	12.85	12.29
110014	(works with 110021 Glide Track)	KDTS		Buffed or Brushed	18.40	17.66	17.30	16.93	16.19
	Doop Too 2/4" 12 ft	HA27		Non-Buffed Non-Brushed	16.51	15.85	15.52	15.19	14.53
110018	Deep Tee 3/4", 12 ft.			Buffed or Brushed	23.05	22.13	21.67	21.21	20.28
110019	Double Track, 12 ft.	RD13	_R_R_	Non-Buffed Non-Brushed	16.04	15.40	15.08	14.76	14.12
110021	Glide Track, 12 ft. (works with 110014 Glide Shoe)	RD13	الـالـ	Non-Buffed Non-Brushed	13.91	13.35	13.08	12.80	12.24
		HA7	n n	Non-Buffed Non-Brushed	13.33	12.80	12.53	12.26	11.73
110022	Single Channel 9/16", 12 ft.	RD13		Buffed or Brushed	17.73	17.02	16.67	16.31	15.60
440022	42/4/US: who Showed 42 G	HA10		Non-Buffed Non-Brushed	15.06	14.46	14.16	13.86	13.25
110023	13/16" Single Channel, 12 ft.	RD13		Buffed or Brushed	21.95	21.07	20.63	20.19	19.32
140034	Edge Molding 12 ft	RD13	. Ո Ո	Non-Buffed Non-Brushed	11.39	10.93	10.71	10.48	10.02
110024	Edge Molding, 12 ft.	HA10 SC5		Buffed or Brushed	14.79	14.20	13.90	13.61	13.02
140037	Edge Molding 12 ft	HA10 RD13	\ \ \ \ \ \ \ \ \ \ \ \ \ \ \ \ \ \ \	Non-Buffed Non-Brushed	15.72	15.09	14.78	14.46	13.83
110026	Edge Molding, 12 ft.	SC5 S8	\ \ \ \	Buffed or Brushed	20.65	19.82	19.41	19.00	18.17

		Cat.				Discount	Quantity	/ Pricing		
Part Number	Description	Page Ref.	View	Finish	1-5	6-10	11-24	25-99	100+	
440027	Dans Bull 42 ft	HA10		Non-Buffed Non-Brushed	18.42	17.68	17.31	16.95	16.21	
110027	Door Pull, 12 ft.	RD13	2	Buffed or Brushed	24.40	23.42	22.94	22.45	21.47	
110039	Flush Door Dull 42 ft	HA23	1	Non-Buffed Non-Brushed	24.83	23.84	23.34	22.84	21.85	
110028		RD13 SC5		Buffed or Brushed	35.19	33.78	33.08	32.37	30.97	
110020	Door Bull 42 ft	HA23	_ √ _ \( \)	Non-Buffed Non-Brushed	30.61	29.39	28.77	28.16	26.94	
110029	Door Pull, 12 ft.	RD13	^	Buffed or Brushed	40.67	39.04	38.23	37.42	35.79	
110020	1/2" April 2.12 ft	HA3		Non-Buffed Non-Brushed	10.65	10.22	10.01	9.80	9.37	
110030	1/2" Angle, 12 ft.	SC15	^	Buffed or Brushed	14.97	14.37	14.07	13.77	13.17	
110034	2/4" April 12.5t	шлэ		Non-Buffed Non-Brushed	13.90	13.34	13.07	12.79	12.23	
110034	110034 3/4" Angle, 12 ft.	HA3	<i> </i>	Buffed or Brushed	19.05	18.29	17.91	17.53	16.76	
110035	Slide Track, 12 ft.	PD13	RD13		Non-Buffed Non-Brushed	12.60	12.10	11.84	11.59	11.09
110035	(use with 119006)	נוטא		Buffed or Brushed	15.67	15.04	14.73	14.42	13.79	
110036	Slide Double Channel, 12 ft.	RD13		Non-Buffed Non-Brushed	18.58	17.84	17.47	17.09	16.35	
110030	Stide boubte Chamlet, 12 It.	KDTS		Buffed or Brushed	20.78	19.95	19.53	19.12	18.29	
110050	1" x 1/2" Bar, 12 ft.	HA16	<b>√</b>	Non-Buffed Non-Brushed	60.99	58.55	57.33	56.11	53.67	
110030	1 X 1/2 Dai, 12 It.	TIATO	7	Buffed or Brushed	66.64	63.97	62.64	61.31	58.64	
110051	2" v 1/2" Par 12 ft	ШЛ14	<b>√</b>	Non-Buffed Non-Brushed	106.01	101.77	99.65	97.53	93.29	
110031	2" x 1/2" Bar, 12 ft.	HA16	7 <	Buffed or Brushed	117.18	112.49	110.15	107.81	103.12	
110061	Jamb, 12 ft.	HA32		Non-Buffed Non-Brushed	18.83	18.08	17.70	17.32	16.57	
110001	Jamib, 12 1C.	RD13		Buffed or Brushed	24.14	23.17	22.69	22.21	21.24	
110063	Double Channel Track, 12 ft.	RD13	7[2]	Non-Buffed Non-Brushed	18.47	17.73	17.36	16.99	16.25	
110003	Double Chamilet Hath, 12 It.	נוטא	· [	Buffed or Brushed	24.68	23.69	23.20	22.71	21.72	

		Cat.				Discount	Quantity	/ Pricing					
Part Number	Description	Page Ref.	View	Finish	1-5	6-10	11-24	25-99	100+				
440045	A. (1) 1 (1) (1) (2) (1)	RD13	√	Non-Buffed Non-Brushed	9.79	9.40	9.20	9.01	8.62				
110065	Anti-Jump Strip, 12 ft.	HA27		Buffed or Brushed	11.68	11.21	10.98	10.75	10.28				
4400//	40° Chan 42 G	DD4.4	H.	Non-Buffed Non-Brushed	37.36	35.95	35.24	34.54	21.89				
110066	19° Shoe, 12 ft.	RD14		Buffed or Brushed	39.05	37.58	36.84	36.10	23.45				
44007	Dans Chap 42 ()	RD14		Non-Buffed Non-Brushed	22.87	21.96	21.50	21.04	20.13				
110067	Deep Shoe, 12 ft.	KD14		Buffed or Brushed	27.76	26.65	26.09	25.54	24.43				
440070	Dans Dull 42 ft	HA23	\\\\\\\\\\\\\\\\\\\\\\\\\\\\\\\\\\\\\\	Non-Buffed Non-Brushed	24.19	23.22	22.74	22.25	21.29				
110069	Door Pull, 12 ft.	RD14 SC5		Buffed or Brushed	30.83	29.60	28.98	28.36	27.13				
440074	Chausana Chausal 42 ft	SC29		Non-Buffed Non-Brushed	55.27	53.06	51.95	50.85	48.64				
110071	110071 Showcase Channel, 12 ft.	RD14		Buffed or Brushed	62.82	60.31	59.05	57.79	55.28				
44007/	JE° Dana Chan 42 th	DD4.4		Non-Buffed Non-Brushed	42.01	40.43	39.64	38.85	24.32				
110076	35° Deep Shoe, 12 ft.	RD14	ND 14	אועא		דוטא		Buffed or Brushed	43.92	42.26	41.13	40.60	26.08
110079	Channel Track, 12 ft	LT. 1.42.6	- [P_P]	Non-Buffed Non-Brushed	23.76	22.81	22.33	21.86	20.91				
110078	Channel Track, 12 ft.	RD14		Buffed or Brushed	29.36	28.19	27.60	27.01	25.84				
110079	Wood Door Track, 12 ft.	RD14		Non-Buffed Non-Brushed	17.39	16.69	16.35	16.00	15.30				
440000	To U.Shood 42.6	RD14		Non-Buffed Non-Brushed	18.52	17.78	17.41	17.04	16.30				
110080	Top U-Channel, 12 ft.	SC5 HA10		Buffed or Brushed	23.64	22.69	22.22	21.75	20.80				
140007	4/2" O.D. Tube - 2//4" About 42.5	U 4 2 0	V	Non-Buffed Non-Brushed	14.48	13.90	13.61	13.32	12.74				
110087	1/2" O.D. Tube, 3/64" thick, 12 ft. HA29	ΠΑΖΫ	HA29	Buffed or Brushed	16.40	15.74	15.42	15.09	14.43				
110000	40000   51,, 42, 6	Пүэ		Non-Buffed Non-Brushed	16.64	15.97	15.64	15.31	14.64				
110090	Showcase Angle, 12 ft.	HA3	, ,	Buffed or Brushed	21.44	20.58	20.15	19.72	18.87				

		Cat.				Discount	Quantity	/ Pricing		
Part Number	Description	Page Ref.	View	Finish	1-5	6-10	11-24	25-99	100+	
110093	13/16" Tee Molding, 12 ft.	HA27	\ 	Non-Buffed Non-Brushed	13.71	13.16	12.89	12.61	12.06	
110073	137 To lee Molaling, 12 ft.	TIAZ7	<u> </u>	Buffed or Brushed	17.66	16.95	16.60	16.25	15.54	
110099	3/4" x 1/16" Reflector Strip, 12 ft.	HA16	7	Non-Buffed Non-Brushed	9.64	9.25	9.06	8.87	8.48	
110077	374 X 1710 Reflector 3thp, 121t.	SC29		Buffed or Brushed	14.03	13.47	13.19	12.91	12.35	
110102	10102 Top Rear Showcase Channel, 12 ft. RD2	PD20	\ \ \	Non-Buffed Non-Brushed	62.61	60.11	58.85	57.60	55.10	
110102	Top real showcase channet, 12 ft.	KD29		Buffed or Brushed	67.83	65.12	63.76	62.40	59.69	
110104	3/4" - 4° Slant Top	HA23	V	Non-Buffed Non-Brushed	38.50	36.96	36.19	35.42	33.88	
110104	Drawer Pull, 12 ft. (410101 - 3-3/4" Pull)	TIAZS		Buffed or Brushed	44.70	42.91	42.02	41.12	39.34	
110105	13/16" Slant Top Drawer Pull,	HA23	> 🗇	Non-Buffed Non-Brushed	38.99	37.43	36.65	35.87	34.31	
110103	110105   13710 Staff Top Drawer Full,   12 ft. (410103 - 3-3/4" Pull)	ПАСЭ		Buffed or Brushed	45.50	43.68	42.77	41.86	40.04	
110106	Mullion 12 ft		RD14 HA32		Non-Buffed Non-Brushed	63.53	60.99	59.72	58.45	55.91
110100	matton, 12 fc.	SC15	<u> </u>	Buffed or Brushed	69.59	66.81	65.41	64.02	61.24	
110107	Front Frame, 12 ft.	SC15		Non-Buffed Non-Brushed	23.74	22.79	22.32	21.84	20.89	
110107	Troncriaine, 12 fc.	HA32		Buffed or Brushed	28.56	27.42	26.85	26.28	25.13	
110108	3/4" Flat Guard Drawer Pull, 12 ft.	HA23	>	Non-Buffed Non-Brushed	33.42	32.08	31.41	30.75	29.41	
110100	(410114 - 3-3/4" Pull)	11723		Buffed or Brushed	39.88	38.28	37.49	36.69	35.09	
110111	Drawer Pull with Label Holder, 12 ft.	HA23	>	Non-Buffed Non-Brushed	47.34	45.45	44.50	43.55	41.66	
110111	(410123 - 3-3/4" Pull)	TIALS		Buffed or Brushed	51.40	49.34	48.32	47.29	45.23	
110113	1" Square Tube, 1/16" thick,	HA30	7	Non-Buffed Non-Brushed	33.51	32.17	31.50	30.83	29.49	
110113	12 ft.	11/430	^	Buffed or Brushed	56.36	54.11	52.98	51.85	49.60	
110114	1" Square Tube with Leg,	HA30	√ .	Non-Buffed Non-Brushed	41.45	39.79	38.96	38.13	36.48	
110117	12 ft.	11/430	<u> </u>	Buffed or Brushed	49.99	47.99	46.99	45.99	43.99	

		Cat.				Discount	Quantity	/ Pricing	
Part Number	Description	Page Ref.	View	Finish	1-5	6-10	11-24	25-99	100+
440440	Counting Channel 42 ft	SC15		Non-Buffed Non-Brushed	16.75	16.08	15.75	15.41	14.74
110119	Security Channel, 12 ft.	HA35		Buffed or Brushed	20.68	19.85	19.44	19.03	18.20
110122	Top and Side Class Support 12 ft	SC15		Non-Buffed Non-Brushed	31.48	30.22	29.59	28.96	27.70
110122	Top and Side Glass Support, 12 ft.	HA35		Buffed or Brushed	34.43	33.05	32.36	31.68	30.30
110124	Raca Channel 12 ft	HA35		Non-Buffed Non-Brushed	19.44	18.66	18.27	17.88	17.11
110124	Base Channel, 12 ft.	ПАЗЭ	حــمـسا حـ	Buffed or Brushed	24.48	23.50	23.01	22.52	21.54
110125	Claring Channel 12 ft	HA35	> \	Non-Buffed Non-Brushed	15.85	15.22	14.90	14.58	13.95
110123	Glazing Channel, 12 ft.	ПАЗЗ		Buffed or Brushed	22.32	21.43	20.98	20.53	19.64
110127	Top Front Frame 12 ft	HA32 SC15		Non-Buffed Non-Brushed	16.44	15.78	15.45	15.12	14.47
110127	Top Front Frame, 12 ft.			Buffed or Brushed	21.78	20.91	20.47	20.04	19.17
110128	Too France Door 42 6	SC5		Non-Buffed Non-Brushed	26.93	25.85	25.31	24.78	23.70
110128	Top Frame Rear, 12 ft.	303		Buffed or Brushed	31.97	30.69	30.05	29.41	28.13
110129	Pottom Frame, 12 ft		>	Non-Buffed Non-Brushed	21.38	20.52	20.10	19.67	18.81
110129	Bottom Frame, 12 ft.	SC4		Buffed or Brushed	23.21	22.28	21.82	21.35	20.42
110120	Door Hondon 12 ft	SCA		Non-Buffed Non-Brushed	68.40	65.66	64.30	62.93	60.19
110130	Rear Header, 12 ft.	SC4		Buffed or Brushed	75.50	72.48	70.97	69.46	66.44
110121	Front Vortical 12 ft	500	75/2	Non-Buffed Non-Brushed	23.75	22.80	22.33	21.85	20.90
110131	Front Vertical, 12 ft.	SC8		Buffed or Brushed	27.79	26.68	26.12	25.57	24.46
110122	Door Vertical 12 ft	SCA		Non-Buffed Non-Brushed	53.96	51.80	50.72	49.64	47.48
110132	Rear Vertical, 12 ft.	SC4		Buffed or Brushed	62.76	60.25	58.99	57.74	55.23

		Cat.				Discount	Quantity	/ Pricing	
Part Number	Description	Page Ref.	View	Finish	1-5	6-10	11-24	25-99	100+
110133	Jamb, 12 ft.	SC4	\	Non-Buffed Non-Brushed	36.64	35.17	34.44	33.71	32.24
110133	Jamb, 12 It.	3C4	h J	Buffed or Brushed	48.72	46.77	45.80	44.82	42.87
110134	Channel, Wireway, 12 ft.	SC4		Non-Buffed Non-Brushed	12.21	11.72	11.48	11.23	10.74
110154	Chamlet, Wileway, 12 IC.	304	^	Buffed or Brushed	17.55	16.85	16.50	16.15	15.44
110135	Reflector, Shell, 12 ft.	SC26	7	Non-Buffed Non-Brushed	39.60	38.02	37.22	36.43	34.85
110133	reflector, sheat, 12 fc.	3020	>	Buffed or Brushed	60.37	57.96	56.75	55.54	53.13
440427	Cavan Turkh 4/4" Patrum 42 ft	SC15	<b>√</b>	Non-Buffed Non-Brushed	17.20	16.51	16.17	15.82	15.14
110137	Cover T with 1/4" Return, 12 ft.	HA32		Buffed or Brushed	19.37	18.60	18.21	17.82	17.05
440440	Heavy Duty Shoe, 12 ft. (works with	SC5		Non-Buffed Non-Brushed	27.33	26.24	25.69	25.14	24.05
110140	Endcap Assembly 510241)	RD14		Buffed or Brushed	33.31	31.98	31.31	30.65	29.31
440444	127° P		7817	Non-Buffed Non-Brushed	126.20	121.15	118.63	116.10	111.06
110141	135° Rear Vertical, 12 ft.		- 2	Buffed or Brushed	143.66	137.91	135.04	132.17	126.42
110142	135° Front Vertical, 12 ft.	SC8	XЛ	Non-Buffed Non-Brushed	17.22	16.53	16.19	15.84	15.15
110142	133 Front Vertical, 12 ft.	300	/	Buffed or Brushed	22.73	21.82	21.37	20.91	20.00
110143	Rear Top Frame, Extended, 12 ft.		5 7 2	Non-Buffed Non-Brushed	26.24	25.19	24.67	24.14	23.09
110143	rear top rrame, Extended, 12 ft.			Buffed or Brushed	28.29	27.16	26.59	26.03	24.90
440444		564		Non-Buffed Non-Brushed	16.74	16.07	15.74	15.40	14.73
110144	Jamb, Upright, 12 ft.	SC4	7	Buffed or Brushed	21.36	20.51	20.08	19.65	18.80
110145	Cover Channel, 12 ft.		£ £	Non-Buffed Non-Brushed	19.61	18.83	18.43	18.04	17.26
110145	Corer Charmet, 12 It.		\	Buffed or Brushed	25.00	24.00	23.50	23.00	22.00
110146	Security Top Channel, 12 ft.	SC4	√ √	Non-Buffed Non-Brushed	18.43	17.69	17.32	16.96	16.22
110140	security top charmet, 12 ft.	364		Buffed or Brushed	22.83	21.92	21.46	21.00	20.09

		Cat.				Discount	Quantity	ty Pricing		
Part Number	Description	Page Ref.	View	Finish	1-5	6-10	11-24	25-99	100+	
440447	Channel 42 ft	SCA	√	Non-Buffed Non-Brushed	14.95	14.35	14.05	13.75	13.16	
110147	Channel, 12 ft.	SC4		Buffed or Brushed	18.24	17.51	17.15	16.78	16.05	
110150	1-1/2" x 1-1/2" x 1/8"	HA3		Non-Buffed Non-Brushed	43.05	41.33	40.47	39.61	37.88	
110130	Angle, 12 ft.	ПАЗ	<u> </u>	Buffed or Brushed	51.30	49.25	48.22	47.20	45.14	
110153	Heavy Duty Molding, 12 ft.	S9	7	Non-Buffed Non-Brushed	37.17	35.68	34.94	34.20	32.71	
110153	neavy buty motuning, 12 It.	HA34		Buffed or Brushed	47.35	45.46	44.51	43.56	41.67	
440454	History Walding 42 G	60	- N N -	Non-Buffed Non-Brushed	25.41	24.39	23.89	23.38	22.36	
110156	Hinge Molding, 12 ft.	S8 HA34	[5-6]	Buffed or Brushed	30.65	29.42	28.81	28.20	26.97	
110157	Glazing Strip, 12 ft.	SC8	<b>~</b>	Non-Buffed Non-Brushed	9.86	9.47	9.27	9.07	8.68	
	1" x 1/2" x 1/16" Angle,	НАЗ	>	Non-Buffed Non-Brushed	12.82	12.31	12.05	11.79	11.28	
110159	12 ft.		<i>^</i>	Buffed or Brushed	17.61	16.91	16.55	16.20	15.50	
110160	2-1/2" x 1-3/4" Tube,	HA30	<b>√</b>	Non-Buffed Non-Brushed	105.99	101.75	99.63	97.51	93.27	
110160	12 ft.	ПАЗО	7	Buffed or Brushed	129.38	124.20	121.62	119.03	113.85	
440472	4 3/4/" Tan Channal 42 6	HA7	7	Non-Buffed Non-Brushed	22.28	21.39	20.94	20.50	19.61	
110162	1-3/16" Top Channel, 12 ft.	RD14		Buffed or Brushed	29.04	27.88	27.30	26.72	25.56	
440474	History Blades 42 G	11424		Non-Buffed Non-Brushed	9.59	9.21	9.01	8.82	8.44	
110164	Hinge Plate, 12 ft.	HA34		Buffed or Brushed	16.04	15.40	15.08	14.76	14.12	
110165	1" x 1" x 1/16" Angle, 12 ft.	HA3	7	Non-Buffed Non-Brushed	16.83	16.16	15.82	15.48	14.81	
110103	1 A 1 A 17 10 Aligue, 12 It.	TIAS	<u> </u>	Buffed or Brushed	21.00	20.16	19.74	19.32	18.48	
110166	1" x 1/8" Strip, 12 ft.	HA16		Non-Buffed Non-Brushed	17.04	16.36	16.02	15.68	15.00	
				Buffed or Brushed	22.34	21.45	21.00	20.55	19.66	

		Cat.				Discount	Quantity	/ Pricing	
Part Number	Description	Page Ref.	View	Finish	1-5	6-10	11-24	25-99	100+
110167	2" v 2" V 4 /9" Apple 42 ft	шар	>	Non-Buffed Non-Brushed	59.60	57.22	56.02	54.83	52.45
110167	2" x 2" X 1/8" Angle, 12 ft.	HA3	<u> </u>	Buffed or Brushed	71.92	69.04	67.60	66.17	63.29
110168	1-1/2" x 3/4" x 1/8" Angle, 12 ft.	HA3		Non-Buffed Non-Brushed	31.97	30.69	30.05	29.41	28.13
110108	1-1/2 X 3/4 X 1/6 Aligle, 12 It.	TIAS	^	Buffed or Brushed	39.15	37.58	36.80	36.02	34.45
110171	1-1/4" x 3/32" Flat Bar,	HA16		Non-Buffed Non-Brushed	17.68	16.97	16.62	16.27	15.56
110171	12 ft.	ПАТО		Buffed or Brushed	22.48	21.58	21.13	20.68	19.78
110179	Socurity Track 12 ft	SC66	~[{}_	Non-Buffed Non-Brushed	27.53	26.43	25.88	25.33	24.23
110178	Security Track, 12 ft.	RD14		Buffed or Brushed	31.96	30.68	30.04	29.40	28.12
110180	E/0" v 7/44" v 4/44" Apple 42 ft	HA3	>	Non-Buffed Non-Brushed	11.47	11.01	10.78	10.55	10.09
110180	5/8" x 7/16" x 1/16" Angle, 12 ft.	SC4	<u> </u>	Buffed or Brushed	16.26	15.61	15.28	14.96	14.31
440494	425° Halding 42.66	11424		Non-Buffed Non-Brushed	40.51	38.89	38.08	37.27	35.65
110181	135° Molding, 12 ft.	HA36		Buffed or Brushed	49.59	47.61	46.61	45.62	43.64
110182	1 1/4" v 2/9" v 1/46" Apple	HA3	~ [	Non-Buffed Non-Brushed	14.31	13.74	13.45	13.17	12.59
110162	1-1/4" x 3/8" x 1/16", Angle 12 ft.	ПАЗ	N	Buffed or Brushed	20.84	20.01	19.59	19.17	18.34
110102	Front Frame with Lin 12 ft	SC15	\ 	Non-Buffed Non-Brushed	27.71	26.60	26.05	25.49	24.38
110192	Front Frame with Lip, 12 ft.	HA32		Buffed or Brushed	32.61	31.31	30.65	30.00	28.70
110194	Cover Strip, 12 ft.	G16		Non-Buffed Non-Brushed	22.68	21.77	21.32	20.87	19.96
110174	Cover strip, 12 it.	010		Buffed or Brushed	23.76	22.81	22.33	21.86	20.91
110195	Security Top and Side Glass Support,	SC15		Non-Buffed Non-Brushed	29.50	28.32	27.73	27.14	25.96
	12 ft.	HA35		Buffed or Brushed	32.42	31.12	30.47	29.83	28.53
110196	Transparency Frame, 12 ft.	S11		Non-Buffed Non-Brushed	48.06	46.14	45.18	44.22	42.29
		HA33	,	Buffed or Brushed	55.75	53.52	52.41	51.29	49.06

		Cat.				Discount	Quantity	/ Pricing	
Part Number	Description	Page Ref.	View	Finish	1-5	6-10	11-24	25-99	100+
110197	Z-Strip for 1/2" Panel, 12 ft.	HA33 S15		Non-Buffed Non-Brushed	21.93	21.05	20.61	20.18	19.30
		S15		Non-Buffed Non-Brushed	24.13	23.16	22.68	22.20	21.23
110198	Face Frame, 12 ft.	HA33	<u>                                    </u>	Buffed or Brushed	26.91	25.83	25.30	24.76	23.68
140200	1-1/2" Diameter Half Round, 12 ft.	470	\	Non-Buffed Non-Brushed	26.19	25.14	24.62	24.09	23.05
110200	(works with Endcap 310204 and Base 410443)	AT9		Buffed or Brushed	35.89	34.45	33.74	33.02	31.58
110201	2" Diameter Half Round, 12 ft.	AT9	<b>*</b>	Non-Buffed Non-Brushed	30.90	29.66	29.05	28.43	27.19
110201	(works with Endcaps 310205 and Base 410443)	AI9		Buffed or Brushed	36.98	35.50	34.76	34.02	32.54
	3" Diameter Half Round, 12 ft.		<b>V</b>	Non-Buffed Non-Brushed	58.36	56.03	54.86	53.69	51.36
110202	(works with Endcaps 310206, and Base 410540)	AT9		Buffed or Brushed	74.56	71.58	70.09	68.60	65.61
	Heavy Duty Hinge Plate,	HA34		Non-Buffed Non-Brushed	21.27	20.42	19.99	19.57	18.72
110204	12 ft.	S15		Buffed or Brushed	26.04	25.00	24.48	23.96	22.92
			0	Non-Buffed Non-Brushed	35.34	33.93	33.22	32.51	31.10
110208	Security Track, 12 ft.	RD14	7 <u> </u>	Buffed or Brushed	43.22	41.49	40.63	39.76	38.03
	4" Diameter Half Round, 12 ft.		V	Non-Buffed Non-Brushed	74.65	71.66	70.17	68.68	65.69
110210	(works with Endcap 310207 and Base 410458)	AT10		Buffed or Brushed	95.70	91.87	89.96	88.04	84.22
	6" Diameter Half Round, 12 ft.		1	Non-Buffed Non-Brushed	121.75	116.88	114.45	112.01	107.14
110212	(works with Endcap 310209 and Base 412002)	AT10		Buffed or Brushed	151.31	145.26	142.23	139.21	133.15
	Crown Wall Trim, 12 ft. (works		7	Non-Buffed Non-Brushed	73.14	70.21	68.75	67.29	64.36
110214	with LH Endcap 310211, RH Endcap 310210, and Base 410458)	AT14	\ \frac{1}{\range \nu}	Buffed or Brushed	76.85	73.78	72.24	70.70	67.63
		_	\\\\\\\\\\\\\\\\\\\\\\\\\\\\\\\\\\\\\\	Non-Buffed Non-Brushed	178.71	171.56	167.99	164.41	157.26
110215	2-Way 180° Vertical, 12 ft.	G16	\ \ \ \ \ \ \ \ \ \ \ \ \ \ \ \ \ \ \	Buffed or Brushed	187.05	179.57	175.83	172.09	164.60

		Cat.				Discount	Quantity	/ Pricing	
Part Number	Description	Page Ref.	View	Finish	1-5	6-10	11-24	25-99	100+
440246	Dave Charallemb 42 ft	11422	_ √ Д	Non-Buffed Non-Brushed	17.38	16.68	16.34	15.99	15.29
110216	Door Stop Jamb, 12 ft.	HA32		Buffed or Brushed	24.52	23.54	23.05	22.56	21.58
110220	Face Frame Mullion, 12 ft.	S14		Non-Buffed Non-Brushed	86.25	82.80	81.08	79.35	75.90
110220	race frame mution, 12 ft.	HA32	<u> </u>	Buffed or Brushed	90.61	86.99	85.17	83.36	79.74
110223	1-3/8" x 21/64" Rectangular Trim, 12 ft. (works with Endcap 310212 and	AT11		Non-Buffed Non-Brushed	21.71	20.84	20.41	19.97	19.10
110223	Base 410443)	AIII	> F - 5 <	Buffed or Brushed	32.21	30.92	30.28	29.63	28.34
110224	Glazing, Jamb, without leg, 12 ft.	S10		Non-Buffed Non-Brushed	12.93	12.41	12.15	11.90	11.38
110224	Glazing, Jamb, without leg, 12 ft.	310	> -	Buffed or Brushed	16.51	15.85	15.52	15.19	14.53
110225	1-1/2" x 1/2" Rectangular Trim, 12	AT14	√	Non-Buffed Non-Brushed	27.18	26.09	25.55	25.01	23.92
110223	ft. (works with Endcap 310213 and Base 410443)	AT11	7   1	Buffed or Brushed	36.82	35.35	34.61	33.87	32.40
110226	3" x 3/4" Rectangular Trim, 12 ft.	AT4.4	√	Non-Buffed Non-Brushed	55.43	53.21	52.10	51.00	48.78
110226	(works with Endcap 310214 and Base 410540)	AT11		Buffed or Brushed	73.64	70.69	69.22	67.75	64.80
110227	4" x 3/4" Rectangular Trim, 12 ft.	AT14	√	Non-Buffed Non-Brushed	70.99	68.15	66.73	65.31	62.47
110227	(works with Endcap 310215 and Base 412272)	AT11	7	Buffed or Brushed	96.83	92.96	91.02	89.08	85.21
110228	Front Frame Molding, 12 ft.	HA32	<b>√</b>	Non-Buffed Non-Brushed	13.17	12.64	12.38	12.12	11.59
110220	Tronctraine moduling, 12 ft.	TIASE		Buffed or Brushed	20.72	19.89	19.48	19.06	18.23
440220	2.4/2" 4/0" Destermiles Des 42.6	11446	V	Non-Buffed Non-Brushed	55.33	53.12	52.01	50.90	48.69
110229	3-1/2" x 1/8" Rectangular Bar, 12 ft.	HA16		Buffed or Brushed	66.10	63.46	62.13	60.81	58.17
110232	4" x 2" Rectangular Trim, 12 ft. (works with Endcap 310218 and Base	AT11	√ 	Non-Buffed Non-Brushed	68.74	65.99	64.62	63.24	60.49
110232	410458)	ALLI	7 2	Buffed or Brushed	79.76	76.57	74.97	73.38	70.19
110233	1-3/8" Inside Cove, 12 ft. (works with Endcap 310219 and Base	AT14		Non-Buffed Non-Brushed	45.60	43.88	43.01	42.15	27.04
110233	410443)	AI 14		Buffed or Brushed	48.22	46.39	45.48	44.56	29.45

		Cat.				Discount	Quantity	/ Pricing	
Part Number	Description	Page Ref.	View	Finish	1-5	6-10	11-24	25-99	100+
110234	4" Cornice Trim, 12 ft. (works with	AT14		Non-Buffed Non-Brushed	64.64	62.05	60.76	59.47	56.88
110234	LH Endcap 310221, RH Endcap 310220 and Base 410458)	AI 14	\ \ \	Buffed or Brushed	74.97	71.97	70.47	68.97	65.97
110244	4-1/2" x 1-1/2" Stepped Trim, 12 ft. (works with LH Endcap 310228, RH	AT14		Non-Buffed Non-Brushed	78.89	75.73	74.16	72.58	69.42
110244	Endcap 310227 and Base 410458)	AI 14	7	Buffed or Brushed	96.21	92.36	90.44	88.51	84.66
110245	3" x 1.5" Rectangular Trim, 12 ft. (works with Endcap 310229 and Base	AT11	√ 	Non-Buffed Non-Brushed	96.83	93.19	91.36	89.54	55.45
110243	410540)	AIII	7	Buffed or Brushed	107.67	103.59	101.55	99.51	65.42
110248	1" X 1/2" Rectangular Trim, 12 ft.	AT11	√ √	Non-Buffed Non-Brushed	24.34	23.37	22.88	22.39	21.42
110246	(works with Base 411331)	AIII	7 8 2 4	Buffed or Brushed	33.73	32.38	31.71	31.03	29.68
440254	Chan Fillan 42 ft	RD14	√	Non-Buffed Non-Brushed	5.81	5.58	5.46	5.35	5.11
110251	Shoe Filler, 12 ft.	HA10		Buffed or Brushed	6.77	6.50	6.36	6.23	5.96
440250	D.II. 42 ft	11422	~~	Non-Buffed Non-Brushed	58.73	56.38	55.51	54.03	51.68
110258	Pull, 12 ft.	HA23		Buffed or Brushed	69.51	66.73	65.34	63.95	61.17
440270	5" x 3/4" Rectangular Trim, 12 ft.	AT4 2	V	Non-Buffed Non-Brushed	64.03	61.47	60.19	58.91	56.35
110260	(works with Endcap 310233 and Base 412002)	AT13	>	Buffed or Brushed	85.41	81.99	80.29	78.58	75.16
440277	3/4" Diameter Half Round, 12 ft.	470	√	Non-Buffed Non-Brushed	9.89	9.49	9.30	9.10	8.70
110267	(works with Endcap 310395 and Base 411331)	AT9		Buffed or Brushed	13.39	12.85	12.59	12.32	11.78
110268	Z-Strip for 1/4" Panel, 12 ft.	HA33 S11		Non-Buffed Non-Brushed	16.93	16.25	15.91	15.58	14.90
110269	6" x 3/4" Rectangular Trim, 12 ft. (works with Endcap 310235 and Base	AT11	√	Non-Buffed Non-Brushed	104.39	100.21	98.13	96.04	91.86
110209	412002)	AIII	>[[ ]]<	Buffed or Brushed	147.63	141.72	138.77	135.82	129.91

		Cat.				Discount	Quantity	/ Pricing	
Part Number	Description	Page Ref.	View	Finish	1-5	6-10	11-24	25-99	100+
110286	3" Radius Quarter Round, 12 ft.	ATCC		Non-Buffed Non-Brushed	63.39	60.85	59.59	58.32	55.78
110286	(works with LH Endcap 310242, RH Endcap 310239 and Base 410540)	AT66		Buffed or Brushed	78.56	75.42	73.85	72.28	69.13
440290	Detter France Law Brotile 42 ft	CCE	П	Non-Buffed Non-Brushed	17.88	17.16	16.81	16.45	15.73
110289	Bottom Frame, Low Profile, 12 ft.	SC5	7 2 5	Buffed or Brushed	22.53	21.63	21.18	20.73	19.83
	1-1/2" Radius Quarter Round, 12 ft. (works with LH Endcap		\(\frac{1}{2}\)	Non-Buffed Non-Brushed	41.34	39.69	38.86	38.03	36.38
110290	310243, RH Endcap 310240, and base 410443)	AT6	1/2	Buffed or Brushed	51.09	49.05	48.02	47.00	44.96
110202	2 1/2" v 1" Anglo 12 ft	HA3	>	Non-Buffed Non-Brushed	36.63	35.16	34.43	33.70	32.23
110293	2-1/2" x 1" Angle, 12 ft.	ПАЗ	μ	Buffed or Brushed	48.98	47.02	46.04	45.06	43.10
110294	1-1/2" x 1/2" Scalloped Rectangular, 12 ft. (works with Endcap 310241	AT11	√ 	Non-Buffed Non-Brushed	25.18	24.17	23.67	23.17	22.16
110294	and Base 410443)	AIII		Buffed or Brushed	33.71	32.36	31.69	31.01	29.66
110295	2" Half Round with 3/4" Returns, 12 ft. (works with Endcap 310205 and	AT6		Non-Buffed Non-Brushed	42.30	40.61	39.76	38.92	37.22
110293	Base 410443)	ATO		Buffed or Brushed	56.40	54.14	53.02	51.89	49.63
110296	3/4" Radius Quarter Round, 12 ft. (works with LH Endcap 310374, RH	AT11		Non-Buffed Non-Brushed	14.34	13.77	13.48	13.19	12.62
	Endcap 310375 and Base 411331)			Buffed or Brushed	19.06	18.30	17.92	17.54	16.77
110298	1-1/2" Tee, 12 ft.	HA27		Non-Buffed Non-Brushed	41.15	39.50	38.68	37.86	36.21
110270	172 166, 1216.	TIAL		Buffed or Brushed	52.81	50.70	49.64	48.59	46.47
110299	1-1/4" Radius Quarter Round, 12 ft. (works with LH Endcap 310245, RH	AT6		Non-Buffed Non-Brushed	34.42	33.04	32.35	31.67	30.29
110277	Endcap 310244 and Base 410530)	Alo		Buffed or Brushed	49.18	47.21	46.23	45.25	43.28
110300	Evtonded Face Frame 42 ft	S11		Non-Buffed Non-Brushed	35.69	34.26	33.55	32.83	31.41
110300	Extended Face Frame, 12 ft.	HA33	<u> </u>	Buffed or Brushed	43.94	42.18	41.30	40.42	38.67
44000	2-7/8" Fluted Trim, 12 ft. (works	,	V -	Non-Buffed Non-Brushed	53.78	51.63	50.55	49.48	47.33
110301	with Endcap 310246 and Base 410540)	AT14	- ( \ \ \ \ \ \ \ \ \ \ \ \ \ \ \ \ \ \	Buffed or Brushed	71.88	69.00	67.57	66.13	63.25

		Cat.				Discount	Quantity	/ Pricing	
Part Number	Description	Page Ref.	View	Finish	1-5	6-10	11-24	25-99	100+
110304	2-1/4" x 1/2" Rectangular Trim, 12 ft. (work with Endcap 310251 and	AT11	√ ×	Non-Buffed Non-Brushed	43.83	42.08	41.20	40.32	38.57
110304	Base 410443)	AIII	>	Buffed or Brushed	61.18	58.73	57.51	56.29	53.84
110305	7" x 1/16" Trim Strip, 8 ft.	HA16		Non-Buffed Non-Brushed	53.96	51.80	50.72	49.64	47.48
110303	7 x 17 10 111111 3cmp, 0 1c.	TIATO		Buffed or Brushed	66.95	64.27	62.93	61.59	58.92
110306	1-1/2" x 1-1/2" x 1/8" 135° Angle,	HA3	V	Non-Buffed Non-Brushed	47.93	46.01	45.05	44.10	42.18
	12 ft.			Buffed or Brushed	63.37	60.84	59.57	58.30	55.77
110307	2" x 5/8" Rectangular Trim, 12 ft. (works with Endcap 310250 and Base	AT11	√ √	Non-Buffed Non-Brushed	40.01	38.41	37.61	36.81	35.21
110307	410443)	7	7 1	Buffed or Brushed	55.42	53.20	52.09	50.99	48.77
110308	2" Radius Quarter Round, 12 ft. (works with LH Endcap 310253, RH	AT6		Non-Buffed Non-Brushed	79.56	76.57	75.07	73.57	46.43
110306	Endcap 310252 and Base 410443)	AIO		Buffed or Brushed	82.86	79.73	78.17	76.61	49.46
110309	2-1/2" Radius Quarter Round, 12 ft. (works with LH Endcap 310255, RH	AT6		Non-Buffed Non-Brushed	84.33	81.16	79.57	77.99	48.66
110309	Endcap 310254and Base 410540)	ATO	J.	Buffed or Brushed	88.16	84.84	83.17	83.17	52.19
110310	2-1/2" Diameter Half Round, 12 ft.	ато	<b>V</b>	Non-Buffed Non-Brushed	53.99	51.95	50.94	49.92	31.60
110310	(works with Endcap 310249 and Base 410540)	AT8		Buffed or Brushed	60.27	57.99	56.85	55.71	37.38
110215	1-1/2" Front Frame for Curving, 12		√ _ [	Non-Buffed Non-Brushed	39.52	38.02	37.27	36.53	24.00
110315	ft.		<u> </u>	Buffed or Brushed	47.08	45.28	44.38	43.49	30.96
	3" x 1" Stepped Trim, 12 ft. (works			Non-Buffed Non-Brushed	86.32	83.07	81.44	79.81	51.07
110325	with LH Endcap 310259, RH Endcap 310260 and Base 410443)	AT14		Buffed or Brushed	93.65	90.11	88.33	86.56	57.82
140220	1" Diameter Half Round, 12 ft.	ATO	<b>→</b>	Non-Buffed Non-Brushed	17.00	16.32	15.98	15.64	14.96
110328	(works with Endcap 310323 and Base 411331)	AT8		Buffed or Brushed	26.11	25.07	24.54	24.02	22.98
110340	Reflector Strip, 12 ft.			Non-Buffed Non-Brushed	16.17	15.52	15.20	14.88	14.23

		Cat.				Discount	Quantity	/ Pricing	
Part Number	Description	Page Ref.	View	Finish	1-5	6-10	11-24	25-99	100+
440244	Edward Law 42 G	S13	> [4]	Non-Buffed Non-Brushed	23.86	22.91	22.43	21.95	21.00
110341	Edge Molding with Leg, 12 ft.	HA34		Buffed or Brushed	33.64	32.29	31.62	30.95	29.60
110346	Frame Clip, 12 ft.	HA33		Non-Buffed Non-Brushed	19.68	18.89	18.50	18.11	17.32
110348	13/16" I.D. Tube, .050" Thick, 12 ft.	HA29	1	Non-Buffed Non-Brushed	21.76	20.89	20.45	20.02	19.15
110346	(.913 O.D.)	ПАСЭ	1	Buffed or Brushed	32.37	31.08	30.43	29.78	28.49
440250	Heavy Duty Shoe, 12 ft. (works with	SC9	7 11 4	Non-Buffed Non-Brushed	41.63	39.96	39.13	38.30	36.63
110350	Endcap Assembly 510331)	RD10		Buffed or Brushed	51.35	49.30	48.27	47.24	45.19
110358	Anchor Channel for 2" WallMaker Sills, 12 ft.	G2		Non-Buffed Non-Brushed	50.33	48.32	47.31	46.30	44.29
	1"x2" WallMaker Flanged Header,	G10		Non-Buffed Non-Brushed	82.27	78.98	77.33	75.69	72.40
110359	smooth, 12 ft.	HA10	1	Buffed or Brushed	94.89	91.09	89.20	87.30	83.50
	1"x2" WallMaker Header, smooth,	G10		Non-Buffed Non-Brushed	52.59	50.49	49.43	48.38	46.28
110360	12 ft.	HA11		Buffed or Brushed	73.36	70.43	68.96	67.49	64.56
		G7		Non-Buffed Non-Brushed	32.03	30.75	30.11	29.47	28.19
110361	1"x1" WallMaker Sill, 12 ft.	HA10		Buffed or Brushed	43.38	41.64	40.78	39.91	38.17
110372	Single Channel with Extended Leg,	RD14		Non-Buffed Non-Brushed	19.87	19.08	18.68	18.28	17.49
110372	12 ft.	HA35		Buffed or Brushed	25.23	24.22	23.72	23.21	22.20
140204	2-5/8" x 1/2" Streamline, 12 ft.	AT4 4		Non-Buffed Non-Brushed	58.17	55.96	54.86	53.76	35.69
110381	(works with Endcap 310286 and Base 410540)	AT14	> [ - ] <	Buffed or Brushed	67.44	64.86	63.58	62.29	44.22
440202	2-5/8" x 1-3/4" Classic Cornice, 12	AT. 1		Non-Buffed Non-Brushed	41.73	40.06	39.23	38.39	36.72
110382	ft. (works with RH Endcap 310288, LH Endcap 310287 and Base 410540)	AT14	1	Buffed or Brushed	70.61	67.79	66.37	64.96	62.14

	_	Cat.				Discount	Quantity	y Pricing	
Part Number	Description	Page Ref.	View	Finish	1-5	6-10	11-24	25-99	100+
440202	3" x 2-1/2" Classic Cove, 12 ft.	1715		Non-Buffed Non-Brushed	81.24	77.99	76.37	74.74	71.49
110383	(works with LH Endcap 310292, RH Endcap 310293 and Base 410540)	AT15		Buffed or Brushed	83.71	80.36	78.69	77.01	73.66
110294	2" x 5/8" New Wave, 12 ft. (works	AT16	V	Non-Buffed Non-Brushed	46.75	44.99	44.11	43.23	26.76
110384	with Endcap 310289 and Base 410443)	AT15		Buffed or Brushed	54.00	51.95	50.92	49.90	33.43
110385	2-3/16" x 1/2" Classic Trim, 12 ft. (works with LH Endcap 310290, RH	AT15		Non-Buffed Non-Brushed	28.56	27.42	26.85	26.28	25.13
110363	Endcap 310291 and Base 410443)	ALIS	<i>N</i>	Buffed or Brushed	37.09	35.61	34.86	34.12	32.64
	Accent Strip for Curved Lengths, 12		$\bigcap$	Non-Buffed Non-Brushed	6.63	6.36	6.23	6.10	5.83
110391	ft.	HA16	7 2	Buffed or Brushed	10.43	10.01	9.80	9.60	9.18
110394	1/4" Glass Shelf Edging,	HA35		Non-Buffed Non-Brushed	19.09	18.33	17.94	17.56	16.80
110394	12 ft.	ПАЗЗ		Buffed or Brushed	23.49	22.55	22.08	21.61	20.67
110395	3/8" Glass Shelf Edging,	HA35		Non-Buffed Non-Brushed	17.56	16.86	16.51	16.16	15.45
110393	12 ft.	ПАЗЭ	<u></u>	Buffed or Brushed	24.04	23.08	22.60	22.12	21.16
110398	Accent Strip for Straight Lengths,	HA16	√	Non-Buffed Non-Brushed	12.78	12.27	12.01	11.76	11.25
	12 ft.	11110		Buffed or Brushed	17.95	17.23	16.87	16.51	15.80
110400	2" x 1-1/2" Panel Molding, 12 ft. (works with LH Endcap 310386, RH	AT15	√ √	Non-Buffed Non-Brushed	43.73	41.98	41.11	40.23	38.48
110400	Endcap 310385 and Base 410443)	AIIJ	N	Buffed or Brushed	48.20	46.27	45.31	44.34	42.42
110403	3/8" Face Frame, 12 ft.	HA33		Non-Buffed Non-Brushed	23.55	22.61	22.14	21.67	20.72
110403	376 Face Frame, 12 fc.	S8	<u>E</u> ,	Buffed or Brushed	28.89	27.73	27.16	26.58	25.42
110410	3/4" Square Trim, 12 ft. (works with	AT11	<b>√</b>	Non-Buffed Non-Brushed	28.05	26.93	26.37	25.81	24.68
	Endcap 310403 and Base 411331)	ALLI		Buffed or Brushed	32.62	31.32	30.66	30.01	28.71
110412	Deep Pocket Shoe, 12 ft. (works with	RD14		Non-Buffed Non-Brushed	37.95	36.43	35.67	34.91	33.40
	Endcap Assembly 510371)			Buffed or Brushed	54.67	52.48	51.39	50.30	48.11

		Cat.				Discount	Quantity	/ Pricing	
Part Number	Description	Page Ref.	View	Finish	1-5	6-10	11-24	25-99	100+
440442	2/4" 4" 51 1 42 6	11144		Non-Buffed Non-Brushed	143.86	138.11	135.23	132.35	126.60
110413	3/4" x 4" Channel, 12 ft.	HA11		Buffed or Brushed	154.82	148.63	145.53	142.43	136.24
110419	3" x 1/8" Bar, 12 ft.	HA16	V	Non-Buffed Non-Brushed	52.70	50.59	49.54	48.48	46.38
110419	3 X 1/6 Ddi, 12 It.	ПАТО		Buffed or Brushed	61.43	58.97	57.74	56.52	54.06
110420	3" X 1" Radius Step Trim, 12 ft. (works with LH endcap 310378, RH	AT15	7~	Non-Buffed Non-Brushed	65.99	63.50	62.25	61.00	39.75
110420	endcap 310377 and base 410540)	Alli	J~	Buffed or Brushed	73.32	70.54	69.14	67.75	46.50
110423	1/2" O.D. Tube, 5/64" thick,	HA29	\ \ \ \ \ \ \ \ \ \ \ \ \ \ \ \ \ \ \	Non-Buffed Non-Brushed	17.55	16.85	16.50	16.15	15.44
110423	12 ft.	TIAZ)	A -	Buffed or Brushed	18.44	17.70	17.33	16.96	16.23
110424	1-1/2" x 1-1/2" Corner Trim,	AT1E		Non-Buffed Non-Brushed	47.88	45.96	45.01	44.05	42.13
110424	12 ft. (Works with base 410443)	AT15	<u> </u>	Buffed or Brushed	52.55	50.45	49.40	48.35	46.24
	Glass End Stock Endcap Extrusion,			Non-Buffed Non-Brushed	41.44	39.78	38.95	38.12	36.47
110426	8 ft.	HA36	~	Buffed or Brushed	47.62	45.72	44.76	43.81	41.91
110428	Anchor Channel for 2-1/2" WallMaker Sills, 12 ft.	G6		Non-Buffed Non-Brushed	62.82	60.31	59.05	57.79	55.28
110432	1" Diameter Half Round with 3/8" Channel, 12 ft. (works with Endcaps	HA35		Non-Buffed Non-Brushed	30.84	29.61	28.99	28.37	27.14
110432	LH 310324 and RH 310325)	TIASS	\\ \^	Buffed or Brushed	32.44	31.14	30.49	29.84	28.55
110424	2-9/16"x2-1/2" WallMaker Header,	G12	7 1	Non-Buffed Non-Brushed	181.84	174.57	170.93	167.29	160.02
110434	12 ft.	GIZ	<u> </u>	Buffed or Brushed	199.42	191.44	187.45	183.47	175.49
110441	1/4" Trim Channel, 12 ft.	SC5	<b>√</b>	Non-Buffed Non-Brushed	13.08	12.56	12.30	12.03	11.51
110441	174 mm chamet, 12 ft.	303		Buffed or Brushed	21.38	20.52	20.10	19.67	18.81
110451	7/8" x 7/8" x 1/16" Angle, 12 ft.	HA3	<b>√</b>	Non-Buffed Non-Brushed	16.35	15.70	15.37	15.04	14.39
. 10 151	A // A // 10 Alight, 12 It.	ins		Buffed or Brushed	23.40	22.46	22.00	21.53	20.59
110461	2" x 1" Channel, 12 ft.	HA10	7	Non-Buffed Non-Brushed	48.16	46.23	45.27	44.31	42.38
	2 x · Graines, 12 to	1	<u> </u>	Buffed or Brushed	57.70	55.39	54.24	53.08	50.78

		Cat.				Discount	Quantity	/ Pricing	
Part Number	Description	Page Ref.	View	Finish	1-5	6-10	11-24	25-99	100+
110465	5-3/4" x 2-1/4" Traditional American, 12 ft. (works with LH Endcap 310399	AT15	7.	Non-Buffed Non-Brushed	110.39	105.97	103.77	101.56	97.14
110403	RH Endcap 310400 and Base 412002)	ALIS	<u>}</u>	Buffed or Brushed	165.04	158.44	155.14	151.84	145.24
110471	Upright, Center, 12 ft.		П	Non-Buffed Non-Brushed	26.70	25.63	25.10	24.56	23.50
110472	Upright, Wall, 12 ft.		<b>&gt;₽</b> **********	Non-Buffed Non-Brushed	81.86	78.59	76.95	75.31	72.04
110472	Opright, watt, 12 ft.		\ \ \ \ \ \ \ \ \ \ \ \ \ \ \ \ \ \ \	Buffed or Brushed	92.54	88.84	86.99	85.14	81.44
110481	2"x6" WallMaker Sill, 12 ft.	G10	\ \ \ \ \ \ \ \ \ \ \ \ \ \ \ \ \ \ \	Non-Buffed Non-Brushed	353.38	339.24	332.18	325.11	310.97
110401	2 AU Wallmaker Sill, 12 II.	GIO	7   <	Buffed or Brushed	387.17	371.68	363.94	356.20	340.71
440402	2" 4" 1/4-11/4-1 6"11 - 42 6	60	√ √ M M	Non-Buffed Non-Brushed	245.69	235.86	230.95	226.03	216.21
110482	2"x4" WallMaker Sill, 12 ft.	G9		Buffed or Brushed	272.31	261.42	255.97	250.53	239.63
110483	2"x1-3/4" WallMaker Header,	G9	7 4	Non-Buffed Non-Brushed	97.43	93.53	91.58	89.64	85.74
110463	12 ft.	G9	/ / / /	Buffed or Brushed	113.55	109.01	106.74	104.47	99.92
110507	1-1/4" Dia. Half Round with 1/2" Return, 12 ft. (works with Base	AT8	V	Non-Buffed Non-Brushed	24.93	23.93	23.43	22.94	21.94
110307	410530 and Recessed Base 411185)	AIO		Buffed or Brushed	32.00	30.72	30.08	29.44	28.16
440524	E11 C 42.6	63	7	Non-Buffed Non-Brushed	10.95	10.51	10.29	10.07	9.64
110521	Filler Strip, 12 ft.	G3		Buffed or Brushed	14.38	13.80	13.52	13.23	12.65
	Backframe Header without Top	6645	<b>√</b>	Non-Buffed Non-Brushed	68.18	65.45	64.09	62.73	60.00
110523	Glass, 12 ft.	SC15		Buffed or Brushed	79.41	76.23	74.65	73.06	69.88
440530	1-21/32" x 1/8" Flat Stock, 12 ft.	11447	√	Non-Buffed Non-Brushed	31.10	29.86	29.23	28.61	27.37
110538	(0.10 crown on surface opposite grove)	HA16		Buffed or Brushed	38.92	37.36	36.58	35.81	34.25
4405.17	C C			Non-Buffed Non-Brushed	45.60	43.78	42.86	41.95	40.13
110547	Cover, Smooth, Inside "H", 12 ft.		, <b>y</b>	Buffed or Brushed	49.46	47.48	46.49	45.50	43.52
110548	Cover, Smooth, Outside "H", 12 ft.		7	Non-Buffed Non-Brushed	32.94	31.62	30.96	30.30	28.99
110340	Cover, Silloutii, Outside II , 12 ft.		^	Buffed or Brushed	38.61	37.07	36.29	35.52	33.98

		Cat.				Discount	Quantity	/ Pricing	
Part Number	Description	Page Ref.	View	Finish	1-5	6-10	11-24	25-99	100+
			1	Non-Buffed Non-Brushed	57.52	55.22	54.07	52.92	50.62
110560	Rod, 3/4" Dia., 12 ft.	HA29		Buffed or Brushed	63.19	60.66	59.40	58.13	55.61
110563	Dod 2" Dia 42 ft	HA29	1	Non-Buffed Non-Brushed	325.70	312.67	306.16	299.64	286.62
110363	Rod, 2" Dia., 12 ft.	ПАДЯ		Buffed or Brushed	331.64	318.37	311.74	305.11	291.84
110573	Wireway Tube, 12 ft.	HA30	<b>√</b>	Non-Buffed Non-Brushed	11.85	11.38	11.14	10.90	10.43
110373	Wileway lube, 12 ft.	TIAGO		Buffed or Brushed	14.97	14.37	14.07	13.77	13.17
	Showcase Molding w/o Holes,	SC15	- N	Non-Buffed Non-Brushed	11.39	10.93	10.71	10.48	10.02
110577	12 ft. (with holes 410099)	HA10		Buffed or Brushed	15.62	15.00	14.68	14.37	13.75
110582	Showcase Rail, 12 ft.	SC15	√ ~	Non-Buffed Non-Brushed	43.31	41.58	40.71	39.85	38.11
110362	SHOWCase Rail, 12 It.	3013		Buffed or Brushed	45.62	43.80	42.88	41.97	40.15
110617	Sign Trim, 12 ft. (works with Base	AT15		Non-Buffed Non-Brushed	24.03	23.07	22.59	22.11	21.15
110017	110618)	AITS	\[ \]	Buffed or Brushed	31.46	30.20	29.57	28.94	27.68
110618	Sign Trim Base, 12 ft. (works with Trim 110617)	AT16	(Z	Non-Buffed Non-Brushed	15.71	15.08	14.77	14.45	13.82
440/22	3/4" x 1-1/2" x 1/8",	111.4		Non-Buffed Non-Brushed	23.63	22.68	22.21	21.74	20.79
110622	Angle, 84"	HA4	^	Buffed or Brushed	29.03	27.87	27.29	26.71	25.55
110639	1" x 2" x 1" Rectangular Trim, 12 ft. (works with Base 410443, 410466)	AT11	√ 	Non-Buffed Non-Brushed	38.75	37.20	36.43	35.65	34.10
110039	(works with endcap 310735)	AIII		Buffed or Brushed	50.98	48.94	47.92	46.90	44.86
110640	Top Rear Showcase Channel, for 1/2"	SC15	√ 	Non-Buffed Non-Brushed	68.60	65.86	64.48	63.11	60.37
110040	Glass, 12 ft.	3013		Buffed or Brushed	86.48	83.02	81.29	79.56	76.10
110641	2" Square Tube, 1/8" Thick,	HA30	√ ->	Non-Buffed Non-Brushed	119.82	115.03	112.63	110.23	105.44
110041	12 ft.	IIAJU	<u> </u>	Buffed or Brushed	129.74	124.55	121.96	119.36	114.17
110646	Trim, Drawer, 12 ft.			Non-Buffed Non-Brushed	11.90	11.42	11.19	10.95	10.47

		Cat.				Discount	Quantity	/ Pricing	
Part Number	Description	Page Ref.	View	Finish	1-5	6-10	11-24	25-99	100+
110648	Bar, 1" x 1", 12 ft.	HA16	7 2	Non-Buffed Non-Brushed	123.59	118.65	116.17	113.70	108.76
110046	Ddf, 1 X I , 12 IL.	ПАТО	\ \ \ \ \ \ \ \ \ \ \ \ \ \ \ \ \ \ \	Buffed or Brushed	131.04	125.80	123.18	120.56	115.32
110649	Security Channel for 3/8" Glass, 12	SC12	<b>√</b>	Non-Buffed Non-Brushed	19.25	18.48	18.10	17.71	16.94
110047	ft.	3012		Buffed or Brushed	20.82	19.99	19.57	19.15	18.32
110650	3/8" Glass Channel, 12 ft.	HA10		Non-Buffed Non-Brushed	13.86	13.31	13.03	12.75	12.20
110030	370 Glass charmet, 12 ft.	SC15		Buffed or Brushed	16.35	15.70	15.37	15.04	14.39
110652	F Channel, 3/8" Glass 12 ft.		\ -\_	Non-Buffed Non-Brushed	21.69	20.82	20.39	19.95	19.09
110032	T Charmet, 370 Gtass 12 ft.			Buffed or Brushed	29.63	28.44	27.85	27.26	26.07
110653	Front Frame with Security Lip for	SC15	√ 	Non-Buffed Non-Brushed	29.91	28.71	28.12	27.52	26.32
110053	3/8" Glass, 12 ft.	3013		Buffed or Brushed	35.25	33.84	33.14	32.43	31.02
110655	6 4/2" v 4/4" Par 40 ft	HA11	√	Non-Buffed Non-Brushed	150.18	144.17	141.17	138.17	132.16
110655	6-1/2" x 1/4" Bar, 10 ft.	ПАП		Buffed or Brushed	163.93	157.37	154.09	150.82	144.26
110665	1/2" x 1/4" Rectangular Bar,	11446	√ 	Non-Buffed Non-Brushed	26.47	25.41	24.88	24.35	23.29
110003	12 ft.	HA16	7 <	Buffed or Brushed	33.67	32.32	31.65	30.98	29.63
110666	3/8" Glass "F" Channel, 12 ft.		√ 	Non-Buffed Non-Brushed	24.65	23.66	23.17	22.68	21.69
110000	370 Glass 1 Chamlet, 12 fc.		7	Buffed or Brushed	32.48	31.18	30.53	29.88	28.58
110669	3/4" Column Molding, 12 ft.	FM17		Non-Buffed Non-Brushed	86.05	82.61	80.89	79.17	75.72
110007	374 Cotumit Motumes, 12 ft.	174(17		Buffed or Brushed	94.99	91.19	89.29	87.39	83.59
110670	1/4" Glass Shelf Edging, 12 ft.		\ \ \ \ \ \ \ \ \ \ \ \ \ \ \ \ \ \ \	Non-Buffed Non-Brushed	25.69	24.66	24.15	23.63	22.61
1100/0	177 Otass Shett Eugling, 12 It.			Buffed or Brushed	28.79	27.64	27.06	26.49	25.34
440474	1/4" Glass "F" Channel with Unequal			Non-Buffed Non-Brushed	25.88	24.84	24.33	23.81	22.77
110671	Legs, 12 ft.		7	Buffed or Brushed	31.62	30.36	29.72	29.09	27.83
110672	3/4" Trim (works with Base 412007),	AT11	√ N	Non-Buffed Non-Brushed	10.79	10.36	10.14	9.93	9.50
110072	12 ft.	ALLI	7	Buffed or Brushed	13.39	12.85	12.59	12.32	11.78

		Cat.							
Part Number	Description	Page Ref.	View	Finish	1-5	6-10	11-24	25-99	100+
110/71			1/2	Non-Buffed Non-Brushed	27.62	26.52	25.96	25.41	24.31
110674	Shelf Sign Holder, 12 ft.	HA33		Buffed or Brushed	31.52	30.26	29.63	29.00	27.74
110683	1-23/32" x 3/4" U-Channel, 10 ft.	HA10	7	Non-Buffed Non-Brushed	24.07	23.11	22.63	22.14	21.18
110083	1-23/32 x 3/4 O-Chamlet, To it.	ПАТО	<i>/</i> -	Buffed or Brushed	32.14	30.85	30.21	29.57	28.28
440400	4 (0) 4 (0) 9 6 42 6	11144	V	Non-Buffed Non-Brushed	32.36	31.07	30.42	29.77	28.48
110689	1/2" x 1/2" Bar Sq., 12 ft.	HA16	7	Buffed or Brushed	35.47	34.05	33.34	32.63	31.21
110691	U-Channel with Returns, 12 ft.	HA10		Non-Buffed Non-Brushed	15.97	15.33	15.01	14.69	14.05
110/03		, 12 ft. HA16 √	V	Non-Buffed Non-Brushed	15.67	15.04	14.73	14.42	13.79
110693	1/2" x 3/16" Flat Bar, 12 ft.		<	Buffed or Brushed	16.85	16.18	15.84	15.50	14.83
110697	1-1/2" x 1-1/4" Anchor Channel, 10 ft.	G15		Non-Buffed Non-Brushed	42.38	40.68	39.84	38.99	37.29
110/09	1-1/2" x 4" Sill, 10 ft.	G15		Non-Buffed Non-Brushed	168.65	161.90	158.53	155.16	148.41
110698				Buffed or Brushed	185.48	178.06	174.35	170.64	163.22
110699	4.4/211.4.2/411.151	G16		Non-Buffed Non-Brushed	113.61	109.07	106.79	104.52	99.98
110099	1-1/2" x 1-3/4" H Channel, 10 ft.	010		Buffed or Brushed	138.55	133.01	130.24	127.47	121.92
110700	1-1/2" x 1-3/4" Top Channel,	G16	7	Non-Buffed Non-Brushed	68.16	65.43	64.07	62.71	59.98
110700	10 ft.	010		Buffed or Brushed	78.75	75.60	74.03	72.45	69.30
110705	F/0" V 2/4" 4/4/" T.b. 0.6	11420	√ 	Non-Buffed Non-Brushed	16.58	15.92	15.59	15.25	14.59
110705	5/8" X 3/4" x 1/16" Tube, 8 ft.	HA30	<u></u>	Buffed or Brushed	24.93	23.93	23.43	22.94	21.94
110706	1-1/8" Diameter Rod 12 ft	HA29	1	Non-Buffed Non-Brushed	127.21	122.12	119.58	117.03	111.94
110700	1-1/8" Diameter Rod, 12 ft.	IIAL)	1	Buffed or Brushed	133.68	128.33	125.66	122.99	117.64
110709	1.1/3" v 1/2" Rectangular Par 12 ft	HA16	√ 	Non-Buffed Non-Brushed	85.27	81.86	80.15	78.45	75.04
110/09	1-1/3" x 1/2" Rectangular Bar, 12 ft.	TIATO	5 7	Buffed or Brushed	94.95	91.15	89.25	87.35	83.56

		Cat.				Quantity	/ Pricing		
Part Number	Description	Page Ref.	View	Finish	1-5	6-10	11-24	25-99	100+
110719	Reflector Shell, 30° Opening with	6647	-	Non-Buffed Non-Brushed	62.82	60.31	59.05	57.79	55.28
110/19	Security Glass Lip, 12 ft.	SC17		Buffed or Brushed	68.35	65.62	64.25	62.88	60.15
110720	Reflector Shell, 30° Opening without	SC17	\ \frac{1}{2}	Non-Buffed Non-Brushed	58.73	56.38	55.21	54.03	51.68
110720	Security Glass Lip, 12 ft.	3017		Buffed or Brushed	73.60	70.66	69.18	67.71	64.77
110725	U Channel 3/8" Glass with			Non-Buffed Non-Brushed	20.09	19.29	18.88	18.48	17.68
110723	Extended Leg, 12 ft.			Buffed or Brushed	24.01	23.05	22.57	22.09	21.13
110728	1_17/32" v 9/16" Angle 12 ft	HA3		Non-Buffed Non-Brushed	21.21	20.36	19.94	19.51	18.66
110726	1-17/32" x 9/16" Angle, 12 ft.	TIAS		Buffed or Brushed	24.63	23.64	23.15	22.66	21.67
110720	Channel 3/8" Glass, 12 ft.	HA11	7	Non-Buffed Non-Brushed	26.23	25.24	24.74	24.25	16.36
110730				Buffed or Brushed	28.09	27.03	26.49	25.96	18.07
110731	Tube, 1-5/8" x 3/4" Rectangle, 12 ft.	HA30	√ 	Non-Buffed Non-Brushed	43.16	41.43	40.57	39.71	37.98
110/31		TIAGO	<i>N</i>	Buffed or Brushed	55.42	53.20	52.09	50.99	48.77
110734	Tee, 2" x 1/2", 10 ft.	HA27	<b>√</b>	Non-Buffed Non-Brushed	37.26	35.77	35.02	34.28	32.79
110734				Buffed or Brushed	40.09	38.49	37.68	36.88	35.28
110735	Too 2/4" x 1/2" 10 ft	HA27	√ 	Non-Buffed Non-Brushed	21.76	20.89	20.45	20.02	19.15
110/33	Tee, 3/4" x 1/2", 10 ft.	ПАZ7		Buffed or Brushed	33.70	32.35	31.68	31.00	29.66
440727	(1.11.41.47.40.6)	1142	->	Non-Buffed Non-Brushed	12.55	12.05	11.80	11.55	11.04
110737	"L", 1" x 1/4", 10 ft.	HA3	<i>N</i>	Buffed or Brushed	23.01	22.09	21.63	21.17	20.25
110738	H-Channel, 7/16" x 1-3/4", 12 ft.			Non-Buffed Non-Brushed	71.26	68.41	66.98	65.56	62.71
140720	Trim, 1" x 1", 12 ft., (Works with		√	Non-Buffed Non-Brushed	27.83	26.72	26.16	25.60	24.49
110739	base 412007)		2 2	Buffed or Brushed	31.96	30.68	30.04	29.40	28.12

		Cat.					Discount Quantity Pricing						
Part Number	Description	Page Ref.	View	Finish	1-5	6-10	11-24	25-99	100+				
440744	Tring 2" Bully and 42 ft		1	Non-Buffed Non-Brushed	81.24	77.99	76.37	74.74	71.49				
110741	Trim, 2" Bullnose, 12 ft.	AT15		Buffed or Brushed	87.11	83.63	81.88	80.14	76.66				
110747	3" X 3" Square Tube, 1/8" Thick, 12	HA30	7	Non-Buffed Non-Brushed	185.83	178.40	174.68	170.96	163.53				
110747	ft.	TIAGO		Buffed or Brushed	207.49	199.19	195.04	190.89	182.59				
110750	U Channel, 7/8" x 1-1/2", 12 ft.	HA11	7 2	Non-Buffed Non-Brushed	33.65	32.30	31.63	30.96	29.61				
110730	6 Chamet, 776 X 1 172, 121c.	IIAII	<u> </u>	Buffed or Brushed	38.74	37.19	36.42	35.64	34.09				
110757	II Channel 3/4" v 3/4" 12 ft	HA10		Non-Buffed Non-Brushed	32.79	31.48	30.82	30.17	28.86				
110737	U Channel, 3/4" x 3/4", 12 ft.	HATO	<i>^</i>	Buffed or Brushed	41.72	40.05	39.22	38.38	36.71				
	U Channel, .938" x .313", 12 ft.		>	Non-Buffed Non-Brushed	13.56	13.02	12.75	12.48	11.93				
110760		HA11		Buffed or Brushed	19.65	18.86	18.47	18.08	17.29				
110764	Angle, 7/8" x 3/8" x 1/8", 12 ft.	Angle 7/8" x 3/8" x 1/8" 12 ft ΗΔ	HA4	>	Non-Buffed Non-Brushed	20.78	19.95	19.53	19.12	18.29			
110704			<i>P</i>	Buffed or Brushed	23.74	22.79	22.32	21.84	20.89				
440707			√	Non-Buffed Non-Brushed	24.31	23.34	22.85	22.37	21.39				
110787	Flat Bar, 1-1/2" x 1/8", 12 ft.	HA16	<i>^</i>	Buffed or Brushed	35.10	33.70	32.99	32.29	30.89				
440700	Fl . D . 2/41 . 4/41 . 42 fr		<b>√</b>	Non-Buffed Non-Brushed	28.63	27.48	26.91	26.34	25.19				
110788	Flat Bar, 3/4" x 1/4", 12 ft.	HA16	>	Buffed or Brushed	37.37	35.88	35.13	34.38	32.89				
110790	Tube 4" v 4" v 4 / 0" 42 ft	наго		Non-Buffed Non-Brushed	57.92	55.60	54.44	53.29	50.97				
110789	Tube, 1" x 1" x 1/8" 12 ft.	HA30	>	Buffed or Brushed	74.48	71.50	70.01	68.52	65.54				
			√ √	Non-Buffed Non-Brushed	112.08	107.60	105.36	103.11	98.63				
110790	3.5" Bullnose, 12 ft.		7	Buffed or Brushed	130.22	125.01	122.41	119.80	114.59				
4400	Cover T, 1/2" Secure Lip,	66:-	7	Non-Buffed Non-Brushed	29.70	28.51	27.92	27.32	26.14				
110800	Cover T, 1/2" Secure Lip, 12 ft.	SC17		Buffed or Brushed	40.19	38.58	37.78	36.97	35.37				

		Cat.			Discount Quantity Pricing						
Part Number	Description	Page Ref.	View	Finish	1-5	6-10	11-24	25-99	100+		
110810	Par 1/4" v 1/4" 12 ft	HA16		Non-Buffed Non-Brushed	13.28	12.75	12.48	12.22	11.69		
110010	Bar, 1/4" x 1/4", 12 ft.	ПАТО	>	Buffed or Brushed	17.24	16.55	16.21	15.86	15.17		
110812			<b>√</b>	Non-Buffed Non-Brushed	123.74	118.79	116.32	113.84	108.89		
110012	"J" Channel, 1.378" x 2.165", 12 ft.		, , , , , , , , , , , , , , , , , , ,	Buffed or Brushed	151.15	145.10	142.08	139.06	133.01		
440042			V >	Non-Buffed Non-Brushed	35.37	33.96	33.25	32.54	31.13		
110813	Door Pull, Extended Grip, 12 ft.		> [2]	Buffed or Brushed	45.99	44.15	43.23	42.31	40.47		
110842	Flutad Trim 12 ft		√	Non-Buffed Non-Brushed	57.82	55.64	54.46	53.47	32.55		
110842	Fluted Trim, 12 ft.		ಬರಬ	Buffed or Brushed	67.80	65.23	63.95	62.66	41.73		
110844	Angle, 4.0" x 1/2" x 1/16", 12 ft.	НА3	>	Non-Buffed Non-Brushed	51.53	49.47	48.44	47.41	45.35		
110844			٨	Buffed or Brushed	62.55	60.05	58.80	57.55	55.04		
110853	Post, Fluted, 12 ft.			Non-Buffed Non-Brushed	55.61	53.39	52.27	51.16	48.94		
110633				Buffed or Brushed	67.64	64.93	63.58	62.23	59.52		
110854	Post, Single Groove, 12 ft.			Non-Buffed Non-Brushed	61.68	59.21	57.98	56.75	54.28		
110054			W	Buffed or Brushed	73.61	70.67	69.19	67.72	64.78		
110855	Post, Double Groove, 12 ft.		$\widehat{\mathbf{M}}$	Non-Buffed Non-Brushed	67.04	64.36	63.02	61.68	59.00		
			<b>3</b>	Buffed or Brushed	78.99	75.83	74.25	72.67	69.51		
110863	Tube, Round, 1-1/4" dia x 1/16", 12	HA29		Non-Buffed Non-Brushed	34.45	33.07	32.38	31.69	30.32		
	ft.			Buffed or Brushed	41.98	40.30	39.46	38.62	36.94		
110866	Angle, 1.380" x 1.00" x .157", 12 ft.	HA4	>	Non-Buffed Non-Brushed	46.78	44.91	43.97	43.04	41.17		
	, ,		<u> </u>	Buffed or Brushed	57.29	55.00	53.85	52.71	50.42		
110926	Bar, Square, 1-1/2" , 12 ft.	HA16		Non-Buffed Non-Brushed	286.39	274.93	269.21	263.48	252.02		
140050	Tube Square 4.4/4" v. 00" 43.5	шлэл	√ .	Non-Buffed Non-Brushed	82.05	78.77	77.13	75.49	72.20		
110950	Tube, Square, 1-1/4" x .09", 12 ft.	HA30	7	Buffed or Brushed	93.80	90.05	88.17	86.30	82.54		

		Cat.			Discount Quantity Pricing				
Part Number	Description	Page Ref.	View	Finish	1-5	6-10	11-24	25-99	100+
440054	Dags Bull 4 (4" Class 42 ft		√	Non-Buffed Non-Brushed	37.32	35.83	35.08	34.33	32.84
110951	Door Pull, 1/4" Glass, 12 ft.		<u> </u>	Buffed or Brushed	49.18	47.21	46.23	45.25	43.28
440050	2/4" - 2/9" - 4/9" Ta - 42.55	11427		Non-Buffed Non-Brushed	18.48	17.74	17.37	17.00	16.26
110959	3/4" x 3/8" x1/8" Tee, 12 ft.	HA27	7	Buffed or Brushed	30.45	29.23	28.62	28.01	26.80
110962	Channel 5/9" V 1 7/9" 10 ft	HA11	\ \ \ \ \ \ \ \ \ \ \ \ \ \ \ \ \ \ \	Non-Buffed Non-Brushed	79.75	76.76	75.27	73.77	43.86
110962	Channel, 5/8" X 1-7/8", 10 ft.	ПАП	7 2	Buffed or Brushed	88.82	85.47	83.79	82.12	52.21
110963	Angle, 4-1/2" x 2", 12 ft.	HA4	√   1	Non-Buffed Non-Brushed	103.74	99.59	97.52	95.44	91.29
110703	Angle, 4-1/2 x 2 , 12 rt.	TIA4	\	Buffed or Brushed	121.15	116.30	113.88	111.46	106.61
110065	Angle, 1.27" x .512", 12 ft.	HA4	-	Non-Buffed Non-Brushed	25.16	24.21	23.73	23.25	22.29
110965			<i>N</i>	Buffed or Brushed	28.72	27.62	27.07	26.52	25.42
440077	Angle, .787" x .512", 12 ft.	HA3	>	Non-Buffed Non-Brushed	17.80	17.13	16.79	16.45	15.77
110966	Aligie, .707 X .312 , 12 It.	111.5	^	Buffed or Brushed	20.17	19.40	19.02	18.63	17.86
110975	Tee, 1-1/4" x 1.00" x 1/8", 12 ft.	HA28		Non-Buffed Non-Brushed	39.98	38.38	37.58	36.78	35.18
110773				Buffed or Brushed	42.66	40.95	40.10	39.25	37.54
110981	Channel, 3/4" x 1/2" x .125", 12 ft.	HA11		Non-Buffed Non-Brushed	25.45	24.43	23.92	23.41	22.40
	Channel, 1-1/2" x 1-1/2" x 1/8", 12		7 2	Non-Buffed Non-Brushed	70.12	67.32	65.91	64.51	61.71
110984	ft.	HA11	<u>^</u>	Buffed or Brushed	73.17	70.24	68.78	67.32	64.39
440004	Angle, 2" x 2-3/4" x 1/8",	114.4	7	Non-Buffed Non-Brushed	74.14	71.17	69.69	68.21	65.24
110986	12 ft.	HA4	<u> </u>	Buffed or Brushed	81.44	78.18	76.55	74.92	71.67
140007	7" v 1 /14" Tring Shrin 12 ft	UAAA	V	Non-Buffed Non-Brushed	68.35	65.62	64.25	62.88	60.15
110987	7" x 1/16" Trim Strip, 12 ft.	HA16		Buffed or Brushed	88.14	84.61	82.85	81.09	77.56

		Cat.			Discount Quantity Pricing				
Part Number	Description	Page Ref.	View	Finish	1-5	6-10	11-24	25-99	100+
110993	Trim, Outside Corner, 90°, 12 ft.	HA33	$\Box$	Non-Buffed Non-Brushed	28.78	27.63	27.05	26.48	25.33
110773	Trini, Outside Corner, 70 , 12 ft.	TIASS	1	Buffed or Brushed	33.93	32.57	31.89	31.22	29.86
110994	1/2" x 1" x .125" Angle, 12 ft.	HA4	>	Non-Buffed Non-Brushed	23.86	22.91	22.43	21.95	21.00
110771	172 XT X.123 Aligie, 1216.	1121	٨	Buffed or Brushed	27.98	26.86	26.30	25.74	24.62
110995	2" x 7/8" Tee, 12 ft.	HA27		Non-Buffed Non-Brushed	47.70	45.79	44.84	43.88	41.98
110773	2 x 770 fee, 121t.	TIAL!	^	Buffed or Brushed	55.27	53.06	51.95	50.85	48.64
110996	1-1/8" x 1-1/8" x 1/8" Angle, 12 ft.	HA3	7	Non-Buffed Non-Brushed	35.31	33.90	33.19	32.49	31.07
110770	1-1/0 x 1-1/0 x 1/0 Aligle, 12 lt.	ПАЗ	^	Buffed or Brushed	40.46	38.84	38.03	37.22	35.60
110997	7/8" x 7/8" x .125" Angle, 12 ft.	HA4	7	Non-Buffed Non-Brushed	27.33	26.24	25.69	25.14	24.05
110777			<u></u>	Buffed or Brushed	30.18	28.97	28.37	27.77	26.56
111007	2"x8" WallMaker Sill, 12 ft.	G11		Non-Buffed Non-Brushed	425.47	408.45	399.94	391.43	374.41
			7	Buffed or Brushed	455.51	437.29	428.18	419.07	400.85
111010	1"x1-3/4" WallMaker Header w/	G7		Non-Buffed Non-Brushed	54.00	51.84	50.76	49.68	47.52
111010	groove, 12 ft.	HA11		Buffed or Brushed	61.62	59.16	57.92	56.69	54.23
111011	2-1/2"x8" WallMaker Sill,	G13		Non-Buffed Non-Brushed	494.03	474.27	464.39	454.51	434.75
	12 ft.	0.3		Buffed or Brushed	523.67	502.72	492.25	481.78	460.83
111012	1"x2" WallMaker Flanged Header w/	G8		Non-Buffed Non-Brushed	82.04	78.76	77.12	75.48	72.20
111012	groove, 12 ft.	HA11	7 4	Buffed or Brushed	94.67	90.88	88.99	87.10	83.31
111013	1"x2" WallMaker Header w/ groove,	G8		Non-Buffed Non-Brushed	55.89	53.65	52.54	51.42	49.18
	12 ft.	HA11		Buffed or Brushed	76.64	73.57	72.04	70.51	67.44
111014	2-1/2"x6" WallMaker Sill,	G13		Non-Buffed Non-Brushed	400.37	384.36	376.35	368.34	352.33
111014	12 ft.		7	Buffed or Brushed	408.59	392.25	384.07	375.90	359.56

		Cat.			Discount Quantity Pricing				
Part Number	Description	Page Ref.	View	Finish	1-5	6-10	11-24	25-99	100+
111015	2-1/2"x4" WallMaker Sill,		√ √ 	Non-Buffed Non-Brushed	263.93	253.37	248.09	242.82	232.26
111015	12 ft.	G12		Buffed or Brushed	290.30	278.69	272.88	267.08	255.46
111019	5/8" O.D. Tube, .063" thick, 12 ft.	HA29		Non-Buffed Non-Brushed	27.99	26.93	26.40	25.87	24.81
111018	576 O.D. Tube, 1063 UTICK, 12 TC.	ПАZ9		Buffed or Brushed	32.09	30.87	30.26	29.64	28.42
444022	Death Oran Call Days 42 ft		>   -   -   -   -   -   -   -   -   -	Non-Buffed Non-Brushed	75.15	72.14	70.64	69.14	66.13
111022	Post, Open Sell Rear, 12 ft.		\\\	Buffed or Brushed	91.01	87.37	85.55	83.73	80.09
444022			7	Non-Buffed Non-Brushed	91.22	87.57	85.75	83.92	80.27
111023	Post, Open Sell Front, 12 ft.		<u> </u>	Buffed or Brushed	106.24	101.99	99.87	97.74	93.49
	3-7/8" x 1/8" " Bar, 12 ft. (.145 crown)	HA16	√	Non-Buffed Non-Brushed	72.70	69.79	68.34	66.88	63.98
111024			· ·	Buffed or Brushed	79.18	76.01	74.43	72.85	69.68
444005	1-1/4" x 3/16" Flat Bar, 12 ft.	HA16	√	Non-Buffed Non-Brushed	31.04	29.80	29.18	28.56	27.32
111025			7	Buffed or Brushed	36.06	34.62	33.90	33.18	31.73
111026	27/01/ 4/01/ 2	8-7/8" x 1/8", Rectangle Bar, 12 ft. HA16	<b>V</b>	Non-Buffed Non-Brushed	72.01	69.13	67.69	66.25	63.37
111020	3-770 X 170 , Nectargle Bai, 12 ft.	HATO		Buffed or Brushed	75.91	72.87	71.36	69.84	66.80
111027	1" x 1/2" x 1/8" T-Shape, 12 ft.	HA28	√ > □ = <	Non-Buffed Non-Brushed	23.32	22.39	21.92	21.45	20.52
111027	1 × 1/2 × 1/0 1-3παρε, 12 π.	TIAZO	\$	Buffed or Brushed	28.73	27.58	27.01	26.43	25.28
444000	1.2 (0) 1.4 (0) 1.5 (1.4.6)		√ √ √	Non-Buffed Non-Brushed	28.98	27.82	27.24	26.66	25.50
111028	1-3/8" x 1/2" x 1/8" T-Shape, 12 ft.	HA28		Buffed or Brushed	37.76	36.25	35.49	34.74	33.23
111029	1-1/4" x 1/8" Flat Bar, 12 ft.	HA16		Non-Buffed Non-Brushed	24.33	23.36	22.87	22.38	21.41
111027	1 1/4 X 1/0 Flat Bal, 12 It.	TIATO	> <	Buffed or Brushed	29.35	28.18	27.59	27.00	25.83
111022	4" v 1 / 4"   I Channel   42 ft	UA40	> [	Non-Buffed Non-Brushed	14.91	14.31	14.02	13.72	13.12
111033	1" x 1/4" U-Channel, 12 ft.	HA10		Buffed or Brushed	21.16	20.31	19.89	19.47	18.62

		Cat.				Discount	Quantity	/ Pricing	
Part Number	Description	Page Ref.	View	Finish	1-5	6-10	11-24	25-99	100+
111024	11/16" x 11/16" x 3/32"	ШАЛ	√ ■<	Non-Buffed Non-Brushed	16.81	16.14	15.80	15.47	14.79
111034	Angle, 12 ft.	HA4	7	Buffed or Brushed	26.29	25.24	24.71	24.19	23.14
444025	1-3/16" x 1-3/16" x 3/32"	114.4	√ >	Non-Buffed Non-Brushed	31.97	30.69	30.05	29.41	28.13
111035	Angle with 3/4" Return, 12 ft.	HA4	~ √	Buffed or Brushed	46.64	44.77	43.84	42.91	41.04
111036	1.594" x 0.719" x 3/32" Tee, 12 ft.	HA28	√ >	Non-Buffed Non-Brushed	34.52	33.14	32.45	31.76	30.38
111030	1.371 × 0.717 × 3732 (cc, 121).	TIAZO	\ \ \ \ \ \ \ \ \ \ \ \ \ \ \ \ \ \ \	Buffed or Brushed	42.03	40.35	39.51	38.67	36.99
444027	2 (22   0 50 4   D + 42 6	11446	<b>√</b>	Non-Buffed Non-Brushed	13.55	13.01	12.74	12.47	11.92
111037	3/32" x 0.594" Bar, 12 ft.	HA16	>	Buffed or Brushed	23.04	22.12	21.66	21.20	20.28
111038	6.45" x 1/2" Bar, 12 ft.	HA16	<b>√</b>	Non-Buffed Non-Brushed	412.20	395.71	387.47	379.22	362.74
111036	0.43 X 1/2 Bai, 12 It.	TIATO	7	Buffed or Brushed	429.78	412.59	403.99	395.40	378.21
111039	E 1/4" x 2 1/4" x 1/9" Anglo 12 ft	HA4	1	Non-Buffed Non-Brushed	106.79	102.52	100.38	98.25	93.98
111039	5-1/4" x 2-1/4" x 1/8" Angle, 12 ft.	ПА4		Buffed or Brushed	125.96	120.92	118.40	115.88	110.84
111040	1-3/4" x 1/2" Bar, 12 ft.	HA16	V	Non-Buffed Non-Brushed	113.54	109.00	106.73	104.46	99.92
111040	1-5/4 X 1/2 bai, 12 it.	ПАТО	7	Buffed or Brushed	128.56	123.42	120.85	118.28	113.13
111046	3/8" x 3/8" Square Bar with 0.110"	HA30	7	Non-Buffed Non-Brushed	21.96	21.08	20.64	20.20	19.32
111040	dia hole, 12 ft.	ПАЗО	<i>^</i>	Buffed or Brushed	29.40	28.22	27.64	27.05	25.87
111048	Door Pull 1 1/2" v 2/4" 12 ft		√	Non-Buffed Non-Brushed	48.95	47.11	46.20	45.28	28.99
111046	Door Pull, 1-1/2" x 3/4", 12 ft.		> 1 7 7 2 C	Buffed or Brushed	62.38	60.01	58.82	57.64	41.35
111050	5" x 1/8", Rectangle Bar,	HA16	V	Non-Buffed Non-Brushed	91.93	88.25	86.41	84.58	80.90
111030	12 ft.	IIAIO		Buffed or Brushed	95.82	91.99	90.07	88.15	84.32
111051	5-3/4" x 1/8" Rectangle Bar, 12 ft.	HA16	<b>√</b>	Non-Buffed Non-Brushed	103.86	99.71	97.63	95.55	91.40
	2 2			Buffed or Brushed	107.77	103.46	101.30	99.15	94.84

		Cat.				Discount	Quantity	/ Pricing	
Part Number	Description	Page Ref.	View	Finish	1-5	6-10	11-24	25-99	100+
111053	Channel, Hat Header,	HA10		Non-Buffed Non-Brushed	41.23	39.58	38.76	37.93	36.28
111053	1-1/2" x 5/8", 12 ft.	ПАТО	\ \ \ \ \ \ \ \ \ \ \ \ \ \ \ \ \ \ \	Buffed or Brushed	50.94	48.90	47.88	46.86	44.83
111058	Tubo Post 4" v 2/4" v 1/9" 12 ft	HA30		Non-Buffed Non-Brushed	56.02	53.78	52.66	51.54	49.30
111036	Tube, Rect. 1" x 3/4" x 1/8", 12 ft.	ПАЗО		Buffed or Brushed	63.42	60.88	59.61	58.35	55.81
111059	Pod 343 Dia 43 ft	HA29		Non-Buffed Non-Brushed	14.30	13.73	13.44	13.16	12.58
111059	Rod, .312 Dia., 12 ft.	HAZ9		Buffed or Brushed	21.60	20.74	20.30	19.87	19.01
111000	Dans Dull 2 4/2" . 2/4" 42 ft		_ √	Non-Buffed Non-Brushed	46.22	44.37	43.45	42.52	40.67
111060	Door Pull, 2-1/2" x 3/4", 12 ft.		7 < 1 > 1	Buffed or Brushed	60.29	57.88	56.67	55.47	53.06
1110/1	Day 2.4/2" 070" 42.6	11446	V	Non-Buffed Non-Brushed	30.57	29.35	28.74	28.12	26.90
111061	Bar, 2-1/2" x .070", 12 ft.	HA16		Buffed or Brushed	34.50	33.12	32.43	31.74	30.36
111000			√ 	Non-Buffed Non-Brushed	41.04	39.40	38.58	37.76	36.12
111062	Angle, 1" x 1" x 1/4", 12 ft.	HA3	>	Buffed or Brushed	48.36	46.43	45.46	44.49	42.56
111068	Molding Y, 1" x 1" x 1", 12 ft.	F14		Non-Buffed Non-Brushed	53.00	50.88	49.82	48.76	46.64
111000	Motuling 1, 1 X 1 X 1 , 12 1t.	1 14		Buffed or Brushed	60.24	57.83	56.63	55.42	53.01
111071	Angle, 1-1/4" x 1-1/4" x 1/8", 12 ft.	HA3	>	Non-Buffed Non-Brushed	36.80	35.33	34.59	33.86	32.38
111071	Angle, 1-1/4 x 1-1/4 x 1/0 , 12 lt.	ПАЗ	<u></u>	Buffed or Brushed	47.25	45.36	44.42	43.47	41.58
444072	Channel, 1" X 1-1/2" with Groove,	11140	7	Non-Buffed Non-Brushed	63.17	60.64	59.38	58.12	55.59
111072	12 ft.	HA10	!!	Buffed or Brushed	70.45	67.63	66.22	64.81	62.00
444072	Page 2 4 /2" at 4 /2" 42 %	11444	<b>→</b> ,	Non-Buffed Non-Brushed	152.03	145.95	142.91	139.87	133.79
111073	Bar, 2-1/2" x 1/2", 12 ft.	HA16	\ \ \ \ \ \ \ \ \ \ \ \ \ \ \ \ \ \ \	Buffed or Brushed	166.08	159.44	156.12	152.79	146.15
111077	Angle, 1-1/2" x 1/2" x 1/8", 12 ft.		7	Non-Buffed Non-Brushed	35.24	33.83	33.13	32.42	31.01
1110//	Angie, 1-1/2 x 1/2 x 1/0 , 12 ll.		^	Buffed or Brushed	42.55	40.85	40.00	39.15	37.44

		Cat.				Discount	nt Quantity Pricing			
Part Number	Description	Page Ref.	View	Finish	1-5	6-10	11-24	25-99	100+	
444070	D D	11146	7	Non-Buffed Non-Brushed	117.16	112.47	110.13	107.79	103.10	
111078	Bar, Rectangle 1-1/4" x 3/4", 12 ft.	HA16		Buffed or Brushed	131.21	125.96	123.34	120.71	115.46	
			√ 	Non-Buffed Non-Brushed	87.42	83.92	82.17	80.43	76.93	
111082	Edge Moulding, .563 Column, 12 ft.			Buffed or Brushed	94.65	90.86	88.97	87.08	83.29	
111083	Tube, Square 1-1/2" x 1-1/2" x .120,	HA30	1	Non-Buffed Non-Brushed	93.33	89.60	87.73	85.86	82.13	
111063	12 ft.	ПАЗО	<u></u>	Buffed or Brushed	107.36	103.07	100.92	98.77	94.48	
		НА	, V	Non-Buffed Non-Brushed	72.48	69.58	68.13	66.68	63.78	
111085	Angle, 2" x 1", Unequal Walls, 12 ft.		7 2	Buffed or Brushed	80.51	77.29	75.68	74.07	70.85	
111000	Channel, 1-1/4" x 2", with Groove,	G7	П	Non-Buffed Non-Brushed	60.10	57.70	56.49	55.29	52.89	
111089	12 ft. (End cap Part number 412456)	HA10	7 <	Buffed or Brushed	82.62	79.32	77.66	76.01	72.71	
111091	Channel, 1-1/4" x 1", 12 ft.	G8	7	Non-Buffed Non-Brushed	38.33	36.80	36.03	35.26	33.73	
111071	(End cap Part number 412457)	HA10		Buffed or Brushed	51.08	49.04	48.02	46.99	44.95	
111094	Angle 2" v 4" v 4/0" 42 ft	1144	7	Non-Buffed Non-Brushed	49.74	47.75	46.76	45.76	43.77	
111094	Angle, 2" x 1" x 1/8", 12 ft.	HA4	,	Buffed or Brushed	56.21	53.96	52.84	51.71	49.46	
			V	Non-Buffed Non-Brushed	33.93	32.57	31.89	31.22	29.86	
111095	Flat Bar, 2" x 1/8", 12 ft.	HA16	<i>N</i>	Buffed or Brushed	40.02	38.42	37.62	36.82	35.22	
44400=	A	111.6	7	Non-Buffed Non-Brushed	98.03	94.11	92.15	90.19	86.27	
111097	Angle, 2" x 4" x 1/8", 12 ft.	HA4	<u> </u>	Buffed or Brushed	110.12	105.72	103.51	101.31	96.91	

		Cat.				Discount	Quantity	/ Pricing	
Part Number	Description	Page Ref.	View	Finish	1-5	6-10	11-24	25-99	100+
444000	I Channel 2" v 4" v 2" 42 ft			Non-Buffed Non-Brushed	87.75	84.24	82.49	80.73	77.22
111098	J-Channel, 2" x 1" x 3", 12 ft.		>	Buffed or Brushed	100.82	96.79	94.77	92.75	88.72
444403	5 2 001	1710	V	Non-Buffed Non-Brushed	53.81	51.66	50.58	49.51	47.35
111103	Samsara, 3.99" x .722", 12 ft.	AT19		Buffed or Brushed	62.09	59.61	58.36	57.12	54.64
44404	F	4740	1 1 1 1	Non-Buffed Non-Brushed	58.63	56.28	55.11	53.94	51.59
111104	Equalizer, 3.99" x .723", 12 ft.	AT19	5	Buffed or Brushed	66.93	64.25	62.91	61.58	58.90
			* * * *	Non-Buffed Non-Brushed	82.30	79.01	77.36	75.72	72.42
111107	Gamma, 3.99" x .972", 12 ft.	AT20	Типир	Buffed or Brushed	90.60	86.98	85.16	83.35	79.73
444400				Non-Buffed Non-Brushed	24.26	23.29	22.80	22.32	21.35
111108	Angle, 3/4" x 3/4" x 1/8", 12 ft.			Buffed or Brushed	28.58	27.44	27.16	26.29	25.15
119001	3/16" Black Vinyl Glazing Tape, (comes in 250 ft. coil)	HA36		Black Vinyl	.29/ft.	.28/ft.	.27/ft.	.27/ft.	.26/ft.
119003-01	7/32" Black Vinyl Glazing Tape (comes in 250 ft. coil)	HA36		Black Vinyl	.17/ft.	.16/ft.	.16/ft.	.16/ft.	.15/ft.
119003-02	7/32" Grey Vinyl Glazing Tape (comes in 250 ft. coil)	HA36		Grey Vinyl	.18/ft.	.17/ft.	.17/ft.	.17/ft.	.16/ft.
119004	1/4" Black Vinyl Glazing Tape (comes in 250 ft. coil)	HA36 RD15 FM15		Black Vinyl	.26/ft.	.25/ft.	.24/ft.	.24/ft.	.23/ft.
119006	Black Vinyl Track Slide Insert, 12 ft. (used with 110035)	FM15		Black Vinyl	13.09	13.34	13.07	12.79	12.23
119045-01	Glazing, 196.85 inches (5m)				78.00	74.88	73.32	71.76	68.64
119029	Vinyl Bumper - Natural Color 6 ft.	SC15		Natural Color	12.48	11.98	11.73	11.48	10.98

		Cat.				Discount	Quantity	y Pricing	
Part Number	Description	Page Ref.	View	Finish	1-5	6-10	11-24	25-99	100+
420047	Division Don 42 ft		√ √	Non-Buffed Non-Brushed	9.90	9.50	9.31	9.11	8.71
120016	Division Bar, 12 ft.		<u> </u>	Buffed or Brushed	12.41	11.91	11.67	11.42	10.92
120029	Fixed Mirror Frame, 12 ft.	FM11		Non-Buffed Non-Brushed	37.93	36.41	35.65	34.90	33.38
120027	Tixed mirror Traille, 12 ft.	174(11	7 [	Buffed or Brushed	49.14	47.17	46.19	45.21	43.24
120030	Tri-Vue Frame, 137"	FM11		Non-Buffed Non-Brushed	45.37	43.56	42.65	41.74	39.93
120030	in vac riame, 137		> [4]	Buffed or Brushed	56.58	54.32	53.19	52.05	49.79
120031	Top Hanger, 124"	FM11		Non-Buffed Non-Brushed	20.36	19.55	19.14	18.73	17.92
120032	Lower Hanger, 124"	FM11		Non-Buffed Non-Brushed	17.33	16.64	16.29	15.94	15.25
120034	Panel Trim, 132"	FM11		Non-Buffed Non-Brushed	16.23	15.58	15.26	14.93	14.28
120034	Panet IIIII, 132	FMII		Buffed or Brushed	22.98	22.06	21.60	21.14	20.22
120041	5/16" J Molding Without Holes, 12	FM15	√ √ √	Non-Buffed Non-Brushed	11.76	11.29	11.05	10.82	10.35
120041	ft. (see 420068 - with holes)	FMID		Buffed or Brushed	17.00	16.32	15.98	15.64	14.96
120050	Mirror Frame, 12 ft.	FM14	> [	Buffed or Brushed	37.64	36.13	35.38	34.63	33.12
120052	Mount Bracket, 12 ft.	FM14		Non-Buffed Non-Brushed	11.38	10.92	10.70	10.47	10.01
120054	Mirror Frame, 12 ft.	FM14	7	Buffed or Brushed	27.53	26.43	25.88	25.33	24.23
120055	5/8" J Molding Without Holes, 12 ft.	FM15	√ 	Non-Buffed Non-Brushed	15.70	15.07	14.76	14.44	13.82
120055	(420107 with holes)	FWID		Buffed or Brushed	20.04	19.24	18.84	18.44	17.64
120057	Mirror Molding, 12 ft.	FM15		Non-Buffed Non-Brushed	12.73	12.22	11.97	11.71	11.20
	(420108 with holes)			Buffed or Brushed	16.76	16.09	15.75	15.42	14.75
120058	Column Edge Molding, 12 ft.	FM15		Non-Buffed Non-Brushed	35.82	34.39	33.67	32.95	31.52
				Buffed or Brushed	53.74	51.59	50.52	49.44	47.29

		Cat.				Discount	Quantity	/ Pricing	
Part Number	Description	Page Ref.	View	Finish	1-5	6-10	11-24	25-99	100+
120050		FM14	<b>√</b>	Non-Buffed Non-Brushed	9.60	9.22	9.02	8.83	8.45
120059	5/16" x 5/8" Mirror Trim Angle, 12 ft.	HA3	7	Buffed or Brushed	15.37	14.76	14.45	14.14	13.53
120061	Mirror Divider Trim without holes,	FM15		Non-Buffed Non-Brushed	19.39	18.61	18.23	17.84	17.06
120001	12 ft. (420109 with holes)	FMIS	^	Buffed or Brushed	23.64	22.69	22.22	21.75	20.80
120062	45° Trim Mirror, 12 ft.			Non-Buffed Non-Brushed	20.66	19.83	19.42	19.01	18.18
120002	43 Hilli Millol, 12 IC.	FM17	<u> </u>	Buffed or Brushed	25.58	24.56	24.05	23.53	22.51
120063	Column Corner without Slots, 150"	FM16		Non-Buffed Non-Brushed	49.89	47.89	46.90	45.90	43.90
120063	(420110 with slots)	FMIO	<i>P</i>	Buffed or Brushed	57.22	54.93	53.79	52.64	50.35
42007.4	1-1/2" Radius Column Corner,	FILL	-/_	Non-Buffed Non-Brushed	61.00	58.56	57.34	56.12	53.68
120064	12 ft.	FM16		Buffed or Brushed	62.52	60.02	58.77	57.52	55.02
400045	90° Column Mirror Trim,			Non-Buffed Non-Brushed	42.27	40.58	39.73	38.89	37.20
120065	12 ft.	FM17	>	Buffed or Brushed	51.21	49.16	48.14	47.11	45.06
100011				Non-Buffed Non-Brushed	33.96	32.60	31.92	31.24	29.88
120066	135° Column Trim, 12 ft.	FM17		Buffed or Brushed	51.20	49.15	48.13	47.10	45.06
120067	Outside Corner Molding, 12 ft.	FM17		Non-Buffed Non-Brushed	35.92	34.48	33.76	33.05	31.61
400070				Non-Buffed Non-Brushed	39.20	37.63	36.85	36.06	34.50
120070	Tri-Vue Wing Horizontal, 137"	FM11	>	Buffed or Brushed	48.80	46.85	45.87	44.90	42.94
120086	Angle 3" v 1/2" 12 ft	HA4	7	Non-Buffed Non-Brushed	61.82	59.35	58.11	56.87	54.40
120000	Angle, 3" x 1/2", 12 ft.	П <del>А4</del>	<u></u>	Buffed or Brushed	72.58	69.68	68.23	66.77	63.87
129006	Gray Plastic Glazing Clip, 12 ft.	FM16	P	Non-Buffed Non-Brushed	13.73	13.18	12.91	12.63	12.08

		Cat.				Discount	Quantity	/ Pricing	
Part Number	Description	Page Ref.	View	Finish	1-5	6-10	11-24	25-99	100+
130022	Header, Door Wardrobe, 12 ft.	RD17	7	Non-Buffed Non-Brushed	80.33	77.12	75.51	73.90	70.69
130022	neader, boor wardrobe, 12 ft.	KD17		Buffed or Brushed	94.43	90.65	88.76	86.88	83.10
130023	Threshold, Wardrobe Door, 12 ft.	RD17	Π_ΛΛ_Π	Non-Buffed Non-Brushed	44.36	42.59	41.70	40.81	39.04
120024	Top Pail Wardrobe Door 12 ft		.لما.	Non-Buffed Non-Brushed	26.78	25.71	25.17	24.64	23.57
130024	Top Rail, Wardrobe Door, 12 ft.		<b>*[]</b>	Buffed or Brushed	34.08	32.72	32.04	31.35	29.99
420025	Data and Brill Westerlands David 42 G		<del>િક</del> ્	Non-Buffed Non-Brushed	50.28	48.27	47.26	46.26	44.25
130025	Bottom Rail, Wardrobe Door, 12 ft.			Buffed or Brushed	57.61	55.31	54.15	53.00	50.70
420027	Skille Wandacke Deep 70"	DD47	>	Non-Buffed Non-Brushed	18.63	17.88	17.51	17.14	16.39
130026	Stile, Wardrobe Door, 79"	RD17	57	Buffed or Brushed	29.40	28.22	27.64	27.05	25.87
42000=			7 12	Non-Buffed Non-Brushed	48.61	46.67	45.69	44.72	42.78
130027	Stile, Wardrobe Door, 106"	RD17	57	Buffed or Brushed	70.10	67.30	65.89	64.49	61.69
420020	Stille Westerland David OF!	DD47	7 2	Non-Buffed Non-Brushed	22.85	21.94	21.48	21.02	20.11
130028	Stile, Wardrobe Door, 95"	RD17	57	Buffed or Brushed	33.04	31.72	31.06	30.40	29.08
139007	1/4" Black Vinyl Glazing, (comes in 500/ft. roll)	RD17		Black Vinyl	.21/ft.	.21/ft.	.21/ft.	.21/ft.	.21/ft.
150012	2 1/9" v E/44" Ctrip 9 ft	HA16	_ √	Non-Buffed Non-Brushed	36.35	34.90	34.17	33.44	31.99
130012	3-1/8" x 5/64" Strip, 8 ft.	ПАТО	Λ.	Buffed or Brushed	51.60	49.54	48.50	47.47	45.41
150014	1-1/2" x 3/4" Tubular Bracket	HA27		Non-Buffed Non-Brushed	24.43	23.45	22.96	22.48	21.50
	Endcap, 12 ft.		Λ.	Buffed or Brushed	30.73	29.50	28.89	28.27	27.04
150015	1" x 1/2" Tubular Bracket Hanger,			Non-Buffed Non-Brushed	43.37	41.64	40.77	39.90	38.17
	8 ft.			Buffed or Brushed	62.51	60.01	58.76	57.51	55.01
170008	Wall Jamb Without Holes, 12 ft. (see	HA10		Non-Buffed Non-Brushed	26.20	25.15	24.63	24.10	23.06
	470012 for Wall Jamb with holes)			Buffed or Brushed	34.34	32.97	32.28	31.59	30.22

		Cat.				Discount	Quantity	/ Pricing	
Part Number	Description	Page Ref.	View	Finish	1-5	6-10	11-24	25-99	100+
170009	Header Con. 12 ft	FM3	√	Non-Buffed Non-Brushed	19.65	18.86	18.47	18.08	17.29
170009	Header Cap, 12 ft.	LW2		Buffed or Brushed	27.23	26.14	25.60	25.05	23.96
170011	Corner Post, 7 ft.	FM3	> <b>F</b>	Non-Buffed Non-Brushed	47.83	45.92	44.96	44.00	42.09
170011	comer rost, 7 ft.	TMS	> [M] <	Buffed or Brushed	57.08	54.80	53.66	52.51	50.23
170012	Jamb Header, 12 ft.	FM3	7 1	Non-Buffed Non-Brushed	32.98	31.66	31.00	30.34	29.02
170012	Jamb Headel, 12 IC.	1 ///3		Buffed or Brushed	39.09	37.53	36.74	35.96	34.40
170013	Filler Strip for 170011, 7 ft.	FM3	√	Non-Buffed Non-Brushed	9.81	9.42	9.22	9.03	8.63
170013	The Serip for 170011, 7 fc.	17/13		Buffed or Brushed	12.59	12.09	11.83	11.58	11.08
.======		=	V	Non-Buffed Non-Brushed	10.38	9.96	9.76	9.55	9.13
170013-01	Filler Strip for 170011, 8 ft.	FM3		Buffed or Brushed	13.14	12.61	12.35	12.09	11.56
170012 02	Filler Ctrip for 170014 12 ft	FM3	<b>√</b>	Non-Buffed Non-Brushed	12.92	12.40	12.14	11.89	11.37
170013-02	Filler Strip for 170014, 12 ft.	LWO		Buffed or Brushed	15.36	14.75	14.44	14.13	13.52
170014	Corner Post, 12 ft.	FM3	> <b>F</b>	Non-Buffed Non-Brushed	98.62	94.68	92.70	90.73	86.79
170014	Conner Post, 12 It.	TMS	> [M] <	Buffed or Brushed	109.07	104.71	102.53	100.34	95.98
190055	2/0" O.D. Tubo. 0.100" Thick, 12 ft	цлэо	$\overline{}$	Non-Buffed Non-Brushed	17.40	16.70	16.36	16.01	15.31
180055	3/8" O.D. Tube, 0.100" Thick, 12 ft.	HA29	O	Buffed or Brushed	22.56	21.66	21.21	20.76	19.85
480073	4 4 / 4" To 2 42 6	11420		Non-Buffed Non-Brushed	43.25	41.52	40.66	39.79	38.06
180063	1-1/4" Tee, 12 ft.	HA28		Buffed or Brushed	56.40	54.14	53.02	51.89	49.63
400077		5510	1	Non-Buffed Non-Brushed	33.85	32.50	31.82	31.14	29.79
180077	1-1/4" Enlongated Reflector, 12 ft.	SC18	~	Buffed or Brushed	42.74	41.03	40.18	39.32	37.61
180079	Shell Reflector, 1-1/2" Dia., 12 ft.	SC18		Non-Buffed Non-Brushed	38.70	37.15	36.38	35.60	34.06
1000/9	Shert reflector, 1-1/2 Did., 12 ft.	3010		Buffed or Brushed	44.41	42.63	41.75	40.86	39.08
180107	Shell Reflector, 1" Dia., 12 ft.	SC17		Non-Buffed Non-Brushed	21.39	20.53	20.11	19.68	18.82
130107	Shert refrector, 1 Dia., 12 It.	3017	الح	Buffed or Brushed	30.25	29.04	28.44	27.83	26.62

		Cat.				Discount	Quantity	/ Pricing	
Part Number	Description	Page Ref.	View	Finish	1-5	6-10	11-24	25-99	100+
180117	Shell Reflector, Small, 12 ft.	SC18	7 200	Non-Buffed Non-Brushed	30.20	28.99	28.39	27.78	26.58
160117	Shell Reflector, Small, 12 It.	3010		Buffed or Brushed	34.58	33.20	32.51	31.81	30.43
180118	Shell Reflector Small with Integrated	SC18		Non-Buffed Non-Brushed	36.17	34.72	34.00	33.28	31.83
100116	Tee, 12 ft.	3010		Buffed or Brushed	49.52	47.54	46.55	45.56	43.58
190127	0.448" O.D. Tibo. 0.462" thick, 42.55	HA29	\ \(	Non-Buffed Non-Brushed	14.98	14.38	14.08	13.78	13.18
180127	0.448" O.D. Tube, 0.162" thick, 12 ft.	ПАZ9		Buffed or Brushed	17.82	17.11	16.75	16.39	15.68
490422	Chall Deflector 4" Die 42 ft	5649	1	Non-Buffed Non-Brushed	21.73	20.86	20.43	19.99	19.12
180133	Shell Reflector 1" Dia. 12 ft.	SC18		Buffed or Brushed	28.64	27.49	26.92	26.35	25.20
180139	Shell Reflector, Top Front Frame,	SC18	>   \( \sqrt{1} \)	Non-Buffed Non-Brushed	52.81	50.70	49.64	48.59	46.47
100139	12 ft.	3010		Buffed or Brushed	59.92	57.52	56.32	55.13	52.73
180144	Shell Reflector, 1.3" Dia.	5649	C.	Non-Buffed Non-Brushed	32.86	31.55	30.89	30.23	28.92
100144	12 ft.	SC18		Buffed or Brushed	41.76	40.09	39.25	38.42	36.75
190147	Shell Reflector Teardrop,	SC18	\ \ \ \ \ \ \ \ \ \ \ \ \ \ \ \ \ \ \	Non-Buffed Non-Brushed	54.04	51.88	50.80	49.72	47.56
180147	1.5" Dia., 12 ft.	3010	\[ \frac{\partial \text{2.5}}{\partial \text{2.5}}	Buffed or Brushed	58.40	56.06	54.90	53.73	51.39
180150	Shell Reflector Teardrop,	SC18		Non-Buffed Non-Brushed	55.63	53.40	52.29	51.18	48.95
160150	1.5" Dia., 12 ft.	3010	[	Buffed or Brushed	62.82	60.31	59.05	57.79	55.28
400004	T.b. 4" 4" 42 ft	622	\ \ \ \ \ \ \ \ \ \ \ \ \ \ \ \ \ \ \	Non-Buffed Non-Brushed	32.01	30.73	30.09	29.45	28.17
190001	Tube, 1" x 1", 12 ft.	G23		Buffed or Brushed	36.21	34.76	34.04	33.31	31.86
100003		(22		Non-Buffed Non-Brushed	56.26	54.01	52.88	51.76	49.51
190003	Sq. Tube, 1" X 1" with Flange, 12 ft.	G23	\ \ \ \ \ \ \ \ \ \ \ \ \ \ \ \ \ \ \	Buffed or Brushed	66.35	63.70	62.37	61.04	58.39
190007	Sq. Tube, 1" x 1" with 2 Flanges at	C22	7	Non-Buffed Non-Brushed	50.97	48.93	47.91	46.89	44.85
17000/	180°, 12 ft.	G23		Buffed or Brushed	71.41	68.55	67.13	65.70	62.84

		Cat.				Discount	Quantity	/ Pricing	
Part Number	Description	Page Ref.	View	Finish	1-5	6-10	11-24	25-99	100+
100014	Square 1" with Channel,	C22	√ ->	Non-Buffed Non-Brushed	44.31	42.54	41.65	40.77	38.99
190014	12 ft. (works with end cap 241014)	G23	\(\hlim_{\text{\chi}}\)	Buffed or Brushed	51.13	49.08	48.06	47.04	44.99
190015	Double Square 1" with Channel, 12	G23	\ \ \ \ \ \ \ \ \ \ \ \ \ \ \ \ \ \ \	Non-Buffed Non-Brushed	42.91	41.19	40.34	39.48	37.76
190013	ft. (works with end cap 241015)	G23	<u> </u>	Buffed or Brushed	48.95	46.99	46.01	45.03	43.08
100010	Channel, Single, 1" x 1-1/2", 12 ft.	G23	1	Non-Buffed Non-Brushed	50.16	48.15	47.15	46.15	44.14
190019	(Works with endcap 390031)	G23		Buffed or Brushed	63.60	61.06	59.78	58.51	55.97
40000	Channel, 4-Way, 2" x 2", 12 ft.		>	Non-Buffed Non-Brushed	93.19	89.46	87.60	85.73	82.01
190022	(Works with endcap 241038)	G24	>	Buffed or Brushed	99.85	95.86	93.86	91.86	87.87
400022	Channel, 3-Way, 1-1/2" x 2", 12 ft.	62.4	7 1	Non-Buffed Non-Brushed	74.02	71.06	69.58	68.10	65.14
190023	(Works with endcap 241001)	G24	>	Buffed or Brushed	89.71	86.12	84.33	82.53	78.94
100007	Channel, Double, 1" x 2", 12 ft.	62.4	√ √ 	Non-Buffed Non-Brushed	63.57	61.03	59.76	58.48	55.94
190026	(Works with endcap 241004)	G24		Buffed or Brushed	74.74	71.75	70.26	68.76	65.77
400040	Channel, Double, 1-1/2" x 1-1/2", 12		> \	Non-Buffed Non-Brushed	62.89	60.37	59.12	57.86	55.34
190042	ft. (Works with endcap 241003)			Buffed or Brushed	79.81	76.62	75.02	73.43	70.23
			<b>V</b>	Non-Buffed Non-Brushed	13.54	13.00	12.73	12.46	11.92
190054	Frame, .080" x 1", 8.5 ft.		> &	Buffed or Brushed	17.20	16.51	16.17	15.82	15.14
190056	Back Frame, 1" Print Frame, 8.5 ft.		\(\frac{1}{2} \)	Non-Buffed Non-Brushed	10.98	10.54	10.32	10.10	9.66
190061	Snap Frame, 1-3/8", 8.5 ft.		√ √	Non-Buffed Non-Brushed	18.79	18.04	17.66	17.29	16.54
			> ( )	Buffed or Brushed	23.91	22.95	22.48	22.00	21.04

		Cat.				Discount	Quantity	/ Pricing	
Part Number	Description	Page Ref.	View	Finish	1-5	6-10	11-24	25-99	100+
190093	Back Frame, 1-3/8" PrintFrame, 102"		<u> </u>	Non-Buffed Non-Brushed	25.28	24.27	23.76	23.26	22.25
190128	Channel, .750" x 1.063",		> -	Non-Buffed Non-Brushed	33.29	31.96	31.29	30.63	29.30
170120	12 ft.		<i>^ ^</i>	Buffed or Brushed	48.76	46.81	45.83	44.86	42.91
190129	Double Channel, .750" x 1.378", 12		> -	Non-Buffed Non-Brushed	40.18	38.57	37.77	36.97	35.36
170127	ft.		\ \ \ \ \ \ \ \ \ \ \ \ \ \ \ \ \ \ \	Buffed or Brushed	57.72	55.41	54.26	53.10	50.79
400472	A	1142		Non-Buffed Non-Brushed	28.67	27.52	26.95	26.38	25.23
190172	Angle, 1" x 1" x .125, 12 ft.	HA3	^	Buffed or Brushed	42.90	41.18	40.33	39.47	37.75
211042	Flat Head Machine Screw #6-32 x 3/8" Phil	S15		Zinc Plated Steel	0.05	0.05	0.05	0.05	0.05
217008	Corner Bracket Plate with Screws			Zinc	0.26	0.26	.26	.26	.26
218035	Fender Washer 1-1/2" O.D.	SC29			0.10	0.10	0.10	0.10	0.10
221014	Gray Bumper	FM11 RD15		Gray Rubber	0.30	0.30	0.30	0.30	0.30
221015	Clear Bumper	RD15		Clear Rubber	0.30	0.30	0.30	0.30	0.30
222012	1/8" x 3/16" Rivet			Steel Zinc	0.30	0.30	0.30	0.30	0.30
222023	Cartridge Rivet, 1821-0412		0	Steel	0.15	0.15	0.15	0.15	0.15
222025	Rivet, 1/8 x 0.085-0.135 Stl Zinc		9	Steel	0.10	0.10	0.10	0.10	0.10
224007	1" Piano Hinge without Holes, 8 ft. (see 419020 with holes)	HA34		Non-Buffed Non-Brushed	15.17	14.56	14.26	13.96	13.35
224008	1-1/2" Piano Hinge with Holes, 8 ft.	HA34 S15	@	Non-Buffed Non-Brushed	21.14	20.29	19.87	19.45	18.60

		Cat.				Discount	Quantity	/ Pricing	
Part Number	Description	Page Ref.	View	Finish	1-5	6-10	11-24	25-99	100+
224009	1-1/2" Piano Hinge without Holes, 8 ft.	HA34 S15	Ğ	Non-Buffed Non-Brushed	18.60	17.86	17.48	17.11	16.37
224022	3-1/2" Brushed Nickel Butt Hinge	FM4	8 8 8	Brushed Nickel	15.17	15.17	15.17	15.17	15.17
226010	Felt Tape: 3/4" x 1/16" x 132"	HA36	Felt Tape Available in -01 Grey, -02 Brown and -03 Beige		5.79	5.79	5.79	5.79	5.10
226011	Felt Tape: 1-3/4" x 1/16" x 84"	HA36	Felt Tape Available in -01 Grey and -03 Beige	Felt Tape	9.39	9.39	9.39	9.39	8.26
226012	Felt Tape: 1-3/16" x 1/16" x 84"	HA36	Felt Tape Available in -01 Grey, 02 Brown and -03 Beige	Felt Tape	7.70	7.70	7.70	7.70	6.78
226013	WallMaker Glazing Vinyl, 1/2" (comes in 125ft. per roll)	G4	1	Black Rubber	.50/ft.	.50/ft.	.50/ft.	.50/ft.	.50/ft.
226014	Setting Block, 1/2" x 5/8" x 4"	G5		Black Rubber	0.90	0.90	0.90	0.90	0.90
226015	Setting Block, 1/4" x 5/8" x 4"	G5		Black Rubber	0.55	0.55	0.55	0.55	0.55
226016	WallMaker Glazing Vinyl, 1/4" (comes in 125 ft. roll)	G4	<b>*</b>	Black Rubber	.56/ft.	.56/ft.	.56/ft.	.56/ft.	.56/ft.
226019	Tape, Foam 1/4" x 5/16" x 14 ft.			Grey	1.44/ roll	1.44/ roll	1.44/ roll	1.44/ roll	1.44/ roll
226021	3/8" Glazing Strip	G4	T	Black Rubber	.36/ft.	.36/ft.	.36/ft	.36/ft.	.36/ft.
226022	3/8" Glazing Strip with Hook	G4	7	Black Rubber	.36/ft.	.36/ft.	.36/ft	.36/ft.	.36/ft.
226023	Glass Setting Tape, 100 ft. Roll			Black	.43/ft.	.43/ft.	.43/ft.	.43/ft.	.43/ft.
226024	Outside Rubber Glazing, 1/2" Glass	G4	•	Black Rubber	.31/ft.	.31/ft.	.31/ft.	.31/ft.	.31/ft.
226025	Inside Rubber Glazing, 1/2" Glass	G4	4	Black Rubber	.31/ft.	.31/ft.	.31/ft.	.31/ft.	.31/ft.
226027-01	9/16" x 1/16" Grey Felt, 8 ft.	G8		Grey Felt	8.33	8.33	8.33	8.33	7.33

		Cat.				Discount	Quantity	/ Pricing	
Part Number	Description	Page Ref.	View	Finish	1-5	6-10	11-24	25-99	100+
227025	Suction Cup, 4-1/2" Dia, 80lbs Capacity				8.00	8.00	8.00	8.00	8.00
230028	Receptacle, Grounded	SC32			2.49	2.49	2.49	2.49	2.49
230056	Super Flex Conduit (3/8" I.D.), 250ft roll (No UL Listing / Recognition on conduit) Per Roll	SC31	COCCUINATION	Galvanized Steel	188.13	180.60	176.84	173.08	165.55
230056-01	Super Flex Conduit (3/8" I.D.), (No UL Listing / Recognition on conduit) 7 ft.	SC31	Company	Galvanized Steel	5.46	5.24	5.13	5.02	4.80
230056-02	Super Flex Conduit (3/8" I.D.), (No UL Listing / Recognition on conduit) 4 ft.	SC31	Company	Galvanized Steel	3.01	2.89	2.83	2.77	2.65
230056-04	Super Flex Conduit (3/8" I.D.), (No UL Listing / Recognition on conduit) Per ft.	SC31	Company	Galvanized Steel	.97/ft.	.93/ft.	.91/ft.	.89/ft.	.85/ft.
230085	Switch, Rocker 20A 125-277 VAC	SC32			8.45	8.45	8.45	8.45	8.45
232006	Steel Bracket, 6" Anochrome	SC15 HA26 SH7	<u>Ki</u>	Steel	3.92	3.92	3.92	3.92	3.92
232008	Steel Bracket, 8" Anochrome	SC15 HA26 SH7	<u>Ei</u>	Steel	4.14	4.14	4.14	4.14	4.14
232010	Steel Bracket, 10" Anochrome	SC15 HA26 SH7	<u>Ei</u>	Steel	4.35	4.35	4.35	4.35	4.35
232012	Steel Bracket, 12" Anochrome	SC43 HA26 SH7	<u>ki</u>	Steel	6.26	6.26	6.26	6.26	6.26
232014	Steel Bracket, 14" Anochrome	SC43 HA26 SH7	<u>ki</u>	Steel	7.43	7.43	7.43	7.43	7.43
232016	Steel Bracket, 16" Anochrome	SC43 HA26 SH7	<u>ki</u>	Steel	7.96	7.96	7.96	7.96	7.96
232023	Slotted Steel Standard, 3 ft.	SC16 HA26 SH7	& The state of the	Plated Steel	7.85	7.85	7.85	7.85	7.85
232028	Slotted Steel Standard, 8 ft.	SC16 HA26 SH7	& The state of the	Plated Steel	14.42	14.42	14.42	14.42	14.42
232045	135° Rectangular Glass Clip for 3/8" & 1/2" glass	G20	(a)	Buffed or Brushed	27.61	26.51	25.95	24.85	24.30

		Cat.				Discount	: Quantity	/ Pricing	
Part Number	Description	Page Ref.	View	Finish	1-5	6-10	11-24	25-99	100+
232056	Alu Clip	G23		Cast Zinc	4.51	4.51	4.51	4.51	4.51
241001-01 241001-03	Endcap for 190023, Plastic (01) Black, (03) Grey	G25		Plastic	0.96	0.96	0.96	0.96	0.84
241003-01	Endcap for 190042, Plastic (01) Black			Plastic	0.96	0.96	0.96	0.96	0.84
241004-01 241004-03	Endcap for 190026, Plastic (01) Black, (03) Grey	G25		Plastic	2.00	2.00	2.00	2.00	1.76
241009	Cap for Aluclip (#232056)			Plastic	0.09	0.09	0.09	0.09	0.09
241014-01	Endcap for 190014, Plastic (01) Black	G25		Plastic	0.96	0.96	0.96	0.96	0.84
241015-01 241015-03	Endcap, .995", Square (01) Black, (03) Grey	G25		Plastic	0.96	0.96	0.96	0.96	0.84
241038-01	Endcap for 190022, Plastic (01) Black			Plastic	0.96	0.96	0.96	0.96	0.84
310052	Retaining Ring for 511040			Carbon Spring Steel	0.80	0.77	0.75	0.74	0.70
310079	Ballast Box Cover	SC33		Black	6.64	6.37	6.24	6.11	5.84
310080	Ballast Box Tray	SC32		Galvanized Steel	2.65	2.54	2.49	2.44	2.33
310085	Ballast Box Insert Tray for Double Ballast Box	SC33		Galvanized Steel	6.58	6.32	6.19	6.05	5.79
310124	90° Connector for 230056 (No UL Listing / Recognition on connector)	SC29	00	Black	0.99	0.95	0.93	0.91	0.87
310130	Hinge Pin	S8		Zinc Plated	5.93	5.69	5.57	5.46	5.22

		Cat.				Discount	Quantity	/ Pricing	
Part Number	Description	Page Ref.	View	Finish	1-5	6-10	11-24	25-99	100+
310204	Endcap for 110200	AT8		Buffed or Brushed	11.23	10.78	10.56	10.33	9.88
310205	Endcap for 110201 and 110295	AT8		Buffed or Brushed	10.22	9.81	9.61	9.40	8.99
310206	Endcap for 110202	AT8		Buffed or Brushed	10.99	10.55	10.33	10.11	9.67
310207	Endcap for 110210	AT8		Buffed or Brushed	11.86	11.39	11.15	10.91	10.44
310209	Endcap for 110212	AT8		Buffed or Brushed	11.68	11.21	10.98	10.75	10.28
310210	Endcap for 110214 - RH (LH-310211)	AT14		Buffed or Brushed	17.07	16.39	16.05	15.70	15.02
310211	Endcap for 110214 - LH (RH - 310210)	AT14		Buffed or Brushed	17.07	16.39	16.05	15.70	15.02
310212	Endcap for 110223	AT11		Buffed or Brushed	9.29	8.92	8.73	8.55	8.18
310213	Endcap for 110225	AT11	2221 :: kezz	Buffed or Brushed	11.13	10.68	10.46	10.24	9.79
310214	Endcap for 110226	AT11	222 :: \text{lext}	Buffed or Brushed	12.15	11.66	11.42	11.18	10.69
310215	Endcap for 110227	AT11		Buffed or Brushed	16.23	15.58	15.26	14.93	14.28
310218	Endcap for 110232	AT14		Buffed or Brushed	13.03	12.51	12.25	11.99	11.47
310219	Endcap for 110233	AT14		Buffed or Brushed	22.14	21.25	20.81	20.37	19.48
310227	Endcap for 110244 - LH (RH 310228)	AT14		Buffed or Brushed	17.52	16.82	16.47	16.12	15.42
310228	Endcap for 110244 - RH (LH 310227)	AT14		Buffed or Brushed	17.52	16.82	16.47	16.12	15.42
310229	Endcap for 110245			Buffed or Brushed	11.22	10.77	10.55	10.32	9.87
310233	Endcap for 110260	AT14		Buffed or Brushed	11.41	10.95	10.73	10.50	10.04

		Cat.				Discount	Quantity	/ Pricing	
Part Number	Description	Page Ref.	View	Finish	1-5	6-10	11-24	25-99	100+
310235	Endcap for 110269	AT11		Buffed or Brushed	13.93	13.37	13.09	12.82	12.26
310239	Endcap for 110286 - RH (LH 310242)	AT6		Buffed or Brushed	15.48	14.86	14.55	14.24	13.62
310240	Endcap for 110290 - RH (LH 310243)	AT6		Buffed or Brushed	12.51	12.01	11.76	11.51	11.01
310241	Endcap for 110294	AT11		Buffed or Brushed	22.79	21.88	21.42	20.97	20.06
310242	Endcap for 110286 - LH (RH 310239)	AT6		Buffed or Brushed	15.48	14.86	14.55	14.24	13.62
310243	Endcap for 110290 - LH (RH 310240)	AT6		Buffed or Brushed	12.51	12.01	11.76	11.51	11.01
310244	Endcap for 110299 - RH (LH 310245)	AT6		Buffed or Brushed	13.27	12.74	12.47	12.21	11.68
310245	Endcap for 110299 - LH (RH 310244)	AT6		Buffed or Brushed	13.27	12.74	12.47	12.21	11.68
310249	Endcap for 110310	AT8		Buffed or Brushed	15.18	14.57	14.27	13.97	13.36
310250	Endcap, Rectangular for 110307	AT11		Buffed or Brushed	8.92	8.56	8.38	8.21	7.85
310251	Endcap for 110304	AT9	E#3	Buffed or Brushed	14.27	13.70	13.41	13.13	12.56
310252	Endcap for 110308 - RH (LH 310253)	AT6		Buffed or Brushed	9.85	9.46	9.26	9.06	8.67
310253	Endcap for 110308 - LH (RH 310252)	AT6		Buffed or Brushed	9.85	9.46	9.26	9.06	8.67
310259	Endcap for 110325 - LH (RH 310260)	AT14		Buffed or Brushed	15.57	14.95	14.64	14.32	13.70
310260	Endcap for 110325 - RH (LH 310259)	AT14		Buffed or Brushed	15.57	14.95	14.64	14.32	13.70
310286	Endcap for 110381	AT14		Buffed or Brushed	16.02	15.38	15.06	14.74	14.10
310287	Endcap for 110382 - LH (RH 310288)	AT14		Buffed or Brushed	11.97	11.49	11.25	11.01	10.53

		Cat.				Discount	Quantity	/ Pricing	
Part Number	Description	Page Ref.	View	Finish	1-5	6-10	11-24	25-99	100+
310288	Endcap for 110382 - RH (LH 310287)	AT14		Buffed or Brushed	11.97	11.49	11.25	11.01	10.53
310292	Endcap for 110383 - LH (RH 310293)	AT15		Buffed or Brushed	13.89	13.33	13.06	12.78	12.22
310293	Endcap for 110383 - RH (LH 310292)	AT15		Buffed or Brushed	13.89	13.33	13.06	12.78	12.22
310323	Endcap for 110328	AT8		Buffed or Brushed	6.44	6.18	6.05	5.92	5.67
310324	Endcap for 110432 - LH (RH 310325)			Buffed or Brushed	7.90	7.58	7.43	7.27	6.95
310325	Endcap for 110432 - RH (LH 310324)			Buffed or Brushed	7.90	7.58	7.43	7.27	6.95
310342	WallMaker Vertical Bracket		69	Non-Buffed Non-Brushed	3.22	3.09	3.03	2.96	2.83
310351	1-1/4" Piano Hinge w/Unequal Legs (without holes) 8 ft.	HA34 S15	and the same of th	Non-Buffed Non-Brushed	16.28	15.63	15.30	14.98	14.33
310354-01	90°Corner Bracket	G4	0000	Zinc	29.07	27.91	27.33	26.74	25.58
310354-02	135° Corner Bracket	G4		Zinc	75.00	72.00	70.50	69.00	66.00
310354-03	120° Corner Bracket	G4		Zinc	31.82	30.55	29.91	29.27	28.00
310374	Endcap for 110296 - LH (RH 310375)	AT6		Buffed or Brushed	8.83	8.48	8.30	8.12	7.77
310375	Endcap for 110296 - RH (LH 310374)	AT6		Buffed or Brushed	8.83	8.48	8.30	8.12	7.77
310377	Endcap for 110420 - RH (LH 310378)	AT15		Buffed or Brushed	17.58	16.88	16.53	16.17	15.47
310378	Endcap for 110420 - LH (RH 310377)	AT15		Buffed or Brushed	17.58	16.88	16.53	16.17	15.47
310385	Endcap for 110400 - RH (LH 310386)			Buffed or Brushed	13.23	12.70	12.44	12.17	11.64

		Cat.				Discount	Quantity	/ Pricing	
Part Number	Description	Page Ref.	View	Finish	1-5	6-10	11-24	25-99	100+
310386	Endcap for 110400 - LH (RH 310385)			Buffed or Brushed	13.23	12.70	12.44	12.17	11.64
310395	Endcap for 110267	AT8		Buffed or Brushed	16.49	15.83	15.50	15.17	14.51
310399	Endcap for 110465 - LH (RH 310400)	AT15		Buffed or Brushed	21.86	20.99	20.55	20.11	19.24
310400	Endcap for 110465 - RH (LH 310399)	AT15		Buffed or Brushed	21.86	20.99	20.55	20.11	19.24
310403	Endcap for 110410	AT11		Buffed or Brushed	19.53	18.75	18.36	17.97	17.19
310471	WallMaker Vertical Bracket 4" x 6"				4.42	4.24	4.15	4.07	3.89
310577	Ballast Box Cover	SC33			6.01	5.77	5.65	5.53	5.29
310614	Endcap, Round Threaded			Non-Buffed Non-Brushed	8.33	8.00	7.83	7.66	7.33
310735	Endcap for 110639	AT11		Buffed or Brushed	12.74	12.23	11.98	11.72	11.21
330017-01	Unflocked Top Guide			Black Nylon	0.31	0.30	0.29	0.29	0.27
330017-02	Flocked Top Guide	RD17		Black Nylon	2.86	2.75	2.69	2.63	2.52
370006	SteelCoat Hook	FM4		Zinc	12.60	12.10	11.84	11.59	11.09
370008	Chrome Door Latch	FM4		Satin Chrome	18.89	18.13	17.76	17.38	16.62
370012	Strike Plate	FM4	0 0	Zinc	3.92	3.76	3.68	3.61	3.45
370013	Shoulder Screw			Zinc	0.26	0.25	0.24	0.24	0.23

		Cat.				Discount	Quantity	y Pricing	
Part Number	Description	Page Ref.	View	Finish	1-5	6-10	11-24	25-99	100+
380269	Endcap for 6815xx Series Reflector Assemblies	SS24		Buffed or Brushed	12.01	11.53	11.29	11.05	10.57
380270	LED 1-1/2" Reflector Mount Bracket (180079 Reflector)	SC29			4.94	4.74	4.64	4.54	4.35
380583	Connector	SC29	6		17.68	16.97	16.62	16.27	15.56
380697	Anchor, Rotating Downtube Connector	SC23	6	Non-Buffed Non-Brushed	9.88	9.48	9.29	9.09	8.69
390031-01 390031-03	Endcap for 190019, Plastic (01) Black, (03) Grey"	G25		Plastic	0.53	0.51	0.50	0.49	0.47
391501	Spring, 1-3/8" PrintFrame, 1.410 Dia. SST		Ŏ	Stainless Steel	0.26	0.25	0.24	0.24	0.23
391505	Corner Bracket Plate			Galvanized Steel	1.34	1.29	1.26	1.23	1.18
391527-01	Radius Corner, 1-3/8" PrintFrame			Unfinished Natural Plastic	1.04	1.00	0.98	0.96	0.92
391527-02	Radius Corner, 1-3/8" PrintFrame			Matte Black	1.04	1.00	0.98	0.96	0.92
391527-04	Radius Corner, 1-3/8" PrintFrame,			Brite Silver, Plated	3.37	3.24	3.17	3.10	2.97
391527-05	Radius Corner, 1-3/8" PrintFrame			Gold, Plated	3.37	3.24	3.17	3.10	2.97
391527-06	Radius Corner, 1-3/8" PrintFrame			Matte Silver, Plated	3.37	3.24	3.17	3.10	2.97
391548	Spring, 1" PrintFrame, 0.940 Dia. SST		Ŏ	Stainless Steel	0.26	0.25	0.24	0.24	0.23
391550-04	Radius Corner, 1" PrintFrame			Brite Silver - Plated	3.37	3.24	3.17	3.10	2.97
391550-05	Radius Corner, 1" PrintFrame			Gold - Plated	3.37	3.24	3.17	3.10	2.97
391550-06	Radius Corner, 1" PrintFrame			Matte Silver - Plated	3.37	3.24	3.17	3.10	2.97
391551	Corner Gusset, 1" PrintFrame		0000	Galvanized Steel	1.04	1.00	0.98	0.96	0.92

		Cat.				Discount	: Quantity	/ Pricing	
Part Number	Description	Page Ref.	View	Finish	1-5	6-10	11-24	25-99	100+
391553	Corner Gusset, 1-3/8" PrintFrame			Galvanized Steel	1.56	1.50	1.47	1.44	1.37
391625-01	Square Corner, 1" PrintFrame			Unfinished Natural Plastic	1.04	1.00	0.98	0.96	0.92
391625-02	Square Corner, 1" PrintFrame			Matte Black	1.04	1.00	0.98	0.96	0.92
391625-04	Square Corner, 1" PrintFrame			Brite Silver - Plated	3.12	3.00	2.93	2.87	2.75
391625-05	Square Corner, 1" PrintFrame			Matte Silver - Plated	3.12	3.00	2.93	2.87	2.75
391625-06	Square Corner, 1" PrintFrame			Matte Silver - Plated	3.12	3.00	2.93	2.87	2.75
391625-07	Square Corner, 1" PrintFrame			Gloss Black	1.04	1.00	0.98	0.96	0.92
391997	Slatwall Hanger for PrintFrame				6.88	6.60	6.47	6.33	6.05
410001	2-3/4" Door Pull	HA23	\\frac{1}{2}	Non-Buffed Non-Brushed	5.51	5.29	5.18	5.07	4.85
410001	(110027 - 12 ft.)	HAZS		Buffed or Brushed	6.61	6.35	6.21	6.08	5.82
410002	2-3/4" Door Pull	HA23	W T	Non-Buffed Non-Brushed	5.51	5.29	5.18	5.07	4.85
410002	(110029 - 12 ft.)	ПАСЭ	^	Buffed or Brushed	6.61	6.35	6.21	6.08	5.82
410050	1/2" Downtube 3/8" I.D. (36" length)	SC29	0	Non-Buffed Non-Brushed	5.27	5.06	4.95	4.85	4.64
				Non-Buffed Non-Brushed	18.32	17.59	17.22	16.85	16.12
410099	Showcase Molding with Holes, 12 ft. (without holes 110577)	SC15	7 2	Buffed or Brushed	20.01	19.21	18.81	18.41	17.61
410101	Drawer Bull 3 3/4" (for 2/4" Drawer)	HA23	7	Non-Buffed Non-Brushed	6.34	6.09	5.96	5.82	5.58
410101	Drawer Pull, 3-3/4" (for 3/4" Drawer) (110104 - 12 ft.)	ПАСЭ		Buffed or Brushed	7.44	7.14	6.99	6.84	6.55
410103	Drawer Pull, 3-3/4" (for 13/16"	HA23	7	Non-Buffed Non-Brushed	5.51	5.29	5.18	5.07	4.85
710103	Drawer) (110105 - 12 ft.)	LIALS		Buffed or Brushed	6.61	6.35	6.21	6.08	5.82

		Cat.				Discount	Quantity	/ Pricing	
Part Number	Description	Page Ref.	View	Finish	1-5	6-10	11-24	25-99	100+
410114	3-3/4" Drawer Pull	HA23	N	Non-Buffed Non-Brushed	6.06	5.82	5.70	5.58	5.33
410114	(110108 - 12 ft.)	ПАСЭ		Buffed or Brushed	7.17	6.88	6.74	6.60	6.31
410123	3-3/4" Drawer Pull with Label Holder	HA23		Non-Buffed Non-Brushed	6.34	6.09	5.96	5.83	5.58
	(110111 - 12 ft.)		λ.	Buffed or Brushed	7.44	7.14	6.99	6.84	6.55
410311	2" Hinge Plate	S15		Non-Buffed Non-Brushed	5.51	5.29	5.18	5.07	4.85
110311	2 milger tate	313		Buffed or Brushed	8.97	8.61	8.43	8.25	7.89
410312	Hinge Plate with Holes, 12 ft.		ν .	Non-Buffed Non-Brushed	67.63	64.92	63.57	62.22	59.51
110312	Thinge Face Well Hotes, 12 fc.			Buffed or Brushed	71.84	68.97	67.53	66.09	63.22
410366	1/8" Endcap for 110483 (2"x 1-3/4" Header)	G5		Buffed or Brushed	8.02	7.70	7.54	7.38	7.06
410367	1/8" Endcap for 110482 (2"x4" Sill)	G5		Buffed or Brushed	9.34	8.97	8.78	8.59	8.22
410381	Security Door Retainer (use with 110140, 110350 or 110412 shoe)	RD15		Non-Buffed Non-Brushed	1.31	1.26	1.23	1.21	1.15
410412	1/8" Encap for 110360, 111012 or 111013 (1"x2" Header)	G5		Buffed or Brushed	11.46	11.00	10.77	10.54	10.08
410413	1/8" Endcap for 110361 (1"x1" Sill)	G5		Buffed or Brushed	11.45	10.99	10.76	10.53	10.08
410443	1" Trim Base with Holes, 12 ft.	AT16	<u>A</u>	Non-Buffed Non-Brushed	17.87	17.16	16.80	16.44	15.73
410444	Security Door Retailer (use with 110012 Shoe)	RD15		Non-Buffed Non-Brushed	1.66	1.59	1.56	1.53	1.46
410454	1-7/8" Security Door Retainer	RD15		Non-Buffed Non-Brushed	2.59	2.49	2.43	2.38	2.28
410458	3" Trim Base, 12 ft.	AT16	<u> </u>	Non-Buffed Non-Brushed	39.56	37.98	37.19	36.40	34.81

		Cat.				Discount	: Quantity	/ Pricing	
Part Number	Description	Page Ref.	View	Finish	1-5	6-10	11-24	25-99	100+
410466	1" Recessed Trim Base, 12 ft.	AT16		Non-Buffed Non-Brushed	33.82	32.47	31.79	31.11	29.76
410530	5/8" Trim Base with Holes, 12 ft.	AT16	37	Non-Buffed Non-Brushed	18.17	17.44	17.08	16.72	15.99
410540	2" Trim Base with Holes, 12 ft.	AT16	<u> </u>	Non-Buffed Non-Brushed	28.91	27.75	27.18	26.60	25.44
410542	1/2" Endcap for 110483 (2"x1-3/4" Header)	G7		Buffed or Brushed	17.66	16.95	16.60	16.25	15.54
410543	1/2" Endcap for 110482 (2"x4" Sill)	G7		Buffed or Brushed	22.63	21.72	21.27	20.82	19.91
410544	1/2" Endcap for 110481 (2"x6" Sill)	G7		Buffed or Brushed	24.90	23.90	23.41	22.91	21.91
410545	1/8" Endcap for 110481 (2"x6" Sill)	G7		Buffed or Brushed	15.90	15.26	14.95	14.63	13.99
410644	3" Recessed Trim Base with Holes, 12 ft.	AT16	£	Non-Buffed Non-Brushed	38.80	37.25	36.47	35.70	34.14
410896	1/8" Endcap for 110434 (2-1/2"x1- 3/4" Sill)	G7		Buffed or Brushed	10.81	10.38	10.16	9.95	9.51
411185	5/8" Recessed Trim Base, 12 ft.	AT16		Non-Buffed Non-Brushed	25.66	24.63	24.12	23.61	22.58
411331	3/4" Trim Base with Holes for Endcap, 12 ft.	AT17		Non-Buffed Non-Brushed	13.12	12.60	12.33	12.07	11.55
412002	4.50" Trim Base, 145.50"	AT17	<u></u>	Non-Buffed Non-Brushed	63.79	61.24	59.96	58.69	56.14
412007	5/8" Trim Base with Mounting Holes, 145.50"	AT17	~~	Non-Buffed Non-Brushed	16.12	15.48	15.15	14.83	14.19
412272	3" Trim Base with Mount Holes, 12 ft.	AT17		Non-Buffed Non-Brushed	40.35	38.74	37.93	37.12	35.51
412434	1/8" Endcap for 111007 (2"x8" Sill)	G5		Buffed or Brushed	22.05	21.17	20.73	20.29	19.40
412435	1/8" Endcap for 111011 (2-1/2"x 8" Sill)	G5		Buffed or Brushed	22.05	21.17	20.73	20.29	19.40

		Cat.				Discount	Quantity	y Pricing	
Part Number	Description	Page Ref.	View	Finish	1-5	6-10	11-24	25-99	100+
412436	1/8" Endcap for 111014 (2-1/2"x 6" Sill)	G5		Buffed or Brushed	19.29	18.52	18.13	17.75	16.98
412437	1/8" Endcap for 111015 (2-1/2"x 4" Sill)	G5		Buffed or Brushed	15.71	15.08	14.77	14.45	13.82
412443	Endcap for 111010 Top Channel			Buffed or Brushed	13.23	12.70	12.44	12.17	11.64
412444	Endcap for 111072 Top Channel			Buffed or Brushed	13.23	12.70	12.44	12.17	11.64
412456	Endcap for 111089 Top Channel			Buffed or Brushed	12.13	11.64	11.40	11.16	10.67
412457	Endcap for 111091 Top Channel			Buffed or Brushed	12.13	11.64	11.40	11.16	10.67
419007	Top Guide	RD15		Non-Buffed Non-Brushed	0.16	0.15	0.15	0.15	0.14
419020	1" Piano Hinge with Holes, 8 ft.	HA34		Non-Buffed Non-Brushed	27.93	26.81	26.25	25.70	24.58
419030	Vinyl Door Guide	RD15		Non-Buffed Non-Brushed	0.38	0.36	0.36	0.35	0.33
419070	Plastic Snap Base Clip (green) for TrimMaker Extrusion with 2" Openings	AT18		Green Plastic	1.06	1.02	1.00	0.98	0.93
419071	Plastic Snap Base Clip (yellow) for TrimMaker Extrusion with 3" Openings	AT18		Yellow Plastic	1.06	1.02	1.00	0.98	0.93
419072	Plastic Snap Base Clip (orange) for TrimMaker Extrusion with 4.5" Openings	AT18	1	Orange Plastic	1.22	1.17	1.15	1.12	1.07
419073	Plastic Snap Base Clip (black) for TrimMaker Extrusion with 1" Openings	AT18		Black Plastic	1.22	1.17	1.15	1.12	1.07
419074	Plastic Snap Base Clip (grey) for TrimMaker Extrusion with 5/8" Openings	AT18		Grey Plastic	1.33	1.28	1.25	1.22	1.17
419076	Plastic Snap Base Clip (red) for TrimMaker Extrusion with 5/8" Openings	AT18		Red Plastic	1.33	1.28	1.25	1.22	1.17

		Cat.				Discount	: Quantity	/ Pricing	
Part Number	Description	Page Ref.	View	Finish	1-5	6-10	11-24	25-99	100+
419077	Plastic Snap Base Clip (blue) for TrimMaker Extrusion with 1" Openings	AT18		Blue Plastic	1.06	1.02	1.00	0.98	0.93
120242	5/16" J-Molding with Holes, 12 ft.	E114E	> []	Non-Buffed Non-Brushed	13.33	12.80	12.53	12.26	11.73
420068	(without Holes - 120041)	FM15		Buffed or Brushed	20.01	19.21	18.81	18.41	17.61
420107	5/8" J-Molding with Holes,	FM15	√ → □	Non-Buffed Non-Brushed	16.29	15.64	15.31	14.99	14.34
420107	12 ft. (without Holes - 120055)	FMIS		Buffed or Brushed	22.16	21.27	20.83	20.39	19.50
420108	Mirror Divider Trim with Holes, 12 ft.	FM15		Non-Buffed Non-Brushed	17.87	17.16	16.80	16.44	15.73
120100	(without holes 120057)	IMIS		Buffed or Brushed	22.72	21.81	21.36	20.90	19.99
420109	Mirror Divider Trim with Holes, 12 ft.	FM15		Non-Buffed Non-Brushed	27.26	26.17	25.62	25.08	23.99
420109	(without holes 120061)	FMIS	^	Buffed or Brushed	30.75	29.52	28.91	28.29	27.06
420110	Slotted Corner Column, 150" (with-	FM16	V	Non-Buffed Non-Brushed	54.48	52.30	51.21	50.12	47.94
420110	out slots 120063)	TMIO		Buffed or Brushed	59.78	57.39	56.19	55.00	52.61
429004	1/4" Glazing Wedge	FM14	J	Black	0.71	0.68	0.67	0.65	0.62
429007	Glazing Clip	FM14		Grey	0.87	0.84	0.82	0.80	0.77
450010	Aluminum Showcase Slotted Standard	HA24 SC16 SH5		Price per Inch / Cutting charge also applies	0.60	0.60	0.60	0.60	0.59
450013	Aluminum Slotted Wall Standard	HA24 SH7		Price per Inch / Cutting charge also applies	0.80	0.80	0.80	0.80	0.78
450020	Aluminum Showcase Heavy Duty Slotted Standard	HA25 SC19 SH6	7	Price per Inch / Cutting charge also applies	0.72	0.72	0.72	0.72	0.71
450021	Aluminum Rear Support for 450020	HA25 SC16 SH6		Price per Inch / Cutting charge also applies	0.33	0.33	0.33	0.33	0.32
450022	Aluminum Rear Support for 450010	SH7 HA24 SC10		Price per Inch / Cutting charge also applies	0.40	0.40	0.40	0.40	0.39
450023	Aluminum Heavy Duty Slotted Standard, 12 ft.				57.98	55.66	54.50	53.34	51.02

		Cat.				Discount	Quantity	Pricing	
Part Number	Description	Page Ref.	View	Finish	1-5	6-10	11-24	25-99	100+
470040	Developed 76			Non-Buffed Non-Brushed	25.94	24.90	24.38	23.86	22.83
470010	Door Jamb, 7 ft.	F2	7	Buffed or Brushed	32.44	31.14	30.49	29.84	28.55
470012	Wall Jamb with Holes, 12 ft. (with-	F2		Non-Buffed Non-Brushed	33.21	31.88	31.22	30.55	29.22
470012	out holes170008)	FZ		Buffed or Brushed	46.64	44.77	43.84	42.91	41.04
480753	3/8" Threaded Washer 1" O.D.	SC30		Non-Buffed Non-Brushed	6.71	6.44	6.31	6.17	5.90
480756	Support Puck	SC30		Non-Buffed Non-Brushed	5.59	5.37	5.25	5.14	4.92
480757	3/8" Downtube 9/32" I.D.	SC30		Non-Buffed Non-Brushed	5.96	5.72	5.60	5.48	5.24
480767	Connector, Downtube	SC30		Non-Buffed Non-Brushed	9.40	9.02	8.84	8.65	8.27
480941	7/16" Downtube 9/32" I.D.	SC30	0	Non-Buffed Non-Brushed	14.91	14.31	14.02	13.72	13.12
480943	7/16" Threaded Washer 1-1/4" O.D.	SC30		Non-Buffed Non-Brushed	6.71	6.44	6.31	6.17	5.90
480989	Endcap, 1.00 Dia Reflector 180133	SC25		Buffed or Brushed	17.91	17.19	16.84	16.48	15.76
480993	Connector, Downtube, 1.00 Dia. Reflector	SC25		Non-Buffed Non-Brushed	9.92	9.52	9.32	9.13	8.73
481042	Connector, Downtube Internal Rotating for 180133 1.00 Dia. Reflector	SC25		Non-Buffed Non-Brushed	23.30	22.37	21.90	21.44	20.50
481056	Endcap, RH Teardrop Reflector 180147	SC23		Buffed or Brushed	11.58	11.12	10.89	10.65	10.19
481057	Endcap, LH Teardrop Reflector 180147	SC23		Buffed or Brushed	11.58	11.12	10.89	10.65	10.19
490257	Double-Sided Cornerpiece			Non-Buffed Non-Brushed	21.20	20.35	19.93	19.50	18.66
510001	Wheel Assembly for 110012 (wheel code W1)	RD15			0.92	0.88	0.86	0.85	0.81

		Cat.				Discount	Quantity	/ Pricing	
Part Number	Description	Page Ref.	View	Finish	1-5	6-10	11-24	25-99	100+
510006	Door Bumper Assembly	RD15			0.78	0.75	0.73	0.72	0.69
510014	1/2" Heavy Duty Door Stop Assembly	RD15			2.86	2.75	2.69	2.63	2.52
510015	3/4" Heavy Duty Door Stop Assembly	RD15			3.12	3.00	2.93	2.87	2.75
510016-02	Standard Door Pull Assembly, Natural	HA23		Natural	6.55	6.29	6.16	6.03	5.76
510016-03	Standard Door Pull Assembly, Black	HA23		Black	8.35	8.02	7.85	7.68	7.35
510041	Heavy Duty Wheel Assembly (wheel code W5)	RD15	0		1.05	1.01	0.99	0.97	0.92
510060	Heavy Duty Door Stop Assembly, 1/2"	RD15			2.86	2.75	2.69	2.63	2.52
510073	Mount Bracket Kit	SC30			6.24	5.99	5.87	5.74	5.49
510089	Mounting Bracket Assembly for 110107/110192	HA21 SC16			9.00	8.64	8.46	8.28	7.92
510101	Single Ballast Box	SC34	to the second se	Aluminized Steel	18.20	17.47	17.11	16.74	16.02
510102	Double Ballast Box	SC35		Aluminized Steel	30.35	29.14	28.53	27.92	26.71
510126	90° Reflector Mitre Bracket Assembly	HA21			6.20	5.95	5.83	5.70	5.46
510127	135° Reflector Mitre Bracket Assembly	HA21	*		6.20	5.95	5.83	5.70	5.46
510199-01	Chrome Cam Lock used with 110153 hinged door frame extrusion. 7/8" cam length, key retaining. Includes 2 keys. (Kenstan CLD03-type)	HA22 S15		Chrome	16.80	16.13	15.79	15.46	14.78
510199-02	Chrome Cam Lock used with 110153 hinged door frame extrusion. 7/8" cam length, key retaining. Includes 6 keys. (Kenstan CLD03-type)	HA22 S15	<b>M</b>	Chrome	20.88	20.04	19.63	19.21	18.37

		Cat.				Discount	Quantity	/ Pricing	
Part Number	Description	Page Ref.	View	Finish	1-5	6-10	11-24	25-99	100+
510235	Hex Shelf Support Assembly	SC10	The state of the s		3.22	3.09	3.03	2.96	2.83
510237	Corner Bracket Assembly for Transparency Frame	S15 HA21			9.10	8.74	8.55	8.37	8.01
510238	Corner Bracket Assembly for Hinged Door	S15 HA21			9.10	8.74	8.55	8.37	8.01
510241	Endcap Assembly for 110140	RD15		Non-Buffed Non-Brushed	6.71	6.44	6.31	6.17	5.90
510245	Magnetic Latch and Strike Assembly	HA22	0		4.00	3.84	3.76	3.68	3.52
510246	Corner Bracket / Back Place Assembly for Transparence Face Frame Assembly	HA21			2.60	2.50	2.44	2.39	2.29
510249	Chrome Offset Cam Lock used with #710000 Series Showcase top or bottom hinged door. 7/8" cam w/ 1/4" offset, key retaining. Includes 2 keys. (Kenstan CLD03-type)	HA22	<b>SP</b>	Chrome	16.33	15.68	15.35	15.02	14.37
510269	Chrome L-Cam Lock used with #710000 Series Showcase side hinged door. 5/8" cam w/ 1/2" L-bend, key retaining. Includes 2 keys. (Kenstan CLD03-type)	HA22		Chrome	17.97	17.25	16.89	16.53	15.81
510274	90° WallMaker Bracket Assembly	G4	001.00		37.44	35.94	35.19	34.44	32.95
510331	Endcap Assembly for 110350	RD15	<b>P</b>	Non-Buffed Non-Brushed	4.72	4.53	4.44	4.34	4.15
510349	Mini Latch Assembly	S15 HA22			21.01	20.17	19.75	19.33	18.49
510371	Edcap Assembly for 110412	RD15		Non-Buffed Non-Brushed	8.32	7.99	7.82	7.65	7.32
510378	Downtube Flange	SC30	000		14.87	14.28	13.98	13.68	13.09
510440	135° WallMaker Bracket Assembly	G4	00:00		80.00	76.80	75.20	73.60	70.40

		Cat.				Discount	Quantity	/ Pricing	
Part Number	Description	Page Ref.	View	Finish	1-5	6-10	11-24	25-99	100+
510458	WallMaker "T" Bracket Assembly Kit	G4			8.34	8.01	7.84	7.67	7.34
510459	WallMaker "L" Bracket Assembly Kit	G4	****		5.17	4.96	4.86	4.76	4.55
510529	WallMaker Smooth H Assembly	G3		Non-Buffed Non-Brushed	206.19	197.94	193.82	189.69	181.45
310329	WallMaker Smooth H-Assembly	03		Buffed or Brushed	241.16	231.51	226.69	221.87	212.22
510571	180° Square Glass Clip for 3/8" & 1/2" glass	G19		Buffed or Brushed	27.34	26.25	25.70	25.15	24.06
510572	180° Round Glass Clip for 3/8" & 1/2" glass	G17		Buffed or Brushed	26.42	25.36	24.83	24.31	23.25
510582	Round, Wall Mount Glass Clip for 3/8" & 1/2" glass	G18		Buffed or Brushed	25.68	24.65	24.14	23.63	22.60
510583	Square, Wall Mount Glass Clip for 3/8" & 1/2" glass	G19		Buffed or Brushed	20.32	19.51	19.10	18.69	17.88
510584	90° Round Glass Clip for 3/8" & 1/2" glass	G18		Buffed or Brushed	40.32	38.71	37.90	37.09	35.48
510585	90° Square Glass Clip for 3/8" & 1/2" glass	G19		Buffed or Brushed	32.36	31.07	30.42	29.77	28.48
510586	135° Round Glass Clip for 3/8" & 1/2" glass	G18		Buffed or Brushed	42.74	41.03	40.18	39.32	37.61
510587	135° Square Glass Clip for 3/8" & 1/2" glass	G19		Buffed or Brushed	26.36	25.31	24.78	24.25	23.20
510598	Ballast Box Accessory Kit (Screws, 12 and 18 Gauge Terminal Connector, Rocker Switch, Ballast Box Bracket and Knock-out Connector)	SC32			5.77	5.54	5.42	5.31	5.08
510599	Single Ballast Box Kit (Screws, Palnuts and Single Ballast Box Cover and Tray)	SC32		Black	29.68	28.49	27.90	27.31	26.12
510600	Single Ballast Box Kit with Accessories	SC33			27.79	26.68	26.12	25.57	24.46

		Cat.				Discount	Quantity	/ Pricing	
Part Number	Description	Page Ref.	View	Finish	1-5	6-10	11-24	25-99	100+
510621	Flex Connector 3/8" I.D. Conduit	SC30			4.06	3.90	3.82	3.74	3.57
510622	Rigid Connector 1/2" Downtube	SC30			4.39	4.21	4.13	4.04	3.86
510625	Double Ballast Box Kit (Screws, Palnuts and Double Ballast Box Cover and Tray)	SC33			51.64	49.57	48.54	47.51	45.44
510626	Double Ballast Box with Accessories	SC33			60.65	58.22	57.01	55.80	53.37
				Non-Buffed Non-Brushed	227.92	218.80	214.24	209.69	200.57
510760	WallMaker Wireway Assembly	G3		Buffed or Brushed	259.57	249.19	244.00	238.80	228.42
				Non-Buffed Non-Brushed	254.44	244.26	239.17	234.08	223.91
510761	WallMaker 90° Corner Assembly	G3		Buffed or Brushed	286.03	274.59	268.87	263.15	251.71
				Non-Buffed Non-Brushed	242.14	232.45	227.61	222.77	213.08
510763	WallMaker H-Assembly	G3		Buffed or Brushed	267.69	256.98	251.63	246.27	235.57
510808	Chrome Plunger Lock used with 110140, 110350 & 110412 rolling door shoe extrusions. 3/8" length plunger, key retaining. Includes 2 keys. (Kenstan PLD40-type)	RD15 HA22 SC5		Chrome	24.77	23.78	23.28	22.79	21.80
510955	180° Rectangular Glass Clip for 3/8" & 1/2" glass	G20	Ŗ	Buffed or Brushed	27.62	26.52	25.96	25.41	24.31
511008	90° Rectangular Glass Clip for 3/8" & 1/2" glass	G20		Buffed or Brushed	30.84	29.61	28.99	28.37	27.14
511040	Chrome Plunger Lock used with 110012 & 110067 rolling door shoe extrusions. Through-the-track plung- er, key retaining. Includes 2 keys. (Kenstan PLD49-type)	HA22 SC9 RD15		Steel Chrome Plated	27.29	26.20	25.65	25.11	24.02
511070	Kit Strut Fixing Mounting Base			Non-Buffed Non-Brushed	13.85	13.30	13.02	12.74	12.19

		Cat.				Discount	Quantity	/ Pricing	
Part Number	Description	Page Ref.	View	Finish	1-5	6-10	11-24	25-99	100+
511079	Kit, Bracket 1.0 Dia., Vertical Glass Clamp		<b>e</b>	Non-Buffed Non-Brushed	25.95	24.91	24.39	23.87	22.84
511085	Kit, End Piece w/Insert			Non-Buffed Non-Brushed	11.50	11.04	10.81	10.58	10.12
511069	Kit, Support Fixing 90 Degree Mounting Flange				26.00	24.96	24.44	23.92	22.88
511178	Top Shoe Guide Assembly	RD15 SC15	STYLMARK		4.16	3.99	3.91	3.83	3.66
511179	90° Round Glass Clip for 5/8" & 3/4" glass	G18		Buffed or Brushed	39.88	38.28	37.49	36.69	35.09
511180	135° Round Glass Clip for 5/8" & 3/4" glass	G18		Buffed or Brushed	42.85	41.14	40.28	39.42	37.71
511181	180° Round Glass Clip for 5/8" & 3/4" glass	G17	••	Buffed or Brushed	26.24	25.19	24.67	24.14	23.09
511182	Round, Wall Mount Glass Clip for 5/8" & 3/4" glass	G18		Buffed or Brushed	24.09	23.13	22.64	22.16	21.20
511183	135° Rectangular Glass Clip for 5/8" & 3/4" glass	G21		Buffed or Brushed	27.09	26.01	25.46	24.92	23.84
511184	180° Rectangular Glass Clip for 5/8" & 3/4" glass	G20	•\$1	Buffed or Brushed	30.04	28.84	28.24	27.64	26.44
511185	90° Rectangular Glass Clip for 5/8" & 3/4" glass	G20		Buffed or Brushed	29.70	28.51	27.92	27.32	26.14
511186	90° Square Glass Clip for 5/8" & 3/4" glass	G19		Buffed or Brushed	29.75	28.56	27.97	27.37	26.18
511187	135° Square Glass Clip for 5/8" & 3/4" glass	G19		Buffed or Brushed	26.40	25.34	24.82	24.29	23.23
511188	180° Square Glass Clip for 5/8" & 3/4" glass	G19		Buffed or Brushed	25.91	24.87	24.36	23.84	22.80
511189	Square, Wall Mount Glass Clip for 5/8" & 3/4" glass	G19		Buffed or Brushed	20.45	19.63	19.22	18.81	18.00

		Cat.				Discount	Quantity	/ Pricing	
Part Number	Description	Page Ref.	View	Finish	1-5	6-10	11-24	25-99	100+
511213	Kit, AXIA,50 pieces of Intermediate connector, 4" each	AT20			78.75	78.75	78.75	78.75	78.75
511215	Kit, AXIA , 10 pieces each of Starter/ End connectors, 4" each	AT20			39.90	39.90	39.90	39.90	39.90
520005	Mitre Bracket Assembly	HA21 FM14			1.55	1.49	1.46	1.43	1.36
520075	Cleat Mounting Accessory Kit for Admire LED Mirror		Ja.		19.76	18.97	18.57	18.18	17.39
530011	Wheel Assembly	RD17			18.36	17.63	17.26	16.89	16.16
530012	Decor Door Accessory Package				86.98	83.50	81.76	80.02	76.54
530024	T-Bolt Plunger Lock	RD17			35.00	33.60	32.90	32.20	30.80
550006-01	6" Shelf Blade Bracket (aluminum)	SC11 SH5 HA24		Non-Buffed Non-Brushed	14.99	14.39	14.09	13.79	13.19
550006-02	8" Shelf Blade Bracket (aluminum)	SC11 SH5 HA24		Non-Buffed Non-Brushed	15.75	15.12	14.81	14.49	13.86
550006-03	10" Shelf Blade Bracket (aluminum)	SC11 SH5 HA24		Non-Buffed Non-Brushed	16.61	15.95	15.61	15.28	14.62
550006-04	12" Shelf Blade Bracket (aluminum)	SC11 SH5 HA24		Non-Buffed Non-Brushed	17.22	16.53	16.19	15.84	15.15
550006-05	14" Shelf Blade Bracket (aluminum)	SC11 SH5 HA24		Non-Buffed Non-Brushed	17.86	17.15	16.79	16.43	15.72
550006-06	16" Shelf Blade Bracket (aluminum)	SC11 SH5 HA24		Non-Buffed Non-Brushed	18.61	17.87	17.49	17.12	16.38
550006-07	6" Shelf Blade Bracket (without lip - aluminum)	SC11 SH5 HA24		Non-Buffed Non-Brushed	14.99	14.39	14.09	13.79	13.19
550006-08	8" Shelf Blade Bracket (without lip - aluminum)	SC11 SH5 HA24		Non-Buffed Non-Brushed	15.75	15.12	14.81	14.49	13.86

		Cat.				Discount	Quantity	/ Pricing	
Part Number	Description	Page Ref.	View	Finish	1-5	6-10	11-24	25-99	100+
550006-09	10" Shelf Blade Bracket (without lip - aluminum)	SC11 SH5 HA24		Non-Buffed Non-Brushed	16.61	15.95	15.61	15.28	14.62
550006-10	12" Shelf Blade Bracket (without lip - aluminum)	SC11 SH5 HA24		Non-Buffed Non-Brushed	17.22	16.53	16.19	15.84	15.15
550006-11	14" Shelf Blade Bracket. (without lip - aluminum)	SC11 SH5 HA24		Non-Buffed Non-Brushed	17.86	17.15	16.79	16.43	15.72
550006-12	16" Shelf Blade Bracket (without lip - aluminum)	SC11 SH5 HA24		Non-Buffed Non-Brushed	18.61	17.87	17.49	17.12	16.38
550007	Foot and Cap Assembly	SH6 SC16 HA24		Light Gray	1.25	1.20	1.18	1.15	1.10
550008	Chrome Bottom Cap Assembly for Steel Standard	HA26 SC16 SH7		Chrome	1.75	1.68	1.65	1.61	1.54
550009	Chrome Top Cap Assembly for Steel Standard	HA26 SC16 SH7		Chrome	2.25	2.16	2.12	2.07	1.98
550010-01	6" Tubular Shelf Bracket (aluminum)	SC11 HA25 SH6	955	Buffed or Brushed	19.00	18.24	17.86	17.48	16.72
550010-02	8" Tubular Shelf Bracket (aluminum)	SC11 HA25 SH6	4	Buffed or Brushed	19.00	18.24	17.86	17.48	16.72
550010-03	10" Tubular Shelf Bracket (aluminum)	SC11 HA25 SH6	4	Buffed or Brushed	19.50	18.72	18.33	17.94	17.16
550010-04	12" Tubular Shelf Bracket (aluminum)	SC11 HA25 SH6	4/	Buffed or Brushed	20.00	19.20	18.80	18.40	17.60
550010-05	14" Tubular Shelf Bracket (aluminum)	SC11 HA25 SH6	4	Buffed or Brushed	20.50	19.68	19.27	18.86	18.04
550010-06	16" Tubular Shelf Bracket (aluminum)	SC11 HA25 SH6	44/	Buffed or Brushed	21.00	20.16	19.74	19.32	18.48
550011	Shelf End Clip for 550010	SC16 HA25 SH6		Zinc	4.15	3.98	3.90	3.82	3.65
550012	Shelf Center Clip for 550010	SC16 HA25 SH6		Zinc	1.48	1.42	1.39	1.36	1.30

		Cat.				Discount	Quantity	/ Pricing	
Part Number	Description	Page Ref.	View	Finish	1-5	6-10	11-24	25-99	100+
550013	Glass End Clip for 550006	SC16 HA26 SH5		Zinc	2.60	2.50	2.44	2.39	2.29
550014	Glass Center Clip for 550006	SC16 HA26 SH5		Zinc	2.60	2.50	2.44	2.39	2.29
570003	Leveler Assembly	FM4 HA21			2.19	2.10	2.06	2.01	1.93
570004	Angle Bracket	FM4 HA21	0000	Non-Buffed Non-Brushed	5.10	4.90	4.79	4.69	4.49
570005	Panel Clip (includes hardware and 4 clips)	FM4			5.98	5.74	5.62	5.50	5.26
570013	Pivot Hinge Assembly	FM4 HA21			12.74	12.23	11.98	11.72	11.21
570546	Drill Block Tool Accessory	FM4	60.300		41.40	39.74	38.92	38.09	36.43
580746-01	Wiring Harness Assy, 2 Connector Cable with Female Receptacles 156"	SC34			5.46	5.24	5.13	5.02	4.80
580747-01	Wiring Harness Assy, 2-22A WG Wire w/2 Female Receptacles 156"	SC34			7.01	6.73	6.59	6.45	6.17
580817-01	Wiring Harness Cable 3 18A WG 156"	SC34			15.24	14.63	14.33	14.02	13.41
580818-01	Wiring Harness,3 18A WG 156"	SC34			15.28	14.67	14.36	14.06	13.45
580824-01	Wiring Harness,2 18AWG Power Track LVS				18.64	17.89	17.52	17.15	16.40
590866	Wall Mounting Kit, includes wall anchors and screws				0.42	0.40	0.39	0.39	0.37

# Stock Length Rolling Door Kits


			Inclu	ıdes:				lon-Buffed Brushed F		Buff	shed	
Part Number	Description	Wheels	Retainers	Jambs	Verticals	Cat. Page Ref.	Qty 1	Qty 6	Qty 11	Qty 1	Qty 6	Qty 11
610005-02	Standard Rolling Door Assembly with Removable Track, 12 ft.	8	No	No	n/a	RD5	81.41	77.02	76.68	97.41	92.19	91.72
610007-02	Economy Rolling Door Assembly, 12 Ft.	8	No	No	n/a	RD5	58.44	56.09	55.09	69.91	67.10	65.87
610060-02	Wood Rolling Door Assembly, 12 ft.	8	No	n/a	n/a	RD6	42.98	41.24	40.53	48.10	46.16	45.34
610099-02	Standard Rolling Door Assembly, 12 ft.	8	No	n/a	n/a	RD5	66.16	63.50	62.35	83.23	79.89	78.39
610143-02	Security Rolling Door Assembly, 12 ft 110008 Header, 110012 Shoe	8	8	Yes	Yes	RD7	167.60	161.15	158.40	208.77	200.68	197.10
610144-02	Security Rolling Door Assembly, 12 ft 110071 Header, 110012 Shoe	8	8	Yes	Yes	RD7	200.62	192.86	189.46	243.54	234.07	229.80
610145-02	Security Rolling Door Assembly, 12 ft 110102 Header, 110012 Shoe	8	8	Yes	Yes	RD7	207.96	199.91	196.36	248.55	238.88	234.51
610146-02	Security Wood Rolling Door Assembly, 12 ft 110162 Top Channel, 110208 Security Track	8	8	n/a	n/a	RD6	85.58	82.11	80.95	100.22	96.16	94.71
610165-02	Triple Track Rolling Door Assembly, 12 ft.	6	n/a	n/a	n/a	RD8	135.45	128.04	126.85	160.95	152.13	150.82
610183-02	Security Rolling Door Assembly, 12 ft 110102 Header, 110412 Shoe	8	8	Yes	n/a	RD9	223.75	216.54	213.38	258.83	250.22	246.35
610184-02	Security Rolling Door Assembly, 12 ft 110071 Header, 110412 Shoe	8	8	Yes	n/a	RD9	214.73	207.82	204.80	252.14	243.73	239.96
610185-02	Security Rolling Door Assembly, 12 ft 110008 Header, 110412 Shoe	8	8	Yes	n/a	RD9	181.71	176.11	173.74	217.37	210.34	207.26
610187-02	Heavy Duty Security Rolling Door Assembly, 12 ft 110008 Header, 110140 Shoe	8	8	Yes	Yes	RD10	203.70	196.90	193.93	243.91	235.50	231.73
610188-02	Heavy Duty Security Rolling Door Assembly, 12 ft 110071 Header, 110140 Shoe	8	8	Yes	Yes	RD10	236.72	228.61	224.99	278.68	268.89	264.43
610189-02	Heavy Duty Security Rolling Door Assembly, 12 ft 110102 Header, 110140 Shoe	8	8	Yes	Yes	RD10	244.06	235.66	231.89	283.69	273.70	269.14
610190-02	Security Rolling Door Assembly, 12 ft 110008 Header, 110350 Shoe	8	8	Yes	Yes	RD11	233.92	226.55	223.30	277.87	268.74	264.61
610191-02	Security Rolling Door Assembly, 12 ft 110071 Header, 110350 Shoe	8	8	Yes	Yes	RD11	225.31	218.29	215.22	261.29	252.83	249.04
610192-02	Security Rolling Door Assembly, 12 ft 110102 Header, 110350 Shoe	8	8	Yes	Yes	RD11	274.28	265.30	261.25	317.65	306.94	302.02

Note: Lock and vinyl are sold separately when 12' assemblies are ordered.

The ADMIRE LED Mirror from Stylmark combines budget-friendly design with flattering soft white LED lighting to a full length mirror perfect for fitting rooms.

#### Admire LED Mirror

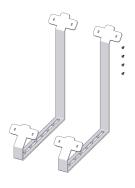
The simple styling will fit almost any decor. With the compact depth of the ADMIRE LED Mirror, fitting into your smaller rooms won't be a concern. Complement the fitting room experience and ease the buying decision with Stylmark's ADMIRE LED Mirror.



Admire LED Mirror Model 620105-01-OBWHT40111



Part # 520079- OBWHT40111 60° Wing Bracket



Part # 520078-OBWHT40111 45° Wing Bracket

#### Admire LED Mirror

	Dosariation			Discou	ınt Quantity	Pricing	
Model	Description Note: White powder coat finish # OBWHT40111	Mirror Size (glass dimension)	1 Unit	2 - 9 Units	10 - 24 Units	25 - 49 Units	50+ Units
620105-01- OBWHT40111	Admire LED Mirror - White (Hardwired)	28" x 60"	735.00	665.00	625.00	600.00	585.00
620105-02- OBWHT40111	Admire LED Mirror - White (Hardwired, On/Off Switch)	28" x 60"	745.00	675.00	635.00	610.00	595.00
620105-03- OBWHT40111	Admire LED Mirror - White (Plug-in Cord)	28" x 60"	745.00	675.00	635.00	610.00	595.00
620105-04- OBWHT40111	Admire LED Mirror - White (Plug-in Cord, On/Off Switch)	28" x 60"	755.00	685.00	645.00	620.00	605.00
620105-05- OBWHT40111	Admire LED Mirror - White (Low Light, On/Off Switch)	28" x 60"	745.00	675.00	635.00	610.00	595.00
620105-06- OBWHT40111	Admire LED Mirror - White (Low Light, Plug-in Cord, On/Off Switch)	28" x 60"	755.00	685.00	645.00	620.00	605.00
620105-07- OBWHT40111	Admire LED Mirror - White (Plug-in Cord, On/Off Switch)	28" x 72"	880.00	810.00	785.00	685.00	660.00
620106-01 OBWHT40111	Admire MIrror Wing	14" x 60"	245.00	215.00	205.00	195.00	187.50
620106-02 OBWHT40111	Admire MIrror Wing	14" x 72"	255.00	225.00	215.00	205.00	197.50
520078- OBWHT40111	45° Wing Bracket Kit (one kit required per wing, contains two brackets)	N/A	45.25	45.25	43.75	43.20	42.50
520079- OBWHT40111	60° Wing Bracket Kit (one kit required per wing, contains two brackets)	N/A	45.25	45.25	43.75	43.20	42.50
520075	Cleat Mounting Accessory Kit	N/A	19.76	18.97	18.57	18.18	17.39
227025	Glass Installation Suction Cup, 4-1/2" dia, 80 lb capacity	N/A	8.00	8.00	8.00	8.00	8.00

The above pricing is for Stylmark's Admire LED Mirror with standard options. These models include white powder coat finish, hardwired and no power switch. Configurable options include plug-in cord and external power switch also listed above.

Admire LED Mirror Product Information						
Data Sheet	971827					
Installation Instructions	971826					

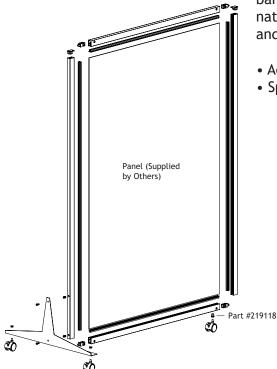
#### Free-Standing Barrier Metal Framing Kit

Free-standing barriers from Stylmark are perfect for hair salons, offices or any environment requiring separation. These free-standing barriers are easy to assemble and lightweight for maneuverability from one location to another.

# Free-Standing Barriers

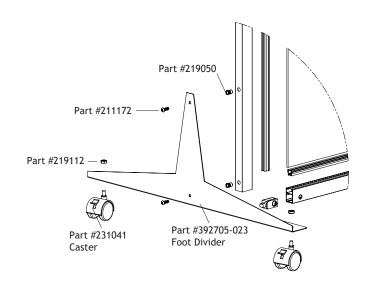
These free-standing barriers can come with feet or lockable casters to prevent unwanted movement. Fabricated from anodized aluminum, these free-standing barriers are available in black,

natural, or brass finishes.



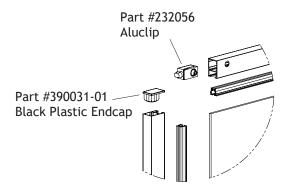
For immediate needs, Stylmark offers the free-standing barriers in 48" x 72" kits. These kits are available in black, natural, or brass finishes. These kits ship knocked-down and are easy to assemble.

- Accepts 3/16", 1/4" or 1/2" panels (supplied by others)
- Specify panel thickness when ordering



48"x 72" Free-Standing Barrier Metal Framing Kit

48" x 72" Free-Standing Barrier Metal Framing Kit	Pricing
48" x 72" Fixed Barrier	159.00
48" x 72" Barrier with wheels	179.00



### Free-Standing Barrier Stocked Component Pricing

If alternative sizes are needed or if you want to fabricate your own barrier, Stylmark offers stocked length extrusion and hardware to order individually.

			Min	Discount Quantity Pricing				
Part Number	Description	Qty per Barrier	Order Qty	1-5 Units	6-10 Units	11-24 Units	25-99 Units	100+ Units
190019**	Porsa Frame Extrusion, 1.00 x 1.50, 146")	As Required	1	50.16	48.15	47.15	46.15	44.14
226077	Gasket for .200" panel thickness, 120"	As Required	1	14.00	14.00	14.00	14.00	14.00
391983-17	Gasket for .250" panel thickness, 120"	As Required	1	14.00	14.00	14.00	14.00	14.00
392705-023	Foot, Divider Satin Black	1	10	N/A	36.00	25.00	25.00	25.00
390031-01	Endcap, Black Plastic	2	20	N/A	N/A	0.50	0.49	0.47
390031-03	Endcap, Grey Plastic	2	20	N/A	N/A	0.50	0.49	0.47
232056	Aluclip	4	40	N/A	N/A	N/A	4.51	4.51
231041	Caster, 2-1/4" Dia Lockable (black)	3	30	N/A	N/A	N/A	3.76	3.76
219118	Nutsert (caster) 3/8-16 ZC	1	10	N/A	1.50	1.50	1.50	1.40
219112	Nut Hex (caster) 3/8-16x7/32 BK	2	20	N/A	N/A	0.30	0.30	0.27
219050	Nutsert (foot divider) 1/4-20 ZC	2	20	N/A	N/A	0.40	0.40	0.35
211172	Screw (Foot, Divider) 1/4-20 x 3/4	2	50	N/A	N/A	N/A	0.32	.032

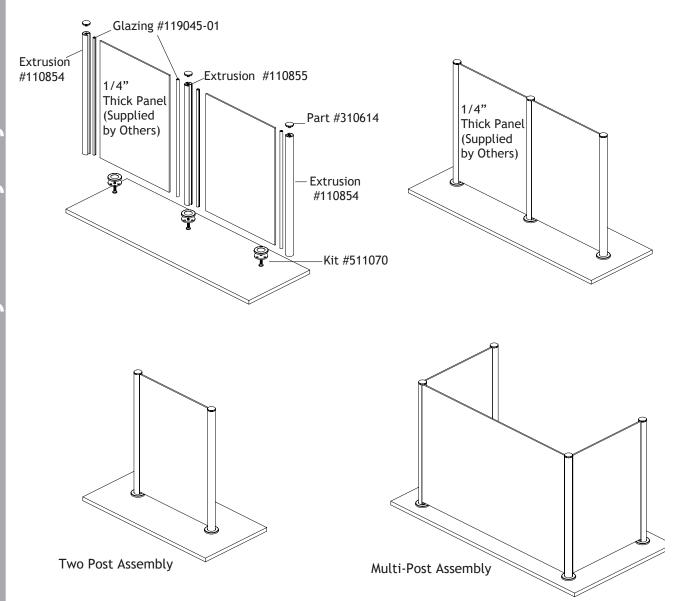
Note: \*\* 190019 stock length extrusion is available in 020 Satin Natural, 021 Satin Brass or 023 Satin Black finishes.

### Cafe Barrier System

The Café Barrier System from Stylmark consists of a variety of components used to create partition systems. The Clamp system uses brackets to secure the 1/4" panel to the post and provides a clean, modern aesthetic. A more traditional look is achieved with the Channel system that uses recessed channels and plastic glazing to secure the panel. Post are sold in stock lengths (12') and in prefabricated 24" and 36" lengths for selected finishes. Optional accessories are available.

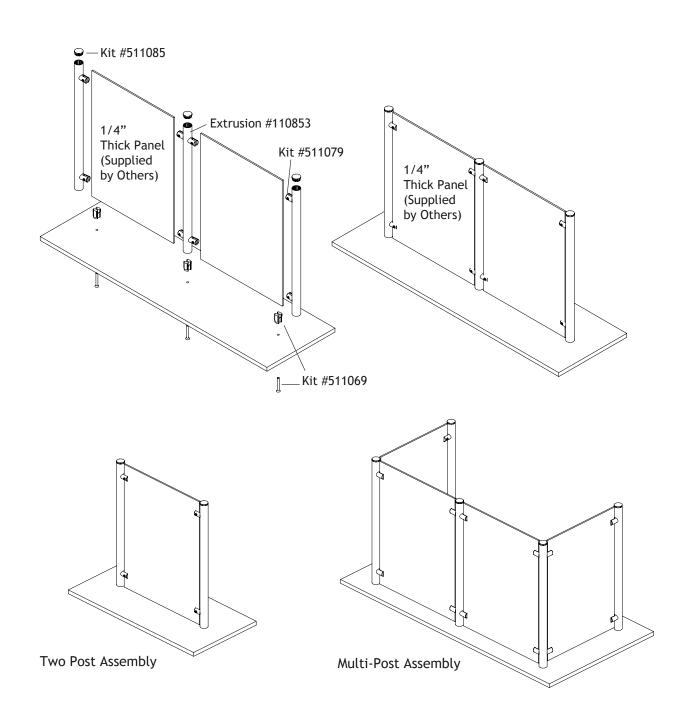
#### Panel Channel System

Prefabricated posts available in 24" or 36" lenghts Standard finishes: Satin Natural (020) or Satin Brass (021)



#### Panel Clamp System

Prefabricated posts available in 24" or 36" lenghts Standard finishes: Satin Natural (020) or Satin Brass (021)



# Cafe Barrier System Stocked Component Pricing

If alternative sizes are needed or if you want to fabricate your own barrier, Stylmark offers stocked length extrusion and hardware to order.

		Discount Quantity Pricing				
Part Number	Description	1-5 Units	6-10 Units	11-24 Units	25-99 Units	100+ Units
491007-01-020	Smooth Post, 24" Length, 020 Finish (Extrusion 110853)	10.60	10.18	9.96	9.75	9.33
491007-01-021	Smooth Post, 24" Length, 021 Finish (Extrusion 110853)	10.60	10.18	9.96	9.75	9.33
491007-02-020	Smooth Post, 36" Length, 020 Finish (Extrusion 110853)	13.78	13.23	12.95	12.68	12.13
491007-02-021	Smooth Post, 36" Length, 021 Finish (Extrusion 110853)	13.78	13.23	12.95	12.68	12.13
491008-01-020	Single Channel Post, 24" Length, 020 Finish (Extrusion 110854)	15.64	15.01	14.70	14.39	13.76
491008-01-021	Single Channel Post, 24" Length, 021 Finish (Extrusion 110854)	15.64	15.01	14.70	14.39	13.76
491008-02-020	Single Channel Post, 36" Length, 020 Finish (Extrusion 110854)	18.82	18.07	17.69	17.31	16.56
491008-02-021	Single Channel Post, 36" Length, 021 Finish (Extrusion 110854)	18.82	18.07	17.69	17.31	16.56
491009-01-020	Double Channel Post, 24" Length, 020 Finish (Extrusion 110855)	16.27	15.62	15.29	14.97	14.32
491009-01-021	Double Channel Post, 24" Length, 021 Finish (Extrusion 110855)	16.27	15.62	15.29	14.97	14.32
491009-02-020	Double Channel Post, 36" Length, 020 Finish (Extrusion 110855)	19.77	18.98	18.58	18.19	17.40
491009-02-021	Double Channel Post, 36" Length, 021 Finish (Extrusion 110855)	19.77	18.98	18.58	18.19	17.40
119045	Glazing, 96" Length (use with channel post)	47.55	47.55	47.55	47.55	47.55
392706-01	Glazing, 24" Length (use with channel post)	12.80	12.29	12.03	11.78	11.26
392706-02	Glazing, 36" Length (use with channel post)	19.20	18.43	18.05	17.66	16.90
310614-020	Endcap, Round Threaded, 020 Finish	7.20	6.91	6.77	6.62	6.34
310614-021	Endcap, Round Threaded, 021 Finish	7.20	6.91	6.77	6.62	6.34
511085-020	Kit, End Cap w/Insert 020 Finish	11.50	11.04	10.81	10.58	10.12
511085-021	Kit, End Cap w/Insert 021 Finish	11.50	11.04	10.81	10.58	10.12
511079-020	Kit, 1.0 Dia Vertical Panel Clamp, 020 Finish	25.95	24.91	24.39	23.87	22.84
511079-021	Kit, 1.0 Dia Vertical Panel Clamp, 021 Finish	25.95	24.91	24.39	23.87	22.84
511069	Kit, Supporting Fixing 90 Deg Mtng Flange	26.00	24.96	24.44	23.92	22.88
511070-020	Kit, Mounting Base, 020 Finish	13.85	13.30	13.02	12.74	12.19
511070-021	Kit, Mounting Base, 021 Finish	13.85	13.30	13.02	12.74	12.19
511216-020	Accessory Kit, Table Top Clamp, 020 Finish	30.08	28.88	28.28	27.67	26.47
511216-021	Accessory Kit, Table Top Clamp, 021 Finish	30.08	28.88	28.28	27.67	26.47
110853	Smooth Post (used with panel clamps)	55.61	53.39	52.27	51.16	48.94
110854	Post, Single Channel	61.68	59.21	57.98	56.75	54.28
110855	Post, Double Channel	67.04	64.36	63.02	61.68	59.00



Stylmark, Inc. 6536 Main Street NE, PO Box 32008 Minneapolis, MN 55432

Phone: 800-328-2495 763-574-7474 Fax: 763-574-1415 stylmark.com info@stylmark.com